

MSUD valve plug B-10mm with cable

PUR 3x0.75 bk UL/CSA+drag ch. 7.5m

MSUD Form B (10 mm) 24 V AC ±20% / DC ±25% LED and suppression PE opposite cable entry (180°)

Further cable lengths on request.

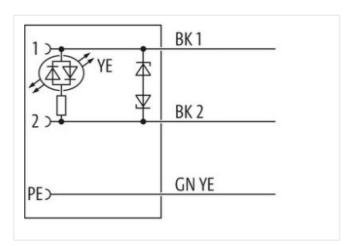
Plastic housings with good resistance against chemicals and oils.

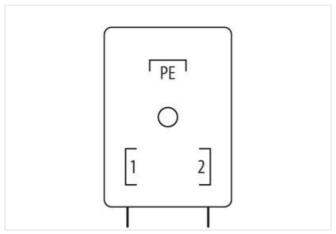
The resistance to aggressive media should be individually tested for your application. Further details on request.

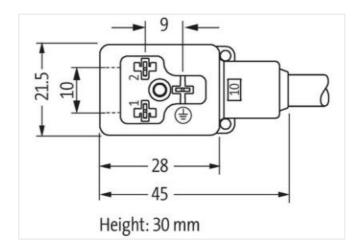
Link to Product

Illustration









Product may differ from Image









Cable length

7,5 m

Side 1

The information in this Product-PDF has been compiled with the utmost care.
Liability for the correctness completeness and topicality of the information is restricted to gross negligence. Version: 2024-06-26



stay connected

Tightening torque	0,4 Nm
Mounting method	inserted, screwed
Family construction form	MSUD B
Thread	M3
Material	PBT
Degree of protection (EN IEC 60529)	IP67
Commercial data	
ECLASS-6.0	27279218
ECLASS-7.0	27279218
ECLASS-8.0	27279218
ECLASS-9.0	27060311
ECLASS-10.1	27060312
ECLASS-11.1	27060312
ECLASS-12.0	27060312
ETIM-5.0	EC001855
customs tariff number	85444290
GTIN	4048879222594
Packaging unit	1
Electrical data	
Drop-out delay time max.	20 ms
Electrical data Supply	
Operating voltage AC	24 V
Operating voltage AC min.	19,2 V
Operating voltage AC max.	28,8 V
Operating voltage DC	24 V
Operating voltage DC min.	18 V
Operating voltage DC max.	30 V
Cut-off peak voltage max.	55 V
Current operating per contact max.	4 A
Installation Connection	
Mounting set	M3
Device protection Electrical	
Additional condition protection degree	inserted, screwed
Pollution Degree	3
Rated surge voltage	0,8 kV
Mechanical data Material data	
Coating of fitting	verzinkt
Color housing	black
Material housing	Plastic
Material screw connection	Steel
Mechanical data Mounting data	
Mounting method	inserted, screwed
Environmental characteristics Climatic	
Operating temperature min.	-25 °C
Operating temperature max.	85 °C
Additional condition temperature range	depending on cable quality
Important installation notes	
Note on strain relief	Protect the connectors by suitable measures from mechanical loads, e.g. by the usage of cable ties.
Note on bending radius	Attention: Observe the permissible bending radii when laying cables, as the IP protection class can be endangered by excessive bending forces.



stay connected

wire arrangement	black 1, black 2, green-yellow
Cable identification	636
Cable Type	3
Printing color of wire insulation	white (isolation black)
Jacket Color	black
Type of Certificate	cURus
Amount stranding	1
	3 wires twisted
Stranding	
wire arrangement	black 1, black 2, green-yellow
Cable weigth	56,1 g/m
Material jacket	PUR
Shore hardness jacket	90 ± 5 Shore A
Freedom from ingredients (jacket)	lead-free, cadmium-free, CFC-free, halogen-free, silicone-free
Outer-diameter (jacket)	5,9 mm
Tolerance outer diameter (sheath)	±5%
Material wire insulation	PP
Amount wires	3
Outer diameter insulation	1,85 mm
Outer diameter tolerance core insulation	± 5 %
Shore hardness wire insulation	70 ± 5 Shore D
Ingredient freeness wire insulation	lead-free, cadmium-free, CFC-free, halogen-free, silicone-free
Printing color of wire insulation	white (isolation black)
Amount strands (wire)	42
Diameter of single wires	0,15 mm
Conductor crosssection (wire)	0,75 mm ²
Material conductor wire	Stranded copper wire, bare
Conductor type (wire)	strand class 6
Nominal voltage AC max.	300 V
Current load capacity (standard)	to DIN VDE 0298-4
Current load capacity min. wire	12 A
Electrical resistance line constant wire	26 Ω/km @ 20 °C
AC withstand voltage (wire - wire)	2,5 kV @ 60 s
AC withstand voltage (wire - wire) Power frequency withstand voltage (wire - jacket)	2,5 kV @ 60 s 2,5 kV @ 60 s
Power frequency withstand voltage (wire - jacket)	
Power frequency withstand voltage (wire - jacket) Min. operating temperature (static)	2,5 kV @ 60 s
Power frequency withstand voltage (wire - jacket)	2,5 kV @ 60 s -40 °C
Power frequency withstand voltage (wire - jacket) Min. operating temperature (static) Max. operating temperature (fixed)	2,5 kV @ 60 s -40 °C 80 °C / 90 °C @ 10000 h Operation -25 °C
Power frequency withstand voltage (wire - jacket) Min. operating temperature (static) Max. operating temperature (fixed) Operating temperature min. (dynamic) Operating temperature max. (dynamic)	2,5 kV @ 60 s -40 °C 80 °C / 90 °C @ 10000 h Operation -25 °C 80 °C / 90 °C @ 10000 h Operation
Power frequency withstand voltage (wire - jacket) Min. operating temperature (static) Max. operating temperature (fixed) Operating temperature min. (dynamic)	2,5 kV @ 60 s -40 °C 80 °C / 90 °C @ 10000 h Operation -25 °C 80 °C / 90 °C @ 10000 h Operation DIN EN ISO 4892-2 A
Power frequency withstand voltage (wire - jacket) Min. operating temperature (static) Max. operating temperature (fixed) Operating temperature min. (dynamic) Operating temperature max. (dynamic) UV resistance Flame resistance	2,5 kV @ 60 s -40 °C 80 °C / 90 °C @ 10000 h Operation -25 °C 80 °C / 90 °C @ 10000 h Operation DIN EN ISO 4892-2 A IEC 60332-2-2 UL 1581 § 1100 FT2 UL 1581 § 1090
Power frequency withstand voltage (wire - jacket) Min. operating temperature (static) Max. operating temperature (fixed) Operating temperature min. (dynamic) Operating temperature max. (dynamic) UV resistance Flame resistance chemical resistance	2,5 kV @ 60 s -40 °C 80 °C / 90 °C @ 10000 h Operation -25 °C 80 °C / 90 °C @ 10000 h Operation DIN EN ISO 4892-2 A IEC 60332-2-2 UL 1581 § 1100 FT2 UL 1581 § 1090 Good, application-related testing
Power frequency withstand voltage (wire - jacket) Min. operating temperature (static) Max. operating temperature (fixed) Operating temperature min. (dynamic) Operating temperature max. (dynamic) UV resistance Flame resistance chemical resistance Gasoline resistance	2,5 kV @ 60 s -40 °C 80 °C / 90 °C @ 10000 h Operation -25 °C 80 °C / 90 °C @ 10000 h Operation DIN EN ISO 4892-2 A IEC 60332-2-2 UL 1581 § 1100 FT2 UL 1581 § 1090 Good, application-related testing Good, application-related testing
Power frequency withstand voltage (wire - jacket) Min. operating temperature (static) Max. operating temperature (fixed) Operating temperature min. (dynamic) Operating temperature max. (dynamic) UV resistance Flame resistance chemical resistance Gasoline resistance Oil resistance	2,5 kV @ 60 s -40 °C 80 °C / 90 °C @ 10000 h Operation -25 °C 80 °C / 90 °C @ 10000 h Operation DIN EN ISO 4892-2 A IEC 60332-2-2 UL 1581 § 1100 FT2 UL 1581 § 1090 Good, application-related testing Good, application-related testing Good, application-related testing DIN EN 60811-404
Power frequency withstand voltage (wire - jacket) Min. operating temperature (static) Max. operating temperature (fixed) Operating temperature min. (dynamic) Operating temperature max. (dynamic) UV resistance Flame resistance chemical resistance Gasoline resistance Oil resistance Bending radius (fixed)	2,5 kV @ 60 s -40 °C 80 °C / 90 °C @ 10000 h Operation -25 °C 80 °C / 90 °C @ 10000 h Operation DIN EN ISO 4892-2 A IEC 60332-2-2 UL 1581 § 1100 FT2 UL 1581 § 1090 Good, application-related testing Good, application-related testing Good, application-related testing DIN EN 60811-404 5 x Outer diameter
Power frequency withstand voltage (wire - jacket) Min. operating temperature (static) Max. operating temperature (fixed) Operating temperature min. (dynamic) Operating temperature max. (dynamic) UV resistance Flame resistance chemical resistance Gasoline resistance Oil resistance Bending radius (fixed) Bending radius (dynamic)	2,5 kV @ 60 s -40 °C 80 °C / 90 °C @ 10000 h Operation -25 °C 80 °C / 90 °C @ 10000 h Operation DIN EN ISO 4892-2 A IEC 60332-2-2 UL 1581 § 1100 FT2 UL 1581 § 1090 Good, application-related testing Good, application-related testing Good, application-related testing DIN EN 60811-404 5 x Outer diameter 10 x Outer diameter
Power frequency withstand voltage (wire - jacket) Min. operating temperature (static) Max. operating temperature (fixed) Operating temperature min. (dynamic) Operating temperature max. (dynamic) UV resistance Flame resistance chemical resistance Gasoline resistance Oil resistance Bending radius (fixed) Bending radius (dynamic) No. of bending cycles (C-track)	2,5 kV @ 60 s -40 °C 80 °C / 90 °C @ 10000 h Operation -25 °C 80 °C / 90 °C @ 10000 h Operation DIN EN ISO 4892-2 A IEC 60332-2-2 UL 1581 § 1100 FT2 UL 1581 § 1090 Good, application-related testing Good, application-related testing Good, application-related testing DIN EN 60811-404 5 x Outer diameter 10 x Outer diameter 10 Mio. @ 25 °C
Power frequency withstand voltage (wire - jacket) Min. operating temperature (static) Max. operating temperature (fixed) Operating temperature min. (dynamic) Operating temperature max. (dynamic) UV resistance Flame resistance chemical resistance Gasoline resistance Oil resistance Bending radius (fixed) Bending radius (dynamic) No. of bending cycles (C-track) Traversing distance (C-track)	2,5 kV @ 60 s -40 °C 80 °C / 90 °C @ 10000 h Operation -25 °C 80 °C / 90 °C @ 10000 h Operation DIN EN ISO 4892-2 A IEC 60332-2-2 UL 1581 § 1100 FT2 UL 1581 § 1090 Good, application-related testing Good, application-related testing Good, application-related testing DIN EN 60811-404 5 x Outer diameter 10 x Outer diameter 10 Mio. @ 25 °C 10 m @ 25 °C horizontal
Power frequency withstand voltage (wire - jacket) Min. operating temperature (static) Max. operating temperature (fixed) Operating temperature min. (dynamic) Operating temperature max. (dynamic) UV resistance Flame resistance chemical resistance Gasoline resistance Oil resistance Bending radius (fixed) Bending radius (dynamic) No. of bending cycles (C-track) Traversing distance (C-track)	2,5 kV @ 60 s -40 °C 80 °C / 90 °C @ 10000 h Operation -25 °C 80 °C / 90 °C @ 10000 h Operation DIN EN ISO 4892-2 A IEC 60332-2-2 UL 1581 § 1100 FT2 UL 1581 § 1090 Good, application-related testing Good, application-related testing Good, application-related testing DIN EN 60811-404 5 x Outer diameter 10 x Outer diameter 10 Mio. @ 25 °C 10 m @ 25 °C horizontal 3 m/s @ 25 °C
Power frequency withstand voltage (wire - jacket) Min. operating temperature (static) Max. operating temperature (fixed) Operating temperature min. (dynamic) Operating temperature max. (dynamic) UV resistance Flame resistance chemical resistance Gasoline resistance Oil resistance Bending radius (fixed) Bending radius (dynamic) No. of bending cycles (C-track) Traversing distance (C-track) Travel speed (C-track) No. of torsion cycles	2,5 kV @ 60 s -40 °C 80 °C / 90 °C @ 10000 h Operation -25 °C 80 °C / 90 °C @ 10000 h Operation DIN EN ISO 4892-2 A IEC 60332-2-2 UL 1581 § 1100 FT2 UL 1581 § 1090 Good, application-related testing Good, application-related testing Good, application-related testing DIN EN 60811-404 5 x Outer diameter 10 x Outer diameter 10 Mio. @ 25 °C 10 m @ 25 °C horizontal 3 m/s @ 25 °C 2 Mio.
Power frequency withstand voltage (wire - jacket) Min. operating temperature (static) Max. operating temperature (fixed) Operating temperature min. (dynamic) Operating temperature max. (dynamic) UV resistance Flame resistance chemical resistance Gasoline resistance Oil resistance Bending radius (fixed) Bending radius (dynamic) No. of bending cycles (C-track) Traversing distance (C-track)	2,5 kV @ 60 s -40 °C 80 °C / 90 °C @ 10000 h Operation -25 °C 80 °C / 90 °C @ 10000 h Operation DIN EN ISO 4892-2 A IEC 60332-2-2 UL 1581 § 1100 FT2 UL 1581 § 1090 Good, application-related testing Good, application-related testing Good, application-related testing DIN EN 60811-404 5 x Outer diameter 10 x Outer diameter 10 Mio. @ 25 °C 10 m @ 25 °C horizontal 3 m/s @ 25 °C