

MSUD valve plug BI-11mm with cable

PVC 3x0.75 gy 7.5m

MSUD Form BI (11 mm) 0...230 V AC/DC without components PE at cable entry (0°)

Further cable lengths on request.

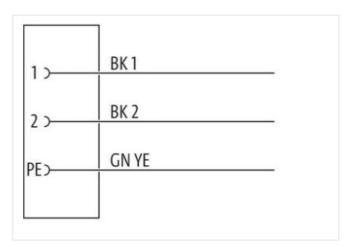
Plastic housings with good resistance against chemicals and oils.

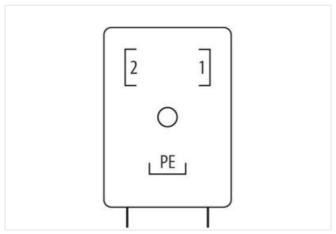
The resistance to aggressive media should be individually tested for your application. Further details on request.

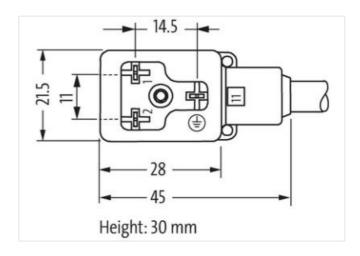
Link to Product

Illustration









Product may differ from Image











Cable length

7,5 m

Side 1



stay connected

Tightening torque	0,4 Nm
Mounting method	inserted, screwed
Family construction form	MSUD BI
Thread	M3
Material	PBT
Degree of protection (EN IEC 60529)	IP67
Commercial data	
ECLASS-6.0	27279218
ECLASS-7.0	27279218
ECLASS-8.0	27279218
ECLASS-9.0	27060311
ECLASS-10.1	27060312
ECLASS-11.1	27060312
ECLASS-12.0	27060312
ETIM-5.0	EC001855
customs tariff number	85444290
GTIN GTIN	4048879334648
Packaging unit	1
Electrical data Supply	
Operating voltage AC max.	250 V
Operating voltage DC max.	250 V
Current operating per contact max.	10 A
Installation Connection	
Mounting set	M3
Device protection Electrical	
Additional condition protection degree	inserted, screwed
Pollution Degree	3
Rated surge voltage	4 kV
Mechanical data Material data	
	ما المناسبية الم
Coating of fitting Color housing	verzinkt black
<u> </u>	Plastic
Material housing Material screw connection	Steel
	Steel
Mechanical data Mounting data	
Mounting method	inserted, screwed
Environmental characteristics Climatic	
Operating temperature min.	-25 °C
Operating temperature max.	85 °C
Additional condition temperature range	depending on cable quality
Important installation notes	
Note on strain relief	Protect the connectors by suitable measures from mechanical loads, e.g. by the usage of cable ties.
Note on bending radius	Attention: Observe the permissible bending radii when laying cables, as the IP protection class can be endangered by excessive bending forces.
Installation Cable	
wire arrangement	black 1, black 2, green-yellow
Cable identification	216
Cable Type	1
Printing color of wire insulation	white (isolation black)
Jacket Color	gray
Amount stranding	1
Stranding	3 wires twisted

The information in this Product-PDF has been compiled with the utmost care. Liability for the correctness completeness and topicality of the information is restricted to gross negligence. Version: 2024-06-02



wire arrangement	black 1, black 2, green-yellow
Cable weigth	63,8 g/m
Material jacket	PVC
Shore hardness jacket	80 ± 5 Shore A
Freedom from ingredients (jacket)	lead-free, cadmium-free, CFC-free, silicone-free
Outer-diameter (jacket)	5,9 mm
Tolerance outer diameter (sheath)	±5%
Material wire insulation	PVC
Amount wires	3
Outer diameter insulation	1,8 mm
Outer diameter tolerance core insulation	±5%
Shore hardness wire insulation	43 ± 5 Shore D
Material properties wire insulation	good machinability
Ingredient freeness wire insulation	lead-free, cadmium-free, CFC-free, silicone-free
Printing color of wire insulation	white (isolation black)
Amount strands (wire)	24
Diameter of single wires	0,2 mm
Conductor crosssection (wire)	0,75 mm ²
Material conductor wire	Stranded copper wire, bare
Conductor type (wire)	Strand class 5
Conductor type (wire) Max. rated voltage (conductor - conductor)	Strand class 5 500 V
Max. rated voltage (conductor - conductor)	500 V
Max. rated voltage (conductor - conductor) Max. rated voltage (conductor - ground)	500 V 300 V
Max. rated voltage (conductor - conductor) Max. rated voltage (conductor - ground) Current load capacity (standard)	500 V 300 V to DIN VDE 0298-4
Max. rated voltage (conductor - conductor) Max. rated voltage (conductor - ground) Current load capacity (standard) Current load capacity min. wire	500 V 300 V to DIN VDE 0298-4 12 A
Max. rated voltage (conductor - conductor) Max. rated voltage (conductor - ground) Current load capacity (standard) Current load capacity min. wire Electrical resistance line constant wire	500 V 300 V to DIN VDE 0298-4 12 A 26 Ω/km @ 20 °C
Max. rated voltage (conductor - conductor) Max. rated voltage (conductor - ground) Current load capacity (standard) Current load capacity min. wire Electrical resistance line constant wire AC withstand voltage (wire - wire) Power frequency withstand voltage (wire -	500 V 300 V to DIN VDE 0298-4 12 A 26 Ω/km @ 20 °C 3 kV @ 60 s
Max. rated voltage (conductor - conductor) Max. rated voltage (conductor - ground) Current load capacity (standard) Current load capacity min. wire Electrical resistance line constant wire AC withstand voltage (wire - wire) Power frequency withstand voltage (wire - jacket)	500 V 300 V to DIN VDE 0298-4 12 A 26 Ω/km @ 20 °C 3 kV @ 60 s 3 kV @ 60 s
Max. rated voltage (conductor - conductor) Max. rated voltage (conductor - ground) Current load capacity (standard) Current load capacity min. wire Electrical resistance line constant wire AC withstand voltage (wire - wire) Power frequency withstand voltage (wire - jacket) Min. operating temperature (static)	500 V 300 V to DIN VDE 0298-4 12 A 26 Ω/km @ 20 °C 3 kV @ 60 s 3 kV @ 60 s
Max. rated voltage (conductor - conductor) Max. rated voltage (conductor - ground) Current load capacity (standard) Current load capacity min. wire Electrical resistance line constant wire AC withstand voltage (wire - wire) Power frequency withstand voltage (wire - jacket) Min. operating temperature (static) Max. operating temperature (fixed)	500 V 300 V to DIN VDE 0298-4 12 A 26 Ω/km @ 20 °C 3 kV @ 60 s 3 kV @ 60 s -30 °C 70 °C
Max. rated voltage (conductor - conductor) Max. rated voltage (conductor - ground) Current load capacity (standard) Current load capacity min. wire Electrical resistance line constant wire AC withstand voltage (wire - wire) Power frequency withstand voltage (wire - jacket) Min. operating temperature (static) Max. operating temperature (fixed) Operating temperature min. (dynamic)	500 V 300 V to DIN VDE 0298-4 12 A 26 Ω/km @ 20 °C 3 kV @ 60 s 3 kV @ 60 s -30 °C 70 °C -5 °C
Max. rated voltage (conductor - conductor) Max. rated voltage (conductor - ground) Current load capacity (standard) Current load capacity min. wire Electrical resistance line constant wire AC withstand voltage (wire - wire) Power frequency withstand voltage (wire - jacket) Min. operating temperature (static) Max. operating temperature (fixed) Operating temperature min. (dynamic)	500 V 300 V to DIN VDE 0298-4 12 A 26 Ω/km @ 20 °C 3 kV @ 60 s 3 kV @ 60 s -30 °C 70 °C -5 °C
Max. rated voltage (conductor - conductor) Max. rated voltage (conductor - ground) Current load capacity (standard) Current load capacity min. wire Electrical resistance line constant wire AC withstand voltage (wire - wire) Power frequency withstand voltage (wire - jacket) Min. operating temperature (static) Max. operating temperature (fixed) Operating temperature min. (dynamic) Flame resistance	500 V 300 V to DIN VDE 0298-4 12 A 26 Ω/km @ 20 °C 3 kV @ 60 s 3 kV @ 60 s -30 °C 70 °C -5 °C 70 °C UL 1581 § 1090 IEC 60332-2-2 UL 1581 § 1100 FT2
Max. rated voltage (conductor - conductor) Max. rated voltage (conductor - ground) Current load capacity (standard) Current load capacity min. wire Electrical resistance line constant wire AC withstand voltage (wire - wire) Power frequency withstand voltage (wire - jacket) Min. operating temperature (static) Max. operating temperature (fixed) Operating temperature min. (dynamic) Operating temperature max. (dynamic) Flame resistance chemical resistance	500 V to DIN VDE 0298-4 12 A 26 Ω/km @ 20 °C 3 kV @ 60 s 3 kV @ 60 s -30 °C 70 °C -5 °C 70 °C UL 1581 § 1090 IEC 60332-2-2 UL 1581 § 1100 FT2 Good, application-related testing
Max. rated voltage (conductor - conductor) Max. rated voltage (conductor - ground) Current load capacity (standard) Current load capacity min. wire Electrical resistance line constant wire AC withstand voltage (wire - wire) Power frequency withstand voltage (wire - jacket) Min. operating temperature (static) Max. operating temperature (fixed) Operating temperature min. (dynamic) Operating temperature max. (dynamic) Flame resistance chemical resistance Gasoline resistance	500 V to DIN VDE 0298-4 12 A 26 Ω/km @ 20 °C 3 kV @ 60 s 3 kV @ 60 s -30 °C 70 °C -5 °C 70 °C UL 1581 § 1090 IEC 60332-2-2 UL 1581 § 1100 FT2 Good, application-related testing Good, application-related testing