

M12 male 90° A-cod. with cable

PUR 4x0.34 ye UL/CSA+drag ch. 5m

Art.No.: 7000-12101-0340500 Weight: 0.211 Country of origin: US Model designation: MSCL0-T034 5.0

Advantages of our connectors:

Our connectors are versatile and specially optimised for industrial environments. All connectors are 100% tested during the manufacturing process to ensure the highest quality and reliability.

The contacts are gold-plated, which ensures optimum conductivity. Thanks to the high degree of protection, the connectors are ideal for demanding industrial environments. They are also vibration-resistant - this is ensured by the union nut with vibration protection.

Our connectors are resistant to oils and cooling lubricants, but resistance to aggressive media should be tested for each specific application. Different cable lengths available <u>on request</u>

If you are missing technical information? Please feel free to use our <u>dictionary</u> to find more technical details.

Product details: Male 90° M12, 4-pole with cable sleeves Plastic housings with good resistance against chemicals and oils. The resistance to aggressive media should be individually tested for your application. Further details on request. Further cable lengths on request.

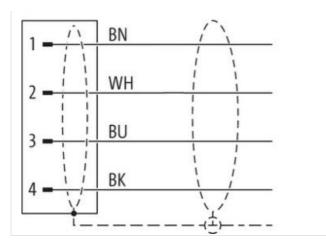
Link to Product

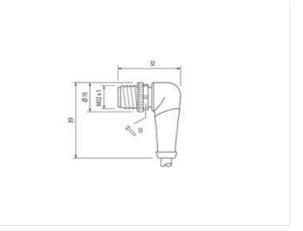


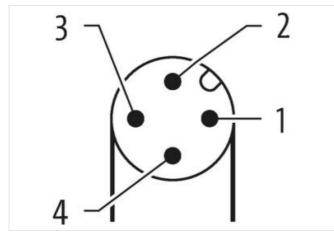
Steckverbinder plug connector	Kopf 1 head 1	offenes Er	de / free cable end		
		Kabellänge / cable length			
	Kopf 1 head 1	Verbindungsle	itung / plug connector	,	Kopf 2 head 2
	z Kabellängen: ght tolerances	0,5m +0,03m	1,0m < L ≤ 3,0m	+0,1m	

The information in this Product-PDF has been compiled with the utmost care. Liability for the correctness completeness and topicality of the information is restricted to gross negligence. Version: 2025-08-05









Product may differ from Image



Cable length	5 m
Side 1	
Tightening torque	0,6 Nm
Mounting method	inserted, screwed
Coating contact	gold plated
Family construction form	M12
Thread	M12 x 1
suitable for corrugated tube (internal Ø)	10 mm
Cable outlet	angled
Coding	A
Material contact	Copper alloy
Material	PUR
No. of poles	4
Width across flats	SW13
Degree of protection (EN IEC 60529)	IP65, IP66K, IP67
Side 2	
Stripping length (jacket)	20 mm
Family construction form	free cable end

The information in this Product-PDF has been compiled with the utmost care. Liability for the correctness completeness and topicality of the information is restricted to gross negligence. Version: 2025-08-05

Commercial data



27279218
27279218
27279218
27279218
27060311
27060311
27060311
27060311
EC001855
EC001855
EC001855
EC001855
85444290
85444290
4048879215909
4048879215909
1
1
250 V
250 V
4 A
no
20 mm
M12 x 1
M12 x 1 male
male
male IP65, IP67, IP66K
male IP65, IP67, IP66K inserted, screwed
male IP65, IP67, IP66K inserted, screwed 3
male IP65, IP67, IP66K inserted, screwed 3
male IP65, IP67, IP66K inserted, screwed 3 2,5 kV I
male IP65, IP67, IP66K inserted, screwed 3 2,5 kV I Nickeled
male IP65, IP67, IP66K inserted, screwed 3 2,5 kV I Nickeled nickel plated
male IP65, IP67, IP66K inserted, screwed 3 2,5 kV I Nickeled Nickel plated Zinc die-casting
male IP65, IP67, IP66K inserted, screwed 3 2,5 kV I Nickeled nickel plated
male IP65, IP67, IP66K inserted, screwed 3 2,5 kV I Nickeled Nickel plated Zinc die-casting
male IP65, IP67, IP66K inserted, screwed 3 2,5 kV I Nickeled Nickel plated Zinc die-casting
male IP65, IP67, IP66K inserted, screwed 3 2,5 kV I Nickeled Nickeled Nickel plated Zinc die-casting Zinc die-casting
male IP65, IP67, IP66K inserted, screwed 3 2,5 kV I Nickeled Nickeled Nickel plated Zinc die-casting Zinc die-casting
male IP65, IP67, IP66K inserted, screwed 3 2,5 kV I Nickeled nickel plated Zinc die-casting inserted, screwed, Shaking protection
male IP65, IP67, IP66K inserted, screwed 3 2,5 kV I Nickeled nickel plated Zinc die-casting Zinc die-casting -30 °C
male IP65, IP67, IP66K inserted, screwed 3 2,5 kV I Nickeled nickel plated Zinc die-casting Zinc die-casting -30 °C 85 °C
male IP65, IP67, IP66K inserted, screwed 3 2,5 kV I Nickeled Nickeled Nickeled Cinc die-casting Zinc die-casting Zinc die-casting Sinserted, screwed, Shaking protection -30 °C 85 °C depending on cable quality
male IP65, IP67, IP66K inserted, screwed 3 2,5 kV I Nickeled nickel plated Zinc die-casting Zinc die-casting -30 °C 85 °C

Conformity

The information in this Product-PDF has been compiled with the utmost care. Liability for the correctness completeness and topicality of the information is restricted to gross negligence. Version: 2025-08-05



Product standard

DIN EN 61076-2-101 (M12)

Installation Cable	
wire arrangement	brown, black, blue, white
Cable identification	034
Cable Type	3
Jacket Color	yellow
Type of Certificate	cURus
Amount stranding	1
Stranding	4 wires twisted
wire arrangement	brown, black, blue, white
Cable weigth	36,3 g/m
Material jacket	PUR
Shore hardness jacket	90 ± 5 Shore A
Freedom from ingredients (jacket)	lead-free, cadmium-free, CFC-free, halogen-free, silicone-free
Outer-diameter (jacket)	4,5 mm
Tolerance outer diameter (sheath)	±5%
Material wire insulation	PP
Amount wires	4
Outer diameter insulation	1,25 mm
Outer diameter tolerance core insulation	±5%
Shore hardness wire insulation	70 ± 5 Shore D
Ingredient freeness wire insulation	lead-free, cadmium-free, CFC-free, halogen-free, silicone-free
Amount strands (wire)	42
Diameter of single wires	0,1 mm
Conductor crosssection (wire)	0,34 mm²
Material conductor wire	Stranded copper wire, bare
Conductor type (wire)	strand class 6
Nominal voltage AC max.	300 V
Current load capacity (standard)	to DIN VDE 0298-4
Current load capacity (standard) Current load capacity min. wire	to DIN VDE 0298-4 4,8 A
Current load capacity min. wire	4,8 A
Current load capacity min. wire Electrical resistance line constant wire AC withstand voltage (wire - wire) Power frequency withstand voltage (wire -	4,8 A 57 Ω/km @ 20 °C 2,5 kV @ 60 s
Current load capacity min. wire Electrical resistance line constant wire AC withstand voltage (wire - wire) Power frequency withstand voltage (wire - jacket)	4,8 A 57 Ω/km @ 20 °C 2,5 kV @ 60 s 2,5 kV @ 60 s
Current load capacity min. wire Electrical resistance line constant wire AC withstand voltage (wire - wire) Power frequency withstand voltage (wire - jacket) Min. operating temperature (static)	4,8 A 57 Ω/km @ 20 °C 2,5 kV @ 60 s 2,5 kV @ 60 s -40 °C
Current load capacity min. wire Electrical resistance line constant wire AC withstand voltage (wire - wire) Power frequency withstand voltage (wire - jacket) Min. operating temperature (static) Max. operating temperature (fixed)	4,8 A 57 Ω/km @ 20 °C 2,5 kV @ 60 s 2,5 kV @ 60 s -40 °C 80 °C / 90 °C @ 10000 h Operation
Current load capacity min. wire Electrical resistance line constant wire AC withstand voltage (wire - wire) Power frequency withstand voltage (wire - jacket) Min. operating temperature (static) Max. operating temperature (fixed) Operating temperature min. (dynamic)	4,8 A 57 Ω/km @ 20 °C 2,5 kV @ 60 s 2,5 kV @ 60 s -40 °C 80 °C / 90 °C @ 10000 h Operation -25 °C
Current load capacity min. wire Electrical resistance line constant wire AC withstand voltage (wire - wire) Power frequency withstand voltage (wire - jacket) Min. operating temperature (static) Max. operating temperature (fixed) Operating temperature min. (dynamic) Operating temperature max. (dynamic)	4,8 A 57 Ω/km @ 20 °C 2,5 kV @ 60 s 2,5 kV @ 60 s -40 °C 80 °C / 90 °C @ 10000 h Operation -25 °C 80 °C / 90 °C @ 10000 h Operation
Current load capacity min. wire Electrical resistance line constant wire AC withstand voltage (wire - wire) Power frequency withstand voltage (wire - jacket) Min. operating temperature (static) Max. operating temperature (fixed) Operating temperature min. (dynamic) Operating temperature max. (dynamic) Flame resistance	4,8 A 57 Ω/km @ 20 °C 2,5 kV @ 60 s 2,5 kV @ 60 s -40 °C 80 °C / 90 °C @ 10000 h Operation -25 °C 80 °C / 90 °C @ 10000 h Operation IEC 60332-2-2 UL 1581 § 1090 UL 1581 § 1100 FT2
Current load capacity min. wire Electrical resistance line constant wire AC withstand voltage (wire - wire) Power frequency withstand voltage (wire - jacket) Min. operating temperature (static) Max. operating temperature (fixed) Operating temperature min. (dynamic) Operating temperature max. (dynamic) Flame resistance chemical resistance	4,8 A 57 Ω/km @ 20 °C 2,5 kV @ 60 s 2,5 kV @ 60 s -40 °C 80 °C / 90 °C @ 10000 h Operation -25 °C 80 °C / 90 °C @ 10000 h Operation IEC 60332-2-2 UL 1581 § 1090 UL 1581 § 1100 FT2 Good, application-related testing
Current load capacity min. wire Electrical resistance line constant wire AC withstand voltage (wire - wire) Power frequency withstand voltage (wire - jacket) Min. operating temperature (static) Max. operating temperature (fixed) Operating temperature min. (dynamic) Operating temperature max. (dynamic) Flame resistance chemical resistance Gasoline resistance	4,8 A 57 Ω/km @ 20 °C 2,5 kV @ 60 s 2,5 kV @ 60 s -40 °C 80 °C / 90 °C @ 10000 h Operation -25 °C 80 °C / 90 °C @ 10000 h Operation IEC 60332-2-2 UL 1581 § 1090 UL 1581 § 1100 FT2 Good, application-related testing Good, application-related testing
Current load capacity min. wire Electrical resistance line constant wire AC withstand voltage (wire - wire) Power frequency withstand voltage (wire - jacket) Min. operating temperature (static) Max. operating temperature (fixed) Operating temperature min. (dynamic) Operating temperature max. (dynamic) Flame resistance chemical resistance Oil resistance	4,8 A 57 Ω/km @ 20 °C 2,5 kV @ 60 s 2,5 kV @ 60 s -40 °C 80 °C / 90 °C @ 10000 h Operation -25 °C 80 °C / 90 °C @ 10000 h Operation IEC 60332-2-2 UL 1581 § 1090 UL 1581 § 1100 FT2 Good, application-related testing Good, application-related testing Good, application-related testing
Current load capacity min. wire Electrical resistance line constant wire AC withstand voltage (wire - wire) Power frequency withstand voltage (wire - jacket) Min. operating temperature (static) Max. operating temperature (fixed) Operating temperature min. (dynamic) Operating temperature max. (dynamic) Flame resistance chemical resistance Oil resistance Bending radius (fixed)	4,8 A 57 Ω/km @ 20 °C 2,5 kV @ 60 s 2,5 kV @ 60 s -40 °C 80 °C / 90 °C @ 10000 h Operation -25 °C 80 °C / 90 °C @ 10000 h Operation IEC 60332-2-2 UL 1581 § 1090 UL 1581 § 1100 FT2 Good, application-related testing Good, application-related testing Good, application-related testing S × Outer diameter
Current load capacity min. wire Electrical resistance line constant wire AC withstand voltage (wire - wire) Power frequency withstand voltage (wire - jacket) Min. operating temperature (static) Max. operating temperature (fixed) Operating temperature min. (dynamic) Operating temperature max. (dynamic) Flame resistance chemical resistance Oil resistance Oil resistance Bending radius (fixed) Bending radius (dynamic)	4,8 A 57 Ω/km @ 20 °C 2,5 kV @ 60 s 2,5 kV @ 60 s -40 °C 80 °C / 90 °C @ 10000 h Operation -25 °C 80 °C / 90 °C @ 10000 h Operation IEC 60332-2-2 UL 1581 § 1090 UL 1581 § 1100 FT2 Good, application-related testing Good, application-related testing Good, application-related testing IDN EN 60811-404 5 x Outer diameter 10 x Outer diameter
Current load capacity min. wire Electrical resistance line constant wire AC withstand voltage (wire - wire) Power frequency withstand voltage (wire - jacket) Min. operating temperature (static) Max. operating temperature (fixed) Operating temperature min. (dynamic) Operating temperature max. (dynamic) Flame resistance chemical resistance Gasoline resistance Oil resistance Bending radius (fixed) Bending radius (dynamic) No. of bending cycles (C-track)	4,8 A 57 Ω/km @ 20 °C 2,5 kV @ 60 s 2,5 kV @ 60 s -40 °C 80 °C / 90 °C @ 10000 h Operation -25 °C 80 °C / 90 °C @ 10000 h Operation IEC 60332-2-2 UL 1581 § 1090 UL 1581 § 1100 FT2 Good, application-related testing Good, application-related testing Good, application-related testing 10 x Outer diameter 10 Mio. @ 25 °C
Current load capacity min. wireElectrical resistance line constant wireAC withstand voltage (wire - wire)Power frequency withstand voltage (wire - jacket)Min. operating temperature (static)Max. operating temperature (fixed)Operating temperature min. (dynamic)Operating temperature max. (dynamic)Flame resistancechemical resistanceGasoline resistanceOil resistanceBending radius (fixed)Bending radius (chrack)No. of bending cycles (C-track)Traversing distance (C-track)	4,8 A 57 Ω/km @ 20 °C 2,5 kV @ 60 s 2,5 kV @ 60 s -40 °C 80 °C / 90 °C @ 10000 h Operation -25 °C 80 °C / 90 °C @ 10000 h Operation IEC 60332-2-2 UL 1581 § 1090 UL 1581 § 1100 FT2 Good, application-related testing Good, application-related testing Good, application-related testing ID x Outer diameter 10 x Outer diameter 10 Mio. @ 25 °C 10 m @ 25 °C horizontal
Current load capacity min. wireElectrical resistance line constant wireAC withstand voltage (wire - wire)Power frequency withstand voltage (wire - jacket)Min. operating temperature (static)Max. operating temperature (fixed)Operating temperature (fixed)Operating temperature min. (dynamic)Operating temperature max. (dynamic)Flame resistancechemical resistanceOil resistanceOil resistanceBending radius (fixed)Bending radius (ct-track)Traversing distance (C-track)Travel speed (C-track)	4,8 A 57 Ω/km @ 20 °C 2,5 kV @ 60 s 2,5 kV @ 60 s -40 °C 80 °C / 90 °C @ 10000 h Operation -25 °C 80 °C / 90 °C @ 10000 h Operation IEC 60332-2-2 UL 1581 § 1090 UL 1581 § 1100 FT2 Good, application-related testing Good, application-related testing Good, application-related testing ID x Outer diameter 10 x Outer diameter 10 Mio. @ 25 °C 10 m @ 25 °C horizontal 3 m/s @ 25 °C
Current load capacity min. wireElectrical resistance line constant wireAC withstand voltage (wire - wire)Power frequency withstand voltage (wire - jacket)Min. operating temperature (static)Max. operating temperature (fixed)Operating temperature min. (dynamic)Operating temperature max. (dynamic)Flame resistancechemical resistanceGasoline resistanceOil resistanceBending radius (fixed)Bending radius (c-track)Traversing distance (C-track)Travel speed (C-track)No. of torsion cycles	4,8 A 57 Ω/km @ 20 °C 2,5 kV @ 60 s 2,5 kV @ 60 s -40 °C 80 °C / 90 °C @ 10000 h Operation -25 °C 80 °C / 90 °C @ 10000 h Operation IEC 60332-2-2 UL 1581 § 1090 UL 1581 § 1100 FT2 Good, application-related testing Good, application-related testing Good, application-related testing 10 x Outer diameter 10 x Outer diameter 10 Mio. @ 25 °C 10 m @ 25 °C horizontal 3 m/s @ 25 °C 2 Mio.
Current load capacity min. wire Electrical resistance line constant wire AC withstand voltage (wire - wire) Power frequency withstand voltage (wire - jacket) Min. operating temperature (static) Max. operating temperature (fixed) Operating temperature min. (dynamic) Operating temperature max. (dynamic) Flame resistance chemical resistance Gasoline resistance Oil resistance Bending radius (fixed) Bending radius (dynamic) No. of bending cycles (C-track) Travel speed (C-track) Travel speed (C-track) No. of torsion cycles Torsion stress	4,8 A 57 Ω/km @ 20 °C 2,5 kV @ 60 s 2,5 kV @ 60 s -40 °C 80 °C / 90 °C @ 10000 h Operation -25 °C 80 °C / 90 °C @ 10000 h Operation IEC 60332-2-2 UL 1581 § 1090 UL 1581 § 1100 FT2 Good, application-related testing Good, application-related testing Good, application-related testing 10 x Outer diameter 10 x Outer diameter 10 Mio. @ 25 °C 10 m @ 25 °C horizontal 3 m/s @ 25 °C 2 Mio. ± 180 °/m
Current load capacity min. wire	4,8 A
Current load capacity min. wire Electrical resistance line constant wire	4,8 A 57 Ω/km @ 20 °C
Current load capacity min. wire Electrical resistance line constant wire	4,8 A 57 Ω/km @ 20 °C
Current load capacity min. wire Electrical resistance line constant wire AC withstand voltage (wire - wire)	4,8 A 57 Ω/km @ 20 °C
Current load capacity min. wire Electrical resistance line constant wire AC withstand voltage (wire - wire)	4,8 A 57 Ω/km @ 20 °C 2,5 kV @ 60 s
Current load capacity min. wire Electrical resistance line constant wire AC withstand voltage (wire - wire) Power frequency withstand voltage (wire -	4,8 A 57 Ω/km @ 20 °C 2,5 kV @ 60 s
Current load capacity min. wire Electrical resistance line constant wire AC withstand voltage (wire - wire) Power frequency withstand voltage (wire - jacket)	4,8 A 57 Ω/km @ 20 °C 2,5 kV @ 60 s 2,5 kV @ 60 s
Current load capacity min. wire Electrical resistance line constant wire AC withstand voltage (wire - wire) Power frequency withstand voltage (wire - jacket) Min. operating temperature (static)	4,8 A 57 Ω/km @ 20 °C 2,5 kV @ 60 s 2,5 kV @ 60 s -40 °C
Current load capacity min. wire Electrical resistance line constant wire AC withstand voltage (wire - wire) Power frequency withstand voltage (wire - jacket) Min. operating temperature (static)	4,8 A 57 Ω/km @ 20 °C 2,5 kV @ 60 s 2,5 kV @ 60 s -40 °C
Current load capacity min. wire Electrical resistance line constant wire AC withstand voltage (wire - wire) Power frequency withstand voltage (wire - jacket) Min. operating temperature (static) Max. operating temperature (fixed)	4,8 A 57 Ω/km @ 20 °C 2,5 kV @ 60 s 2,5 kV @ 60 s -40 °C 80 °C / 90 °C @ 10000 h Operation
Current load capacity min. wire Electrical resistance line constant wire AC withstand voltage (wire - wire) Power frequency withstand voltage (wire - jacket) Min. operating temperature (static) Max. operating temperature (fixed) Operating temperature min. (dynamic)	4,8 A 57 Ω/km @ 20 °C 2,5 kV @ 60 s 2,5 kV @ 60 s -40 °C 80 °C / 90 °C @ 10000 h Operation -25 °C
Current load capacity min. wire Electrical resistance line constant wire AC withstand voltage (wire - wire) Power frequency withstand voltage (wire - jacket) Min. operating temperature (static) Max. operating temperature (fixed) Operating temperature min. (dynamic) Operating temperature max. (dynamic)	4,8 A 57 Ω/km @ 20 °C 2,5 kV @ 60 s 2,5 kV @ 60 s -40 °C 80 °C / 90 °C @ 10000 h Operation -25 °C 80 °C / 90 °C @ 10000 h Operation
Current load capacity min. wire Electrical resistance line constant wire AC withstand voltage (wire - wire) Power frequency withstand voltage (wire - jacket) Min. operating temperature (static) Max. operating temperature (fixed) Operating temperature min. (dynamic) Operating temperature max. (dynamic) Flame resistance	4,8 A 57 Ω/km @ 20 °C 2,5 kV @ 60 s 2,5 kV @ 60 s -40 °C 80 °C / 90 °C @ 10000 h Operation -25 °C 80 °C / 90 °C @ 10000 h Operation IEC 60332-2-2 UL 1581 § 1090 UL 1581 § 1100 FT2
Current load capacity min. wire Electrical resistance line constant wire AC withstand voltage (wire - wire) Power frequency withstand voltage (wire - jacket) Min. operating temperature (static) Max. operating temperature (fixed) Operating temperature min. (dynamic) Operating temperature max. (dynamic) Flame resistance chemical resistance	4,8 A 57 Ω/km @ 20 °C 2,5 kV @ 60 s 2,5 kV @ 60 s -40 °C 80 °C / 90 °C @ 10000 h Operation -25 °C 80 °C / 90 °C @ 10000 h Operation IEC 60332-2-2 UL 1581 § 1090 UL 1581 § 1100 FT2 Good, application-related testing
Current load capacity min. wire Electrical resistance line constant wire AC withstand voltage (wire - wire) Power frequency withstand voltage (wire - jacket) Min. operating temperature (static) Max. operating temperature (fixed) Operating temperature min. (dynamic) Operating temperature max. (dynamic) Flame resistance chemical resistance Gasoline resistance	4,8 A 57 Ω/km @ 20 °C 2,5 kV @ 60 s 2,5 kV @ 60 s -40 °C 80 °C / 90 °C @ 10000 h Operation -25 °C 80 °C / 90 °C @ 10000 h Operation IEC 60332-2-2 UL 1581 § 1090 UL 1581 § 1100 FT2 Good, application-related testing Good, application-related testing
Current load capacity min. wire Electrical resistance line constant wire AC withstand voltage (wire - wire) Power frequency withstand voltage (wire - jacket) Min. operating temperature (static) Max. operating temperature (fixed) Operating temperature min. (dynamic) Operating temperature max. (dynamic) Flame resistance chemical resistance Oil resistance Bending radius (fixed)	4,8 A 57 Ω/km @ 20 °C 2,5 kV @ 60 s 2,5 kV @ 60 s -40 °C 80 °C / 90 °C @ 10000 h Operation -25 °C 80 °C / 90 °C @ 10000 h Operation IEC 60332-2-2 UL 1581 § 1090 UL 1581 § 1100 FT2 Good, application-related testing Good, application-related testing Good, application-related testing S × Outer diameter
Current load capacity min. wire Electrical resistance line constant wire AC withstand voltage (wire - wire) Power frequency withstand voltage (wire - jacket) Min. operating temperature (static) Max. operating temperature (fixed) Operating temperature min. (dynamic) Operating temperature max. (dynamic) Flame resistance chemical resistance Oil resistance Oil resistance Bending radius (fixed) Bending radius (dynamic)	4,8 A 57 Ω/km @ 20 °C 2,5 kV @ 60 s 2,5 kV @ 60 s -40 °C 80 °C / 90 °C @ 10000 h Operation -25 °C 80 °C / 90 °C @ 10000 h Operation IEC 60332-2-2 UL 1581 § 1090 UL 1581 § 1100 FT2 Good, application-related testing Good, application-related testing Good, application-related testing IDN EN 60811-404 5 x Outer diameter 10 x Outer diameter
Current load capacity min. wire Electrical resistance line constant wire AC withstand voltage (wire - wire) Power frequency withstand voltage (wire - jacket) Min. operating temperature (static) Max. operating temperature (fixed) Operating temperature min. (dynamic) Operating temperature max. (dynamic) Flame resistance chemical resistance Gasoline resistance Oil resistance Bending radius (fixed) Bending radius (dynamic) No. of bending cycles (C-track)	4,8 A 57 Ω/km @ 20 °C 2,5 kV @ 60 s 2,5 kV @ 60 s -40 °C 80 °C / 90 °C @ 10000 h Operation -25 °C 80 °C / 90 °C @ 10000 h Operation IEC 60332-2-2 UL 1581 § 1090 UL 1581 § 1100 FT2 Good, application-related testing Good, application-related testing Good, application-related testing 10 x Outer diameter 10 Mio. @ 25 °C
Current load capacity min. wire Electrical resistance line constant wire AC withstand voltage (wire - wire) Power frequency withstand voltage (wire - jacket) Min. operating temperature (static) Max. operating temperature (fixed) Operating temperature min. (dynamic) Operating temperature max. (dynamic) Flame resistance chemical resistance Oil resistance Oil resistance Bending radius (fixed) Bending radius (dynamic) No. of bending cycles (C-track) Traversing distance (C-track)	4,8 A 57 Ω/km @ 20 °C 2,5 kV @ 60 s 2,5 kV @ 60 s -40 °C 80 °C / 90 °C @ 10000 h Operation -25 °C 80 °C / 90 °C @ 10000 h Operation IEC 60332-2-2 UL 1581 § 1090 UL 1581 § 1100 FT2 Good, application-related testing Good, application-related testing Good, application-related testing ID x Outer diameter 10 x Outer diameter 10 Mio. @ 25 °C 10 m @ 25 °C horizontal
Current load capacity min. wireElectrical resistance line constant wireAC withstand voltage (wire - wire)Power frequency withstand voltage (wire - jacket)Min. operating temperature (static)Max. operating temperature (fixed)Operating temperature (fixed)Operating temperature min. (dynamic)Operating temperature max. (dynamic)Flame resistancechemical resistanceOil resistanceOil resistanceBending radius (fixed)Bending radius (ct-track)Traversing distance (C-track)Travel speed (C-track)	4,8 A 57 Ω/km @ 20 °C 2,5 kV @ 60 s 2,5 kV @ 60 s -40 °C 80 °C / 90 °C @ 10000 h Operation -25 °C 80 °C / 90 °C @ 10000 h Operation IEC 60332-2-2 UL 1581 § 1090 UL 1581 § 1100 FT2 Good, application-related testing Good, application-related testing Good, application-related testing ID x Outer diameter 10 x Outer diameter 10 Mio. @ 25 °C 10 m @ 25 °C horizontal 3 m/s @ 25 °C
Current load capacity min. wireElectrical resistance line constant wireAC withstand voltage (wire - wire)Power frequency withstand voltage (wire - jacket)Min. operating temperature (static)Max. operating temperature (fixed)Operating temperature min. (dynamic)Operating temperature max. (dynamic)Flame resistancechemical resistanceGasoline resistanceOil resistanceBending radius (fixed)Bending radius (c-track)Traversing distance (C-track)Travel speed (C-track)No. of torsion cycles	4,8 A 57 Ω/km @ 20 °C 2,5 kV @ 60 s 2,5 kV @ 60 s -40 °C 80 °C / 90 °C @ 10000 h Operation -25 °C 80 °C / 90 °C @ 10000 h Operation IEC 60332-2-2 UL 1581 § 1090 UL 1581 § 1100 FT2 Good, application-related testing Good, application-related testing Good, application-related testing 10 x Outer diameter 10 x Outer diameter 10 Mio. @ 25 °C 10 m @ 25 °C horizontal 3 m/s @ 25 °C 2 Mio.
Current load capacity min. wireElectrical resistance line constant wireAC withstand voltage (wire - wire)Power frequency withstand voltage (wire - jacket)Min. operating temperature (static)Max. operating temperature (fixed)Operating temperature (fixed)Operating temperature min. (dynamic)Operating temperature max. (dynamic)Flame resistancechemical resistanceGasoline resistanceOil resistanceBending radius (fixed)Bending radius (ct-track)Traversing distance (C-track)Travel speed (C-track)No. of torsion cycles	4,8 A 57 Ω/km @ 20 °C 2,5 kV @ 60 s 2,5 kV @ 60 s -40 °C 80 °C / 90 °C @ 10000 h Operation -25 °C 80 °C / 90 °C @ 10000 h Operation IEC 60332-2-2 UL 1581 § 1090 UL 1581 § 1100 FT2 Good, application-related testing Good, application-related testing Good, application-related testing 10 x Outer diameter 10 x Outer diameter 10 Mio. @ 25 °C 10 m @ 25 °C horizontal 3 m/s @ 25 °C 2 Mio.

The information in this Product-PDF has been compiled with the utmost care. Liability for the correctness completeness and topicality of the information is restricted to gross negligence. Version: 2025-08-05