

M12 male 0° / M12 female 90° A-cod.

PVC 4x0.34 ye UL/CSA 3m

Art.No.: 7000-40121-0140300

Weight: 0.15

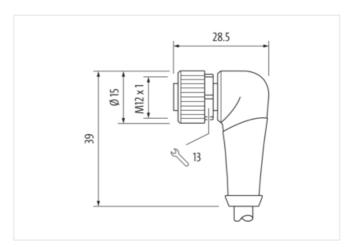
Country of origin: US

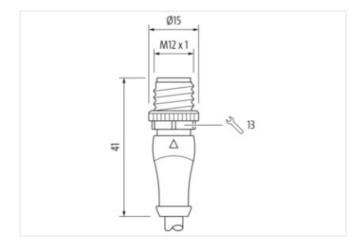
Model designation: MSDL0-A-T014_3.0

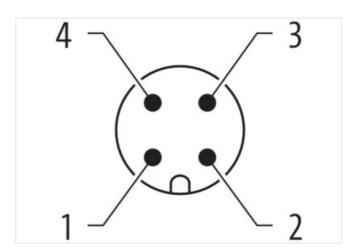
Link to Product

Illustration



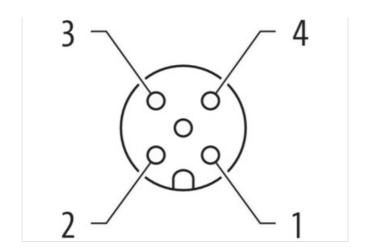


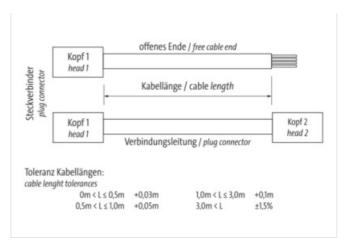






stay connected







Product may differ from Image















Header	
Cable length	3.0 m
Side 1	
Family construction form	M12
Mounting method	inserted, screwed
Thread	M12 x 1
Tightening torque	0.6 Nm
Width across flats	SW13
suitable for corrugated tube (internal Ø)	10 mm
Material	PUR
Degree of protection (EN IEC 60529)	IP67, IP66K, IP65
Side 2	
Family construction form	M12
Mounting method	inserted, screwed
Thread	M12 x 1
Tightening torque	0.6 Nm
Width across flats	SW13
suitable for corrugated tube (internal Ø)	10 mm

The information in this Product-PDF has been compiled with the utmost care.
Liability for the correctness completeness and topicality of the information is restricted to gross negligence. Version: 2025-08-05



PUR Material Degree of protection (EN IEC 60529) IP67, IP66K, IP65 Commercial data **URL** Webshop https://shop.murrelektronik.com/7000-40121-0140300 **GTIN** 4048879322713 ECLASS-6.0 27279218 ECLASS-6.1 27279218 ECLASS-7.0 27279218 ECLASS-7.1 27279218 ECLASS-8.0 27279218 ECLASS-8.1 27279218 ECLASS-9.0 27060311 ECLASS-9.1 27060311 ECLASS-10.0.1 27060311 ECLASS-10.1 27060311 ECLASS-11.0 27060311 ECLASS-11.1 27060311 ECLASS-12.0 27060311 ECLASS-13.0 27060311 ECLASS-14.0 27060311 ETIM-5.0 EC001855 ETIM-6.0 EC001855 ETIM-7.0 EC001855 ETIM-8.0 EC001855 EAN 4048879322713 Electrical data | Supply Operating voltage AC max. 250 V Operating voltage DC max. 250 V Current operating per contact max. 4 A Installation | Connection Mounting set M12 x 1 Device protection | Electrical Additional condition protection degree inserted, screwed Pollution Degree 3 Material group (IEC 60664-1) Mechanical data | Material data Material screw connection Zinc die-casting Coating of fitting nickel plated Locking material Zinc die-casting Coating locking Nickeled Mechanical data | Mounting data Mounting method inserted, screwed, Shaking protection Environmental characteristics | Climatic -30 °C Operating temperature min. Operating temperature max. 85 °C Additional condition temperature range depending on cable quality Important installation notes Attention: Observe the permissible bending radii when laying cables, as the IP protection class can be Note on bending radius endangered by excessive bending forces. Note on strain relief Protect the connectors by suitable measures from mechanical loads, e.g. by the usage of cable ties. Conformity

Liability for the correctness completeness and topicality of the information is restricted to gross negligence. Version: 2025-08-05



Product standard DIN EN 61076-2-101 (M12)

Installation Cable	
Cable identification	014
Cable Type	1
Amount stranding	1
Stranding	4 wires stranded
Wire arrangement	brown, black, blue, white
Cable weigth	40.7
Material wire insulation	PVC
Amount wires	4
Outer diameter insulation	1.25 mm
Outer diameter tolerance core insulation	± 0.05 mm
Shore hardness wire insulation	45 ± 5 Shore D
Material properties wire insulation	good machinability
Ingredient freeness wire insulation	CFC-free, cadmium-free, silicone-free, lead-free
Amount strands (wire)	19
Diameter of single wires	0.15 mm
Conductor crosssection (wire)	0.34 mm²
Material conductor wire	Stranded copper wire, bare
Conductor type (wire)	Strand class 5
Outer-diameter (jacket)	5 mm
Tolerance outer diameter (sheath)	± 5 %
Material jacket	PVC
Shore hardness jacket	85 ± 5 Shore A
Freedom from ingredients (jacket)	CFC-free, cadmium-free, silicone-free, lead-free
Material property (jacket)	good machinability
Conductor resistance (wire)	57 Ω/km @ 20 °C
Nominal voltage AC max.	300 V
Withstand voltage (wire - wire)	2 kV @ 60 s
Withstand voltage (wire - jacket)	2 kV @ 60 s
Current load capacity (standard)	to DIN VDE 0298-4
Current load capacity min. wire	4.8 A
Min. operating temperature (static)	-30 °C
Max. operating temperature (fixed)	80 °C
Operating temperature min. (dynamic)	-5 ℃
Operating temperature max. (dynamic)	80 °C
Flame resistance	UL 1581 § 1080, CSA FT1, IEC 60332-1-2
Oil resistance	good
Chemical resistance	good
Other resistances	good resistance to gasoline
Bending radius (fixed)	5
Bending radius (dynamic)	10