

M12 male 90° / M12 female 90° A-cod.

PUR 3x0.34 gy UL/CSA+robot+drag ch. 1m

Male 90° - female 90°

M12 - M12, 3-pole

Art-No. 7005 - M12 Lite - (plastic hexagonal screw) on request

with cable sleeves


Plastic housings with good resistance against chemicals and oils.

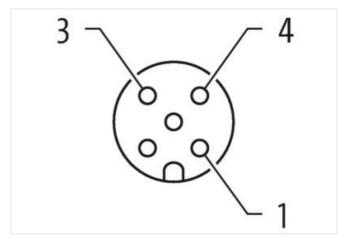
The resistance to aggressive media should be individually tested for your application. Further details on request.

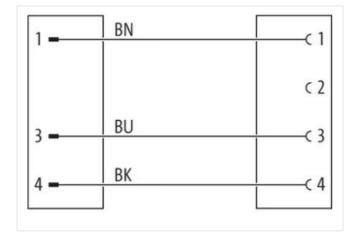
Further cable lengths on request.

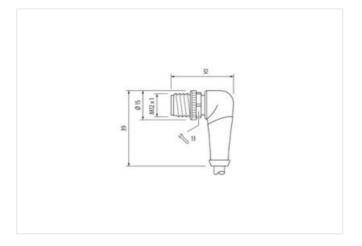
Link to Product

Illustration



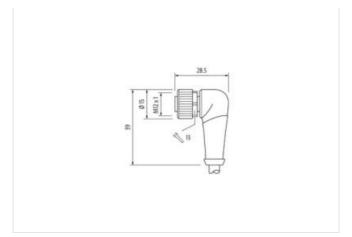


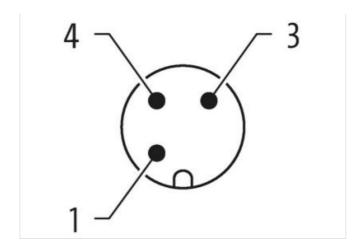






stay connected





Product may differ from Image













Cable length	1 m
Side 1	
Tightening torque	0,6 Nm
Mounting method	inserted, screwed
Family construction form	M12
Thread	M12 x 1
suitable for corrugated tube (internal Ø)	10 mm
Coding	A
Material	PUR
No. of poles	3
Width across flats	SW13
Degree of protection (EN IEC 60529)	IP65, IP66K, IP67
Side 2	
Tightening torque	0,6 Nm
Mounting method	inserted, screwed
Family construction form	M12
Thread	M12 x 1
suitable for corrugated tube (internal Ø)	10 mm
Coding	A
Material	PUR
No. of poles	3
Width across flats	SW13
Commercial data	
ECLASS-6.0	27061801
customs tariff number	85444290
Packaging unit	1
Electrical data Supply	
Operating voltage AC max.	250 V
Operating voltage DC max.	250 V
Operating voltage AC (UL-listed)	30 V
Operating voltage DC (UL-listed)	30 V
Current operating per contact max.	4 A

The information in this Product-PDF has been compiled with the utmost care. Liability for the correctness completeness and topicality of the information is restricted to gross negligence. Version: 2024-06-26



stay connected

sunting set M12 x 1 Average protection Electrical Setting protection Electrica	Diagnostics	
bevice protection Electrical Selfound condition protection degree inserted, screwed Selfound condition protection degree inserted, screwed Selfound condition protection degree inserted, screwed Selfound condition protection degree 2,5 kV Selfound Condition protection degree 2,5 kV Selfound Condition protection 2,5 kV Selfound Condition protection 3,5 kV Selfound Condition degree and selfound Condition Conditi	Status indication LED	no
Authorition on protection Electrical dificional condition protection degree Inserted, screwed diplication Degree 3 attered group (EC 606641) 1 Authorition Degree 2,5 kV attered group (EC 606641) 1 Authorition Degree 3 Authorition 4 Authori	Installation Connection	
Sevice protection Electrical Sidisional condition protection degree insarted, screwed sidison surprise 3 3 allos surprise variage 2,5 kV attendancia data Material data scaling of (EC 60664+1) Inchanical data Material data scaling of fifting soliting material soliting material soliting material source consisted fifting outling method insarted, screwed, Shaking protection insarted, sc	Mounting set	M12 x 1
inserted, screwed oliution Degree 3 oliution Degree 3 Alechanical data Material data atterial group (IEC 80664-1) Alechanical data Material data atterial group (IEC 80664-1) Alechanical data Material data atterial group (IEC 80664-1) Alechanical data Material data atterial screw connection Zinc die-casting atterial screw connection Zinc die-casting Alechanical data Mounting data burnting method inserted, screwed, Shaking protection feebraand data Mounting data burnting method inserted, screwed, Shaking protection feebraand data Mounting data burnting method inserted, screwed, Shaking protection feebraand data Mounting data burnting method inserted, screwed, Shaking protection feebraand data Mounting data burnting method inserted, screwed, Shaking protection feebraand data Mounting data burnting method inserted, screwed, Shaking protection feebraand data Mounting data burnting method inserted, screwed, Shaking protection feebraand data Mounting data burnting method inserted, screwed, Shaking protection feebraand data Mounting data burnting method Mounting data burnting method Mounting data burnting method Mounting data data Mounting method Mounting data feebraand Mounting method Mounting data data Mounting method Mounting data Mounting data Mounting method Mounting		
atted surge voltage 2,5 kV atted surge voltage 2,5 kV atted surge voltage 2,5 kV atted surge voltage 3 atterial group (EC 68664-1) I Acchanical data Material data auting of litting nickel plated ocking material 2 inc die casting atterial screw connection 2 inc die casting atterial screw connection 2 inc die casting Acchanical data Mounting data ounting method inserted, screwed, Shaking protection invivoromental characteristics Climatic perating temperature min. 25 °C perating temperature min. 25 °C diditional condition temperature arrage depending on cable quality mortant installation notes to on sirain ratief Protect the connectors by suitable measures from mechanical loads, e.g. by the usage of cable ties. Attention: Observe the permissible bending radii when laying cables, as the IP protection class can be endangered by excessive bending forces. Conformity Total standard Dil NE N 61078-2-101 (M12) material packet protection (258 abile Type 5 bending radiis and protection (259) attentification 253 abile type 5 bending radiis protection (250) attentification 253 abile type 5 bending radiis protection (250) attentification 253 abile type 5 bending radiis protection (250) attentification 253 abile type 5 bending radiis protection (250) attentification 253 abile type 5 bending radiis protection (250) attentification 253 abile type 5 bending radiis protection (250) attentification 253 abile type 5 bending radiis protection (250) attentification 253 attentification 253 attentification 253 attentification 253 attentification 255 attent	•	incorted corowed
atterial group (EC 60664-1) I Atterial group (EC 60664-1) I Atterial group (EC 60664-1) I Atterial group (EC 60664-1) Atte	· · · · · · · · · · · · · · · · · · ·	· · · · · · · · · · · · · · · · · · ·
aterial group (IEC 60664-1) Rechanical data Material data safe-cover coated oating of fitting nickel plated oating method inserted, screwed, Shaking protection service method coatenate of the c		
Accentical data Material data Material data Sale cover coated Sale coated Sale cover coated Sale coate		
coting of fitting nickel plated 2 nic decasting 2 nic decasting 3 nickel plated 4 2 nic decasting 4 2 nic decasting 4 2 nic decasting 4 2 nic decasting 4 nickel plated 4 nick	Mechanical data Material data	
aterial screw connection Zinc die-casting aterial screw connection Zinc die-casting counting method inserted, screwed, Shaking protection convironmental characteristics Climatic perating temperature min. 25 °C diditional condition temperature range depending on cable quality mportant installation notes ole on strain relief Protect the connectors by suitable measures from mechanical loads, e.g. by the usage of cable ties. Attentions: Observe the permissibile bending radii when laying cables, as the IP protection class can be endangered by excessive bending forces. Conformity Total Cable ire arrangement brown, black, blue abile identification 253 abile Type 5 cicket Color gray ger of certificate CURus current provincit standing 1 tranding 3 wires twisted tre arrangement brown, black, blue abile weight 29,7 g/m aterial jacket PUR brown, black, blue aterial jacket PUR certification 12,5 % aterial relief (scheth) 1,25 mm utter diameter (scheth) 2,3 mm utter diameter (scheth) 2,4 mm ordicater since insulation 74 ± 3 Shore D gredient freeness write insulation 74 ± 3 Shore D gredient freeness write insulation 74 ± 3 Shore D gredient freeness write insulation 74 ± 3 Shore D gredient freeness write insulation 74 ± 3 Shore D gredient freeness write insulation 74 ± 3 Shore D gredient freeness write insulation 74 ± 3 Shore D gredient freeness write insulation 74 ± 3 Shore D gredient freeness write insulation 74 ± 3 Shore D gredient freeness write insulation 74 ± 3 Shore D gredient freeness write insulation 74 ± 3 Shore D gredient freeness write insulation 74 ± 3 Shore D gredient freeness write insulation 74 ± 3 Shore D gredient freeness write insulation 74 ± 3 Shore D gredient freeness write insulation 74 ± 3 Shore D gredient freeness write insulation 74 ± 3 Shore D gredient freeness write insulation 74 ± 3 Shore D gredient freeness write insulation 74 ± 3 Shore D gredient freeness write insulation 74 ± 3 Shore D gredient freeness write insulation 74 ± 3 Shore D gredient freene	Coating locking	safe-cover coated
aterial screw connection Zinc die-casting Acchanical data Mounting data ounting method inserted, screwed, Shaking protection Activition mental characteristics Climatic perating temperature min.	Coating of fitting	nickel plated
Inserted, screwed, Shaking protection Inserted, screwed, Shaking protection Inserted screwed inserted loads, e.g. by the usage of cable ties. Inserted screwed inserted loads, e.g. by the usage of cable ties. Inserted screwed inserted loads, e.g. by the usage of cable ties. Inserted screwed inserted loads, e.g. by the usage of cable ties. Inserted screwed inserted loads, e.g. by the usage of cable ties. Inserted screwed inserted loads, e.g. by the usage of cable ties. Inserted screwed inserted loads, e.g. by the usage of cable ties. Inserted screwed inserted loads, e.g. by the usage of cable ties. Inserted screwed browns a the IP protection class can be ending radii when laying cables, e.g. by the usage of cable ties. Inserted screwed browns are the permissible bending radii when laying cables, e.g. by the usage of cable ties. Inserted screwed browns are the permissible bending radi	Locking material	Zinc die-casting
inserted, screwed, Shaking protection Environmental characteristics Climatic perating temperature min.	Material screw connection	Zinc die-casting
inserted, screwed, Shaking protection Environmental characteristics Climatic perating temperature min.	Mechanical data Mounting data	
Environmental characteristics Climatic perating temperature min.		inserted screwed Shaking protection
perating temperature min25 °C perating temperature max. 85 °C diditional condition temperature range depending on cable quality mortant installation notes ote on strain relief Protect the connectors by suitable measures from mechanical loads, e.g. by the usage of cable ties. Attention: Observe the permissible bending radii when laying cables, as the IP protection class can be endangered by excessive bending forces. Conformity roduct standard DIN EN 61076-2-101 (M12) Installation Cable ire arrangement brown, black, blue able identification 253 able identification 250 able identification gray gree of Certificate during forces. URus mount stranding 1 1 tranding 3 wires twisted ire arrangement brown, black, blue able weight 29,7 g/m tateral jacket PUR hore hardness jacket 59 ± 3 Shore D readom from ingredients (jacket) lead-free, cadmium-free, CFC-free, halogen-free, silicone-free utter-diameter (jacket) 1,25 mm utter diameter (jacket) 2.5 mm utter diameter tolerance core insulation 1,25 mm utter diameter freeness wire insulation 1,25 mm utter diameter of single wire 0,11 mm onductor crossection (wire) 0,34 mm²		**
perating temperature max. 85 °C diditional condition temperature range depending on cable quality mportant installation notes oble on bending radius Protect the connectors by suitable measures from mechanical loads, e.g. by the usage of cable ties. Attention: Observe the permissible bending radii when laying cables, as the IP protection class can be endangered by excessive bending forces. Conformity Conditional Cable ire arrangement brown, black, blue able Identification 253 able IType 5 cacket Color gray ype of Cartificate cURus mount stranding 1 rearrangement brown, black, blue able weigh 29,7 g/m able weigh 29,7 g/m able weigh 29,7 g/m able weigh 29,7 g/m able weigh 19,8 Shore D readom from ingredients (jacket) lead-free, cadmium-free, CFC-free, halogen-free, silicone-free uter-diancer (jacket) 1,25 mm uter diameter (jacket) 1,25 mm uter diameter folerance core insulation 1,25 mm uter diameter of single wires 0,11 mm onductor crosssection (wire) 0,34 mm²		
depending on cable quality mportant installation notes ote on strain relief Protect the connectors by suitable measures from mechanical loads, e.g. by the usage of cable ties. Attention: Observe the permissible bending radii when laying cables, as the IP protection class can be endangered by excessive bending forces. Conformity roduct standard DIN EN 61076-2-101 (M12) material rice arrangement brown, black, blue able identification 253 able Type 5 scket Color gray yge of Certificate cURus mount stranding 1 tranding 3 wires twisted tre arrangement brown, black, blue able weigh 29,7 g/m aterial jacket PUR hore hardness jacket 58 ± 3 Shore D lead-free, cadmium-free, CFC-free, halogen-free, silicone-free uter-diameter (isukation PP mount wires 3 uter diameter forestance core insulation 1,25 mm uter diameter tolerance core insulation 1,25 mm uter diameter forestance core insulation 1,25 mm uter diameter tolerance core insulation 1,25 mm uter diameter forestance core insulation 1,25 mm uter diameter forestance core insulation 1,25 mm uter diameter sinulation 1,25 mm diameter of sinulation 1,25 mm	Operating temperature min.	
protrant installation notes one on strain relief Protect the connectors by sultable measures from mechanical loads, e.g. by the usage of cable ties. Attention: Observe the permissible bending radii when laying cables, as the IP protection class can be endangered by excessive bending forces. Pontormity roduct standard DIN EN 61076-2-101 (M12) Installation Cable Ire arrangement Ire a		
ote on strain relief Protect the connectors by suitable measures from mechanical loads, e.g. by the usage of cable ties. Attention: Observe the permissible bending radii when laying cables, as the IP protection class can be endangered by excessive bending forces. DIN EN 61076-2-101 (M12) Installation Cable Ire arrangement brown, black, blue able Identification 253 able IType 5 cacket Color gray ype of Certificate cuRus URUs Ire arrangement brown, black, blue able leying 1 avient branding 1 avient brown, black, blue able weigh 29.7 g/m attending 3 wires twisted Ire arrangement brown, black, blue able weigh 29.7 g/m attending 29.7 g/m attending 10.8 the strain of the s	Additional condition temperature range	depending on cable quality
Attention: Observe the permissible bending radii when laying cables, as the IP protection class can be endangered by excessive bending forces. Conformity Conduct standard DIN EN 61076-2-101 (M12) Installation Cable Ire arrangement Ire a	Important installation notes	
endangered by excessive bending forces. Conformity roduct standard DIN EN 61076-2-101 (M12) Installation Cable Ire arrangement brown, black, blue able identification 253 able Type 5 acket Color gray repe of Certificate cURus mount stranding 1 tranding 3 wires twisted Ire arrangement brown, black, blue able weigh 29,7 g/m atterial jacket PUR shore hardness jacket 58 ± 3 Shore D readom from ingredients (jacket) lead-free, cadmium-free, CFC-free, halogen-free, silicone-free uter-diameter (jacket) 1,25 mm uter diameter rolerance core insulation 1,25 mm uter diameter rolerance core insulation 1,25 mm uter diameter rolerance core insulation 1,25 mm uter diameter rolerance swire insulation 1,25 mm uter diameter rolerance swire insulation 1,25 mm uter diameter rolerance core insulation 1,25 mm uter diameter rolerance core insulation 1,25 mm uter diameter tolerance core insulation 1,25 mm uter diameter rolerance swire insulation 1,25 mm uter diameter rolerance swire insulation 1,25 mm uter diameter tolerance core insulation 1,25 mm uter diameter of single wires 1,25 mm diameter of single wires 1,25 mm diameter of single wires 1,25 mm	Note on strain relief	Protect the connectors by suitable measures from mechanical loads, e.g. by the usage of cable ties.
DIN EN 61076-2-101 (M12)	Note on bending radius	Attention: Observe the permissible bending radii when laying cables, as the IP protection class can be endangered by excessive bending forces.
ire arrangement brown, black, blue able identification 253 able Type 5 socket Color gray ype of Certificate cURus mount stranding 1 tranding 3 wires twisted ire arrangement brown, black, blue able weigth 29,7 g/m aterial jacket PUR hore hardness jacket 58 ± 3 Shore D seedom from ingredients (jacket) lead-free, cadmium-free, CFC-free, halogen-free, silicone-free uter-diameter (jacket) ± 5 % aterial wire insulation PP mount wires 3 uter diameter insulation 1,25 mm uter diameter tolerance core insulation 1,25 mm gredient freeness wire insulation 1,26 mm ponductor crosssection (wire) 0,34 mm² bonductor crosssection (wire) 0,34 mm²	Conformity	
brown, black, blue able identification able Type 5 acket Color gray ype of Certificate cuRus mount stranding 1 tranding 3 wires twisted tire arrangement brown, black, blue brown, black, blue brown, black, blue able weigh able weigh 29.7 g/m aterial jacket PUR hore hardness jacket 58 ± 3 Shore D reedom from ingredients (jacket) lead-free, cadmium-free, CFC-free, halogen-free, silicone-free uter-diameter (jacket) 25 wire aterial wire insulation PP mount wires 3 uter diameter insulation PP mount wires 3 uter diameter core insulation 1,25 mm uter diameter neades wire insulation 74 ± 3 Shore D gredient freeness wire insulation 74 ± 3 Shore D gredient freeness wire insulation predients wire insulation 74 ± 3 Shore D gredient freeness wire insulation predient freeness wire insulation 74 ± 3 Shore D gredient freeness wire insulation predient freeness wire insulation 74 ± 3 Shore D gredient freeness wire insulation predient freeness wire insulation 74 ± 3 Shore D gredient freeness wire insulation predient freeness wire insulation 74 ± 3 Shore D gredient freeness wire insulation 74 ± 3 Shore D gredient freeness wire insulation 74 ± 3 Shore D gredient freeness wire insulation 74 ± 3 Shore D gredient freeness wire insulation 125 mm 125 mm 125 mm 126 mm 127 mm 127 mm 128 mm 129 mm 129 mm 120 mm	Product standard	DIN EN 61076-2-101 (M12)
able identification 253 able Type 5 acket Color gray ype of Certificate cURus mount stranding 1 tranding 3 wires twisted ire arrangement brown, black, blue able weigth 29,7 g/m aterial jacket PUR hore hardness jacket 58 ± 3 Shore D recedom from ingredients (jacket) lead-free, cadmium-free, CFC-free, halogen-free, silicone-free uter-diameter (jacket) 4,3 mm olerance outer diameter (sheath) ± 5 % aterial wire insulation PP mount wires 3 uter diameter insulation 1,25 mm uter diameter tolerance core insulation 1,25 mm uter diameter tolerance core insulation 7 ± 3 Shore D gredient freeness wire insulation 74 ± 3 Shore D gredient freeness wire insulation 1ead-free, cadmium-free, CFC-free, halogen-free, silicone-free mount strands (wire) 42 iameter of single wires 0,1 mm onductor crosssection (wire) 0,34 mm²	Installation Cable	
able identification 253 able Type 5 acket Color gray ype of Certificate cURus mount stranding 1 tranding 3 wires twisted ire arrangement brown, black, blue able weigth 29,7 g/m aterial jacket PUR hore hardness jacket 58 ± 3 Shore D recedom from ingredients (jacket) lead-free, cadmium-free, CFC-free, halogen-free, silicone-free uter-diameter (jacket) 4,3 mm olerance outer diameter (sheath) ± 5 % aterial wire insulation PP mount wires 3 uter diameter insulation 1,25 mm uter diameter tolerance core insulation 1,25 mm uter diameter tolerance core insulation 7 ± 3 Shore D gredient freeness wire insulation 74 ± 3 Shore D gredient freeness wire insulation 1ead-free, cadmium-free, CFC-free, halogen-free, silicone-free mount strands (wire) 42 iameter of single wires 0,1 mm onductor crosssection (wire) 0,34 mm²	wire arrangement	brown, black, blue
pe of Certificate cURus mount stranding 1 tranding 3 wires twisted brown, black, blue able weigth 29,7 g/m aterial jacket PUR brove hardness jacket 58 ± 3 Shore D teedom from ingredients (jacket) 4,3 mm clerance outer diameter (sheath) ± 5 % aterial wire insulation PP mount wires 3 uter diameter tolerance core insulation 1,25 mm uter diameter tolerance core insulation 74 ± 3 Shore D gredient freeness wire insulation lead-free, cadmium-free, CFC-free, halogen-free, silicone-free mount strands (wire) 42 fameter of single wires 0,14 mm onductor crosssection (wire) 0,34 mm²	Cable identification	
where of Certificate current stranding 1 tranding 3 wires twisted ire arrangement brown, black, blue able weigth 29,7 g/m aterial jacket PUR hore hardness jacket 58 ± 3 Shore D reedom from ingredients (jacket) lead-free, cadmium-free, CFC-free, halogen-free, silicone-free uter-diameter (jacket) ± 5 % aterial wire insulation PP mount wires 3 uter diameter insulation 1,25 mm uter diameter tolerance core insulation ± 5 % hore hardness wire insulation 1,4 ± 3 Shore D gredient freeness wire insulation 1 lead-free, cadmium-free, CFC-free, halogen-free, silicone-free mount strands (wire) 42 iameter of single wires 0,14 mm onductor crosssection (wire) 0,34 mm²	Cable Type	5
recount stranding 1 tranding 3 wires twisted ire arrangement brown, black, blue able weigth 29,7 g/m aterial jacket PUR hore hardness jacket 58 ± 3 Shore D recedom from ingredients (jacket) lead-free, cadmium-free, CFC-free, halogen-free, silicone-free uter-diameter (jacket) ± 5 % aterial wire insulation PP mount wires 3 uter diameter insulation 1,25 mm uter diameter tolerance core insulation ± 5 % hore hardness wire insulation 74 ± 3 Shore D gredient freeness wire insulation lead-free, cadmium-free, CFC-free, halogen-free, silicone-free mount strands (wire) 42 iameter of single wires 0,1 mm onductor crosssection (wire) 0,34 mm²	Jacket Color	gray
recount stranding 1 tranding 3 wires twisted ire arrangement brown, black, blue able weigth 29,7 g/m aterial jacket PUR hore hardness jacket 58 ± 3 Shore D recedom from ingredients (jacket) lead-free, cadmium-free, CFC-free, halogen-free, silicone-free uter-diameter (jacket) ± 5 % aterial wire insulation PP mount wires 3 uter diameter insulation 1,25 mm uter diameter tolerance core insulation ± 5 % hore hardness wire insulation 74 ± 3 Shore D gredient freeness wire insulation lead-free, cadmium-free, CFC-free, halogen-free, silicone-free mount strands (wire) 42 iameter of single wires 0,1 mm onductor crosssection (wire) 0,34 mm²	Type of Certificate	
brown, black, blue able weigth 29,7 g/m aterial jacket PUR hore hardness jacket 58 ± 3 Shore D reedom from ingredients (jacket) lead-free, cadmium-free, CFC-free, halogen-free, silicone-free uter-diameter (jacket) ± 5 % aterial wire insulation PP mount wires 3 uter diameter insulation 1,25 mm uter diameter tolerance core insulation 74 ± 3 Shore D gredient freeness wire insulation lead-free, cadmium-free, CFC-free, halogen-free, silicone-free mount strands (wire) 42 iameter of single wires 0,34 mm²	Amount stranding	1
able weigth 29,7 g/m aterial jacket PUR hore hardness jacket 58 ± 3 Shore D reedom from ingredients (jacket) lead-free, cadmium-free, CFC-free, halogen-free uter-diameter (jacket) 4,3 mm blerance outer diameter (sheath) ± 5 % aterial wire insulation PP mount wires 3 uter diameter insulation 1,25 mm uter diameter tolerance core insulation the hardness wire insulation 74 ± 3 Shore D gredient freeness wire insulation lead-free, cadmium-free, CFC-free, halogen-free, silicone-free mount strands (wire) 42 iameter of single wires 0,1 mm onductor crosssection (wire) 0,34 mm²	Stranding	3 wires twisted
aterial jacket PUR hore hardness jacket 58 ± 3 Shore D reedom from ingredients (jacket) lead-free, cadmium-free, CFC-free, halogen-free, silicone-free uter-diameter (jacket) 4,3 mm colerance outer diameter (sheath) ± 5 % aterial wire insulation PP mount wires 3 uter diameter insulation 1,25 mm uter diameter tolerance core insulation ± 5 % hore hardness wire insulation ± 5 % hore hardness wire insulation 74 ± 3 Shore D gredient freeness wire insulation lead-free, cadmium-free, CFC-free, halogen-free, silicone-free mount strands (wire) 42 iameter of single wires 0,1 mm onductor crosssection (wire) 0,34 mm²	wire arrangement	brown, black, blue
hore hardness jacket 58 ± 3 Shore D reedom from ingredients (jacket) lead-free, cadmium-free, CFC-free, halogen-free, silicone-free uter-diameter (jacket) 4,3 mm blerance outer diameter (sheath) ± 5 % aterial wire insulation PP mount wires 3 uter diameter insulation 1,25 mm uter diameter tolerance core insulation ± 5 % hore hardness wire insulation 74 ± 3 Shore D gredient freeness wire insulation lead-free, cadmium-free, CFC-free, halogen-free, silicone-free mount strands (wire) 42 iameter of single wires 0,1 mm onductor crosssection (wire) 0,34 mm²	Cable weigth	29,7 g/m
lead-free, cadmium-free, CFC-free, halogen-free uter-diameter (jacket) 4,3 mm blerance outer diameter (sheath) ± 5 % aterial wire insulation PP mount wires 3 uter diameter insulation 1,25 mm uter diameter tolerance core insulation 4± 3 Shore D gredient freeness wire insulation padd-free, cadmium-free, CFC-free, halogen-free, silicone-free mount strands (wire) 42 inameter of single wires 0,1 mm onductor crosssection (wire) 0,34 mm²	Material jacket	PUR
uter-diameter (jacket) derance outer diameter (sheath) terial wire insulation PP mount wires 3 uter diameter insulation 1,25 mm uter diameter tolerance core insulation thore hardness wire insulation gredient freeness wire insulation freeness wire insulation gredient freeness wire insulation pedd-free, cadmium-free, CFC-free, halogen-free, silicone-free mount strands (wire) ameter of single wires 0,1 mm onductor crosssection (wire) 0,34 mm²	Shore hardness jacket	58 ± 3 Shore D
blerance outer diameter (sheath) ± 5 % aterial wire insulation PP mount wires 3 uter diameter insulation 1,25 mm uter diameter tolerance core insulation ± 5 % hore hardness wire insulation 74 ± 3 Shore D gredient freeness wire insulation lead-free, cadmium-free, CFC-free, halogen-free mount strands (wire) 42 iameter of single wires 0,1 mm onductor crosssection (wire) 0,34 mm²	Freedom from ingredients (jacket)	lead-free, cadmium-free, CFC-free, halogen-free, silicone-free
aterial wire insulation PP mount wires 3 uter diameter insulation 1,25 mm uter diameter tolerance core insulation ± 5 % hore hardness wire insulation 74 ± 3 Shore D gredient freeness wire insulation lead-free, cadmium-free, CFC-free, halogen-free silicone-free mount strands (wire) 42 iameter of single wires 0,1 mm onductor crosssection (wire) 0,34 mm²	Outer-diameter (jacket)	4,3 mm
ter diameter insulation 1,25 mm uter diameter tolerance core insulation ± 5 % hore hardness wire insulation 74 ± 3 Shore D gredient freeness wire insulation lead-free, cadmium-free, CFC-free, halogen-free silicone-free mount strands (wire) 42 iameter of single wires 0,1 mm onductor crosssection (wire) 0,34 mm²	Tolerance outer diameter (sheath)	±5%
uter diameter insulation 1,25 mm uter diameter tolerance core insulation ± 5 % hore hardness wire insulation 74 ± 3 Shore D gredient freeness wire insulation lead-free, cadmium-free, CFC-free, halogen-free, silicone-free mount strands (wire) 42 iameter of single wires 0,1 mm onductor crosssection (wire) 0,34 mm²	Material wire insulation	PP
uter diameter tolerance core insulation ± 5 % hore hardness wire insulation 74 ± 3 Shore D gredient freeness wire insulation lead-free, cadmium-free, CFC-free, halogen-free, silicone-free mount strands (wire) 42 iameter of single wires 0,1 mm onductor crosssection (wire) 0,34 mm²	Amount wires	3
hore hardness wire insulation 74 ± 3 Shore D gredient freeness wire insulation lead-free, cadmium-free, CFC-free, halogen-free, silicone-free mount strands (wire) 42 iameter of single wires 0,1 mm onductor crosssection (wire) 0,34 mm²	Outer diameter insulation	· · · · · · · · · · · · · · · · · · ·
gredient freeness wire insulation lead-free, cadmium-free, CFC-free, halogen-free, silicone-free mount strands (wire) 42 iameter of single wires 0,1 mm onductor crosssection (wire) 0,34 mm²	Outer diameter tolerance core insulation	
mount strands (wire) 42 iameter of single wires 0,1 mm onductor crosssection (wire) 0,34 mm ²	Shore hardness wire insulation	74 ± 3 Shore D
iameter of single wires 0,1 mm onductor crosssection (wire) 0,34 mm ²	Ingredient freeness wire insulation	-
onductor crosssection (wire) 0,34 mm ²	Amount strands (wire)	42
	Diameter of single wires	0,1 mm
aterial conductor wire Stranded copper wire, bare	Conductor crosssection (wire)	·
	Material conductor wire	Stranded copper wire, bare



stay connected

Conductor type (wire)	strand class 6
Nominal voltage AC max.	300 V
Current load capacity (standard)	to DIN VDE 0298-4
Current load capacity min. wire	6 A
Electrical resistance line constant wire	60 Ω/km @ 20 °C
AC withstand voltage (wire - wire)	2,5 kV @ 60 s
Power frequency withstand voltage (wire - jacket)	2,5 kV @ 60 s
Min. operating temperature (static)	-40 °C
Max. operating temperature (fixed)	80 °C / 90 °C @ 10000 h Operation
Operating temperature min. (dynamic)	-25 °C
Operating temperature max. (dynamic)	80 °C / 90 °C @ 10000 h Operation
Flame resistance	UL 1581 § 1090 IEC 60332-2-2 UL 1581 § 1100 FT2
chemical resistance	Good, application-related testing
Gasoline resistance	Good, application-related testing
Oil resistance	DIN EN 60811-404 Good, application-related testing
Bending radius (fixed)	5 x Outer diameter
Bending radius (dynamic)	10 x Outer diameter
No. of bending cycles (C-track)	10 Mio. @ 25 °C
Traversing distance (C-track)	5 m @ 25 °C horizontal
Travel speed (C-track)	3,3 m/s @ 25 °C
No. of torsion cycles	1 Mio.
Torsion stress	± 360 °/m
Torsion speed	35 cycles/min