

## M12 male 0° / M8 female 0° A-cod.

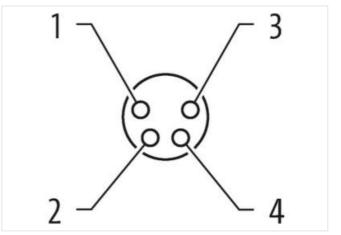
PVC 4x0.25 gy UL/CSA 3.5m

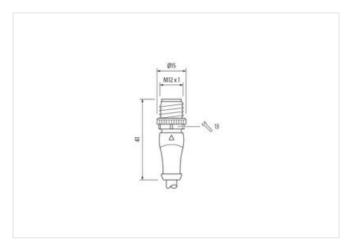
Male straight – female straight M12 – M8, 4-pole Art-No. 7005 - M12/M8 Lite - (plastic hexagonal screw) on request with cable sleeves Plastic housings with good resistance against chemicals and oils. The resistance to aggressive media should be individually tested for your application. Further details on request. Further cable lengths on request.

## Link to Product





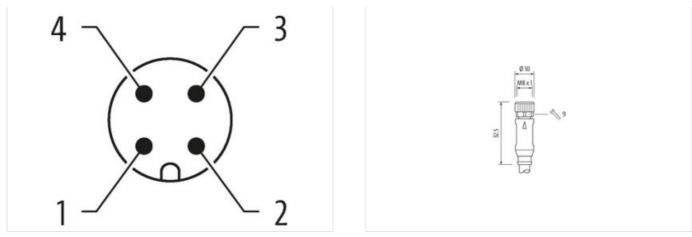






The information in this Product-PDF has been compiled with the utmost care. Liability for the correctness completeness and topicality of the information is restricted to gross negligence. Version: 2024-06-26





Product may differ from Image



Cable length	3,5 m
Side 1	
Tightening torque	0,6 Nm
Mounting method	inserted, screwed
Family construction form	M12
Thread	M12 x 1
suitable for corrugated tube (internal Ø)	10 mm
Gender	male
Cable outlet	straight
Coding	A
Material contact	Copper alloy
Material	PUR
No. of poles	4
Width across flats	SW13
Degree of protection (EN IEC 60529)	IP65, IP66K, IP67
Side 2	
Tightening torque	0,4 Nm
Mounting method	inserted, screwed
Family construction form	M8
Thread	M8 x 1
Gender	female
suitable for corrugated tube (internal $\emptyset$ )	6,5 mm
Cable outlet	straight
Coding	A
Material contact	Copper alloy
Material	PUR
No. of poles	4
Width across flats	SW9
Degree of protection (EN IEC 60529)	IP65, IP66K, IP67
Commercial data	
ECLASS-6.0	27279218
ECLASS-7.0	27279218
ECLASS-8.0	27279218

The information in this Product-PDF has been compiled with the utmost care. Liability for the correctness completeness and topicality of the information is restricted to gross negligence. Version: 2024-06-26



ECLASS-9.0	27060311
ECLASS-10.1	27060311
ECLASS-11.1	27060311
ECLASS-12.0	27060311
ETIM-5.0	EC001855
customs tariff number	85444290
GTIN	4048879162418
Packaging unit	1
Electrical data   Supply	
Operating voltage AC max.	50 V
Operating voltage DC max.	60 V
Operating voltage AC (UL-listed)	30 V
Operating voltage DC (UL-listed)	30 V
Current operating per contact max.	4 A
Diagnostics	
Status indication LED	no
Device protection   Electrical	
Additional condition protection degree	inserted, screwed
Pollution Degree	3
Rated surge voltage	1,5 kV
Material group (IEC 60664-1)	
Mechanical data   Material data	
Coating locking	Nickeled
Coating of fitting	nickel plated
Material gasket	FKM
Locking material	Zinc die-casting
Material screw connection	Zinc die-casting
Mechanical data   Mounting data	
Mounting method	inserted, screwed, Shaking protection
Mounting method Environmental characteristics   Climatic	inserted, screwed, Shaking protection
Environmental characteristics   Climatic	
Environmental characteristics   Climatic Operating temperature min.	-25 °C
Environmental characteristics   Climatic Operating temperature min. Operating temperature max.	-25 °C 85 °C
Environmental characteristics   Climatic Operating temperature min. Operating temperature max. Additional condition temperature range	-25 °C
Environmental characteristics   Climatic Operating temperature min. Operating temperature max. Additional condition temperature range Important installation notes	-25 °C 85 °C depending on cable quality
Environmental characteristics   Climatic Operating temperature min. Operating temperature max. Additional condition temperature range	-25 °C 85 °C depending on cable quality Protect the connectors by suitable measures from mechanical loads, e.g. by the usage of cable ties.
Environmental characteristics   Climatic Operating temperature min. Operating temperature max. Additional condition temperature range Important installation notes	-25 °C 85 °C depending on cable quality
Environmental characteristics   Climatic Operating temperature min. Operating temperature max. Additional condition temperature range Important installation notes Note on strain relief	-25 °C 85 °C depending on cable quality Protect the connectors by suitable measures from mechanical loads, e.g. by the usage of cable ties. Attention: Observe the permissible bending radii when laying cables, as the IP protection class can be
Environmental characteristics   Climatic Operating temperature min. Operating temperature max. Additional condition temperature range Important installation notes Note on strain relief Note on bending radius	-25 °C 85 °C depending on cable quality Protect the connectors by suitable measures from mechanical loads, e.g. by the usage of cable ties. Attention: Observe the permissible bending radii when laying cables, as the IP protection class can be
Environmental characteristics   Climatic Operating temperature min. Operating temperature max. Additional condition temperature range Important installation notes Note on strain relief Note on bending radius Conformity	-25 °C 85 °C depending on cable quality Protect the connectors by suitable measures from mechanical loads, e.g. by the usage of cable ties. Attention: Observe the permissible bending radii when laying cables, as the IP protection class can be endangered by excessive bending forces.
Environmental characteristics   Climatic Operating temperature min. Operating temperature max. Additional condition temperature range Important installation notes Note on strain relief Note on bending radius Conformity Product standard	-25 °C 85 °C depending on cable quality Protect the connectors by suitable measures from mechanical loads, e.g. by the usage of cable ties. Attention: Observe the permissible bending radii when laying cables, as the IP protection class can be endangered by excessive bending forces.
Environmental characteristics   Climatic Operating temperature min. Operating temperature max. Additional condition temperature range Important installation notes Note on strain relief Note on bending radius Conformity Product standard Installation   Cable	-25 °C 85 °C depending on cable quality Protect the connectors by suitable measures from mechanical loads, e.g. by the usage of cable ties. Attention: Observe the permissible bending radii when laying cables, as the IP protection class can be endangered by excessive bending forces. DIN EN 61076-2-101 (M12), DIN EN 61076-2-104 (M8)
Environmental characteristics   Climatic Operating temperature min. Operating temperature max. Additional condition temperature range Important installation notes Note on strain relief Note on bending radius Conformity Product standard Installation   Cable wire arrangement	-25 °C 85 °C depending on cable quality Protect the connectors by suitable measures from mechanical loads, e.g. by the usage of cable ties. Attention: Observe the permissible bending radii when laying cables, as the IP protection class can be endangered by excessive bending forces. DIN EN 61076-2-101 (M12), DIN EN 61076-2-104 (M8) brown, black, blue, white
Environmental characteristics   Climatic Operating temperature min. Operating temperature max. Additional condition temperature range Important installation notes Note on strain relief Note on bending radius Conformity Product standard Installation   Cable wire arrangement Cable identification	-25 °C 85 °C depending on cable quality Protect the connectors by suitable measures from mechanical loads, e.g. by the usage of cable ties. Attention: Observe the permissible bending radii when laying cables, as the IP protection class can be endangered by excessive bending forces. DIN EN 61076-2-101 (M12), DIN EN 61076-2-104 (M8) brown, black, blue, white 211
Environmental characteristics   Climatic Operating temperature min. Operating temperature max. Additional condition temperature range Important installation notes Note on strain relief Note on bending radius Conformity Product standard Installation   Cable wire arrangement Cable identification Cable Type	-25 °C 85 °C depending on cable quality Protect the connectors by suitable measures from mechanical loads, e.g. by the usage of cable ties. Attention: Observe the permissible bending radii when laying cables, as the IP protection class can be endangered by excessive bending forces. DIN EN 61076-2-101 (M12), DIN EN 61076-2-104 (M8) brown, black, blue, white 211 1
Environmental characteristics   Climatic Operating temperature min. Operating temperature max. Additional condition temperature range Important installation notes Note on strain relief Note on bending radius Conformity Product standard Installation   Cable wire arrangement Cable identification Cable Type Jacket Color	-25 °C 85 °C depending on cable quality Protect the connectors by suitable measures from mechanical loads, e.g. by the usage of cable ties. Attention: Observe the permissible bending radii when laying cables, as the IP protection class can be endangered by excessive bending forces. DIN EN 61076-2-101 (M12), DIN EN 61076-2-104 (M8) brown, black, blue, white 211 1 gray
Environmental characteristics   Climatic Operating temperature min. Operating temperature max. Additional condition temperature range Important installation notes Note on strain relief Note on bending radius Conformity Product standard Installation   Cable wire arrangement Cable identification Cable Type Jacket Color Type of Certificate	-25 °C 85 °C depending on cable quality Protect the connectors by suitable measures from mechanical loads, e.g. by the usage of cable ties. Attention: Observe the permissible bending radii when laying cables, as the IP protection class can be endangered by excessive bending forces. DIN EN 61076-2-101 (M12), DIN EN 61076-2-104 (M8) brown, black, blue, white 211 1 gray cURus
Environmental characteristics   Climatic Operating temperature min. Operating temperature max. Additional condition temperature range Important installation notes Note on strain relief Note on bending radius Conformity Product standard Installation   Cable wire arrangement Cable identification Cable Type Jacket Color Type of Certificate Amount stranding	-25 °C 85 °C depending on cable quality Protect the connectors by suitable measures from mechanical loads, e.g. by the usage of cable ties. Attention: Observe the permissible bending radii when laying cables, as the IP protection class can be endangered by excessive bending forces. DIN EN 61076-2-101 (M12), DIN EN 61076-2-104 (M8) brown, black, blue, white 211 1 gray cURus 1
Environmental characteristics   Climatic Operating temperature min. Operating temperature max. Additional condition temperature range Important installation notes Note on strain relief Note on bending radius Conformity Product standard Installation   Cable wire arrangement Cable identification Cable Type Jacket Color Type of Certificate Amount stranding Stranding	-25 °C 85 °C depending on cable quality Protect the connectors by suitable measures from mechanical loads, e.g. by the usage of cable ties. Attention: Observe the permissible bending radii when laying cables, as the IP protection class can be endangered by excessive bending forces. DIN EN 61076-2-101 (M12), DIN EN 61076-2-104 (M8) brown, black, blue, white 211 1 gray cURus 1 4 wires twisted
Environmental characteristics   Climatic Operating temperature min. Operating temperature max. Additional condition temperature range Important installation notes Note on strain relief Note on bending radius Conformity Product standard Installation   Cable wire arrangement Cable identification Cable Type Jacket Color Type of Certificate Amount stranding Stranding wire arrangement	-25 °C 85 °C depending on cable quality Protect the connectors by suitable measures from mechanical loads, e.g. by the usage of cable ties. Attention: Observe the permissible bending radii when laying cables, as the IP protection class can be endangered by excessive bending forces. DIN EN 61076-2-101 (M12), DIN EN 61076-2-104 (M8) brown, black, blue, white 211 1 gray cURus 1 4 wires twisted brown, black, blue, white

The information in this Product-PDF has been compiled with the utmost care. Liability for the correctness completeness and topicality of the information is restricted to gross negligence. Version: 2024-06-26



Freedom from ingredients (jacket)	lead-free, cadmium-free, CFC-free, silicone-free
Outer-diameter (jacket)	4,8 mm
Tolerance outer diameter (sheath)	±5%
Material wire insulation	PVC
Amount wires	4
Outer diameter insulation	1,25 mm
Outer diameter tolerance core insulation	±5%
Shore hardness wire insulation	45 ± 5 Shore D
Material properties wire insulation	good machinability
Ingredient freeness wire insulation	lead-free, cadmium-free, CFC-free, silicone-free
Amount strands (wire)	14
Diameter of single wires	0,15 mm
Conductor crosssection (wire)	0,25 mm <sup>2</sup>
Material conductor wire	Stranded copper wire, bare
Conductor type (wire)	Strand class 5
Nominal voltage AC max.	300 V
Current load capacity (standard)	to DIN VDE 0298-4
Current load capacity min. wire	3,6 A
Electrical resistance line constant wire	79 Ω/km @ 20 °C
AC withstand voltage (wire - wire)	2 kV @ 60 s
Power frequency withstand voltage (wire - jacket)	2 kV @ 60 s
Min. operating temperature (static)	-30 °C
Max. operating temperature (fixed)	80 °C
Operating temperature min. (dynamic)	-5 °C
Operating temperature max. (dynamic)	80 °C
Flame resistance	IEC 60332-2-2   UL 1581 § 1090   UL 1581 § 1100 FT2
chemical resistance	Good, application-related testing
Gasoline resistance	Good, application-related testing
Oil resistance	Good, application-related testing   DIN EN 60811-404
Bending radius (fixed)	5 x Outer diameter
Bending radius (dynamic)	10 x Outer diameter

The information in this Product-PDF has been compiled with the utmost care. Liability for the correctness completeness and topicality of the information is restricted to gross negligence. Version: 2024-06-26