

## M12 male 0° A-cod. / MSUD valve plug A-18mm

PVC 3x0.75 bk 6m

Form A (18 mm) – M12, male straight 24 V AC ±20% / DC ±25% LED and suppression Bridged PE A-coded

Further cable lengths on request.

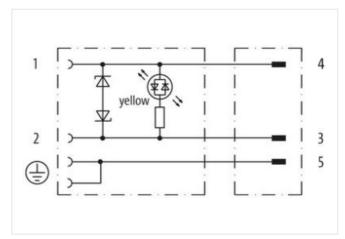
Plastic housings with good resistance against chemicals and oils.

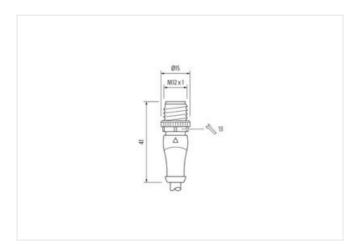
The resistance to aggressive media should be individually tested for your application. Further details on request.

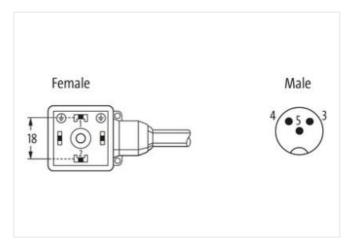
## **Link to Product**

## Illustration



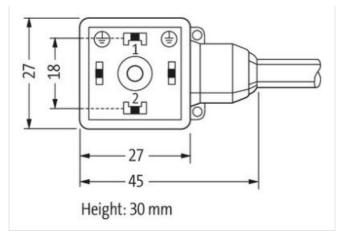








stay connected



Product may differ from Image







|   | •             |
|---|---------------|
| Cable length                              | 6 m           |
| Side 1                                    |               |
| Tightening torque                         | 0,4 Nm        |
| Family construction form                  | M12           |
| Thread                                    | M3            |
| suitable for corrugated tube (internal Ø) | 10 mm         |
| Material                                  | PUR           |
| Width across flats                        | SW13          |
| Degree of protection (EN IEC 60529)       | IP67          |
| Side 2                                    |               |
| Tightening torque                         | 0,6 Nm        |
| Thread                                    | M12 x 1       |
| Material                                  | PBT           |
| Degree of protection (EN IEC 60529)       | IP67          |
| Commercial data                           |               |
| ECLASS-6.0                                | 27279218      |
| ECLASS-7.0                                | 27279218      |
| ECLASS-8.0                                | 27279218      |
| ECLASS-9.0                                | 27060311      |
| ECLASS-10.1                               | 27060312      |
| ECLASS-11.1                               | 27060312      |
| ECLASS-12.0                               | 27060312      |
| ETIM-5.0                                  | EC001855      |
| customs tariff number                     | 85444290      |
| GTIN                                      | 4048879471497 |
| Packaging unit                            | 1             |
| Electrical data                           |               |
| Drop-out delay time max.                  | 20 ms         |
| Electrical data   Supply                  |               |
| Operating voltage AC                      | 24 V          |
| Operating voltage AC min.                 | 19,2 V        |
| Operating voltage AC max.                 | 28,8 V        |
|   |               |

The information in this Product-PDF has been compiled with the utmost care. Liability for the correctness completeness and topicality of the information is restricted to gross negligence. Version: 2024-06-22



stay connected

| Operating voltage DC   | 24 V   |
|--|--|
| Operating voltage DC min.  | 18 V   |
| Operating voltage DC max.  | 30 V   |
| Cut-off peak voltage max.  | 55 V   |
| Current operating per contact max.   | 4 A  |
| Current consumption max.   | 15 mA  |
| Diagnostics  | ·····  |
|  |  |
| Status indication LED  | yellow   |
| Device protection   Electrical   |  |
| Additional condition protection degree   | inserted, screwed  |
| Pollution Degree   | 3  |
| Rated surge voltage  | 0,8 kV   |
| Material group (IEC 60664-1)   | I  |
| Mechanical data   Material data  |  |
| Coating locking  | Nickeled   |
| Color housing  | black  |
| Material gasket  | PUR  |
| Material housing   | Plastic  |
| Locking material   | Zinc die-casting   |
| Mechanical data   Mounting data  |  |
| Mounting method  | inserted, screwed  |
| Environmental characteristics   Climatic   | ·  |
| Operating temperature min.   | -25 °C   |
| Operating temperature max.   | 85 °C  |
| Additional condition temperature range   | depending on cable quality   |
|  | depending on cable quality   |
| Important installation notes   |  |
| Note on strain relief  | Protect the connectors by suitable measures from mechanical loads, e.g. by the usage of cable ties.  |
| Note on bending radius   | <b>Attention:</b> Observe the permissible bending radii when laying cables, as the IP protection class can be endangered by excessive bending forces.  |
| Installation   Cable   |  |
| wire arrangement   | black 1, black 2, green-yellow   |
| Cable identification   | 616  |
| Cable Type   | 1  |
| Printing color of wire insulation  | white (isolation black)  |
| Jacket Color   |  |
|  | black  |
| Amount stranding   | black 1  |
|  |  |
| Amount stranding   | 1  |
| Amount stranding Stranding   | 1 3 wires twisted  |
| Amount stranding Stranding wire arrangement  | 1 3 wires twisted black 1, black 2, green-yellow   |
| Amount stranding Stranding wire arrangement Cable weigth   | 1 3 wires twisted black 1, black 2, green-yellow 61,6 g/m  |
| Amount stranding Stranding wire arrangement Cable weigth Material jacket   | 1 3 wires twisted black 1, black 2, green-yellow 61,6 g/m PVC  |
| Amount stranding Stranding wire arrangement Cable weigth Material jacket Shore hardness jacket   | 1 3 wires twisted black 1, black 2, green-yellow 61,6 g/m PVC 80 ± 5 Shore A   |
| Amount stranding Stranding wire arrangement Cable weigth Material jacket Shore hardness jacket Freedom from ingredients (jacket)   | 1 3 wires twisted black 1, black 2, green-yellow 61,6 g/m PVC 80 ± 5 Shore A lead-free, cadmium-free, CFC-free, silicone-free  |
| Amount stranding Stranding wire arrangement Cable weigth Material jacket Shore hardness jacket Freedom from ingredients (jacket) Outer-diameter (jacket)   | 1 3 wires twisted black 1, black 2, green-yellow 61,6 g/m PVC 80 ± 5 Shore A lead-free, cadmium-free, CFC-free, silicone-free 5,9 mm   |
| Amount stranding Stranding wire arrangement Cable weigth Material jacket Shore hardness jacket Freedom from ingredients (jacket) Outer-diameter (jacket) Tolerance outer diameter (sheath)   | 1 3 wires twisted black 1, black 2, green-yellow 61,6 g/m PVC 80 ± 5 Shore A lead-free, cadmium-free, CFC-free, silicone-free 5,9 mm ± 5 %   |
| Amount stranding Stranding wire arrangement Cable weigth Material jacket Shore hardness jacket Freedom from ingredients (jacket) Outer-diameter (jacket) Tolerance outer diameter (sheath) Material wire insulation  | 1 3 wires twisted black 1, black 2, green-yellow 61,6 g/m PVC 80 ± 5 Shore A lead-free, cadmium-free, CFC-free, silicone-free 5,9 mm ± 5 % PVC   |
| Amount stranding Stranding wire arrangement Cable weigth Material jacket Shore hardness jacket Freedom from ingredients (jacket) Outer-diameter (jacket) Tolerance outer diameter (sheath) Material wire insulation Amount wires   | 1 3 wires twisted black 1, black 2, green-yellow 61,6 g/m PVC 80 ± 5 Shore A lead-free, cadmium-free, CFC-free, silicone-free 5,9 mm ± 5 % PVC 3   |
| Amount stranding  Stranding wire arrangement  Cable weigth  Material jacket  Shore hardness jacket  Freedom from ingredients (jacket)  Outer-diameter (jacket)  Tolerance outer diameter (sheath)  Material wire insulation  Amount wires  Outer diameter insulation   | 1 3 wires twisted black 1, black 2, green-yellow 61,6 g/m PVC 80 ± 5 Shore A lead-free, cadmium-free, CFC-free, silicone-free 5,9 mm ± 5 % PVC 3 1,8 mm  |
| Amount stranding Stranding wire arrangement Cable weigth Material jacket Shore hardness jacket Freedom from ingredients (jacket) Outer-diameter (jacket) Tolerance outer diameter (sheath) Material wire insulation Amount wires Outer diameter insulation Outer diameter tolerance core insulation  | 1 3 wires twisted black 1, black 2, green-yellow 61,6 g/m PVC 80 ± 5 Shore A lead-free, cadmium-free, CFC-free, silicone-free 5,9 mm ± 5 % PVC 3 1,8 mm ± 5 %  |
| Amount stranding Stranding wire arrangement Cable weigth Material jacket Shore hardness jacket Freedom from ingredients (jacket) Outer-diameter (jacket) Tolerance outer diameter (sheath) Material wire insulation Amount wires Outer diameter insulation Outer diameter tolerance core insulation Shore hardness wire insulation Material properties wire insulation Ingredient freeness wire insulation | 1 3 wires twisted black 1, black 2, green-yellow 61,6 g/m PVC 80 ± 5 Shore A lead-free, cadmium-free, CFC-free, silicone-free 5,9 mm ± 5 % PVC 3 1,8 mm ± 5 % 43 ± 5 Shore D good machinability lead-free, cadmium-free, CFC-free, silicone-free |
| Amount stranding Stranding wire arrangement Cable weigth Material jacket Shore hardness jacket Freedom from ingredients (jacket) Outer-diameter (jacket) Tolerance outer diameter (sheath) Material wire insulation Amount wires Outer diameter insulation Outer diameter tolerance core insulation Shore hardness wire insulation Material properties wire insulation                                     | 1 3 wires twisted black 1, black 2, green-yellow 61,6 g/m PVC 80 ± 5 Shore A lead-free, cadmium-free, CFC-free, silicone-free 5,9 mm ± 5 % PVC 3 1,8 mm ± 5 % 43 ± 5 Shore D good machinability  |



| Amount strands (wire)                             | 24   |
|---|--|
| Diameter of single wires                          | 0,2 mm   |
| Conductor crosssection (wire)                     | 0,75 mm <sup>2</sup>                                 |
| Material conductor wire                           | Stranded copper wire, bare                           |
| Conductor type (wire)                             | Strand class 5                                       |
| Max. rated voltage (conductor - conductor)        | 500 V  |
| Max. rated voltage (conductor - ground)           | 300 V  |
| Current load capacity (standard)                  | to DIN VDE 0298-4                                    |
| Current load capacity min. wire                   | 12 A   |
| Electrical resistance line constant wire          | 26 Ω/km @ 20 °C                                      |
| AC withstand voltage (wire - wire)                | 3 kV @ 60 s  |
| Power frequency withstand voltage (wire - jacket) | 3 kV @ 60 s  |
| Min. operating temperature (static)               | -30 °C   |
| Max. operating temperature (fixed)                | 70 °C  |
| Operating temperature min. (dynamic)              | -5 °C  |
| Operating temperature max. (dynamic)              | 70 °C  |
| UV resistance                                     | DIN EN ISO 4892-2 A                                  |
| Flame resistance                                  | UL 1581 § 1100 FT2   IEC 60332-2-2   UL 1581 § 1090  |
| chemical resistance                               | Good, application-related testing                    |
| Gasoline resistance                               | Good, application-related testing                    |
| Oil resistance                                    | Good, application-related testing   DIN EN 60811-404 |
| Bending radius (fixed)                            | 5 x Outer diameter                                   |
| Bending radius (dynamic)                          | 10 x Outer diameter                                  |