

MSUD double valve A-18mm with cable

PVC 4x0.75 ye 5m

Art.No.: 7000-58021-0170500

Weight: 0.355 Country of origin: CZ

Model designation: MSKL3-016_150-KL3-017_5.0

Form A (18 mm) 24 V AC ±20% / DC ±25% LED and suppression Connection cable L = 150 mm Further cable lengths on request.

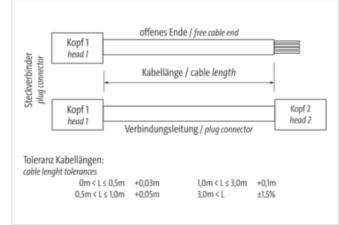
Plastic housings with good resistance against chemicals and oils.

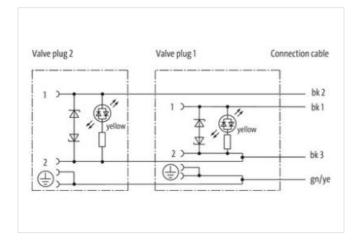
The resistance to aggressive media should be individually tested for your application. Further details on request.

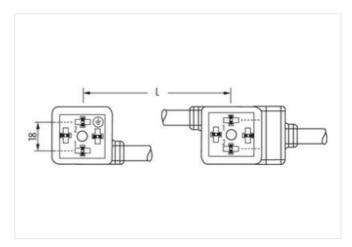
Link to Product

Illustration



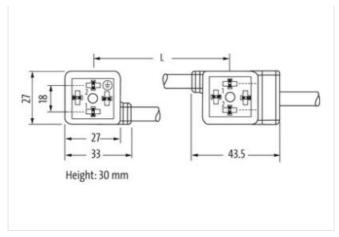








stay connected



Product may differ from Image



Cable length	5 m
Side 1	
Tightening torque	0,4 Nm
Thread	M3
Side 2	
Tightening torque	0,4 Nm
Thread	M3
Commercial data	
ECLASS-6.0	27279218
ECLASS-6.1	27279218
ECLASS-7.0	27279218
ECLASS-8.0	27279218
ECLASS-9.0	27060312
ECLASS-10.1	27060312
ECLASS-11.1	27060312
ECLASS-12.0	27060312
ETIM-5.0	EC001855
customs tariff number	85444290
customs tariff number	85444290
EAN	4048879137621
EAN	4048879137621
Packaging unit	1
Packaging unit	1
Electrical data	
Drop-out delay time max.	20 ms
Electrical data Supply	
Operating voltage AC	24 V
Operating voltage AC min.	19,2 V
Operating voltage AC max.	28,8 V
Operating voltage DC	24 V
Operating voltage DC min.	18 V
Operating voltage DC max.	30 V

The information in this Product-PDF has been compiled with the utmost care. Liability for the correctness completeness and topicality of the information is restricted to gross negligence. Version: 2025-09-15



stay connected

Device protection (Electrical Degree of	Cut-off peak voltage max.	55 V
Degree of protection (EN IEC 60529) PF67 Additional condition protection degree Inserted, screwed Additional condition protection degree Additional condition of the protection of the protec	Current operating per contact max.	4 A
Degree of protection (EN IEC 60529) PF67 Additional condition protection degree Inserted, screwed Additional condition protection degree Additional condition of the protection of the protec	Device protection Electrical	
Additional condition protection degree niserted, screwed Rated any evoltage 0,8 kV Mechanical data Material data Mechanical data Material data Mechanical data Municipal data Mun	•	IP67
Rated surge voltage 0.8 kV Mochanical data Material data Material polaries Color housing black Mounting method Environmental characteristics Climatic Coperating temperature min. 25 °C Operating temperature min. 25 °C Coperating temperatu	<u> </u>	
Mechanical data Material data Plastic Author Robusing Disease Nechanical data Mounting data Inserted, screwed Environmental characteristics Climital Common method Operating temperature min. 25 °C Operating temperature max. 65 °C Additional condition temperature range depending on cable quality Important installation notes Trated the connectors by suitable measures from mechanical loads, e.g. by the usage of cable ties. Note on banding radius Amenior Coberve the permissible bending radii when laying cables, as the IP protection class can be endangered by excessive bending forces. Installation (able Trated the connectors by suitable measures from mechanical loads, e.g. by the usage of cable ties. Note on banding radius Amenior Coberve the permissible bending radii when laying cables, as the IP protection class can be endangered by excessive bending forces. Installation (able Amenior Coberve the permissible bending radii when laying cables, as the IP protection class can be endangered by excessive bending forces. Installation (able of the permissible bending radii when laying cables, as the IP protection class can be endangered by excessive bending forces. Installation (able of the permissible bending radii when laying cables as the IP protection class can be endangered by excessive bending forces.	1 0	· · · · · · · · · · · · · · · · · · ·
Material housing black Color housing black Mechanical data Mounting data Mechanical data Mounting data Mounting method inserted, screwed Environmental characteristics (Climatic Operating temperature min25°C Operating temperature max85°C Additional condition temperature may. depending on cable quality Important installation notes Note on strain relief Protect the connectors by suitable measures from mechanical loads, e.g. by the usage of cable lies. Note on bending radius Attention: Observe the permissible bending radii when laying cables, as the IP protection class can be endangered by excessive bending forces. Installation Cable wire arrangement black 1, black 2, black 3, green-yellow Cable identification 017 Cable identification 017 Cable of Vive insulation with (isolation black) Jacked Color wire insulation with (isolation black) Jacked Color yellow Anount stranding 1 Stranding 4 wires twisted wire arrangement black 1, black 2, black 3, green-yellow Cable weight 81,4 g/m Alterial jacket PVC Shore hardness jacket PVC Shore hardness jacket PVC Shore hardness jacket 80 1.5 Shore A Freedom from ingradents (jacket) 6,5 mm Toterance outer diameter (sheath) 4.5 % Meterial wire insulation PVC Anount wires Anount wires Anount wires Candium properties were insulation within (solation black) Jacket color of wire insulation yellow (solation black) Jacket glacket 1 PVC Material properties were insulation placed from the insulation yellow (solation black) Jacket glacket 1 PVC Alter diameter (sheath) 4.5 % Material properties were insulation yellow (solation black) Jacket glacket 1 PVC Alter diameter (sheath) 4.5 % Material properties were insulation yellow (solation black) Jacket glacket 1 PVC Alter diameter (sheath) 4.5 Shore D Material properties were insulation yellow (solation black) Jacket glacket 1 PVC Anount wires Anoun		5,0 m
Machanical data Mounting data Mounting data Mounting method Inserted, screwed	·	
Mounting method Environmental characteristics Climatic Environmental characteristics Climatic Operating temperature min. -25 °C Operating temperature max85 °C Additional condition temperature range -85 °C Additional condition temperature range -85 °C Additional condition temperature range -80 °C Attention: Observe the permissible bending radii when laying cablies, as the IP protection class can be endangered by occassive bending forces. Installation Cable wire arrangement -80 black 1, black 2, black 3, green-yellow -80 °C black 1 black 1, black 2, black 3, green-yellow -80 °C black 1 observed by the insulation with (escilation black) -90 °C black 1, black 2, black 3, green-yellow -80 °C black 1, black 2,		*****
Mounting method inserted, screwed Environmental characteristics Climate Operating temperature min.		DIACK
Privironmental characteristics Climatic Special perspecture min. 25 °C	Mechanical data Mounting data	
Operating temperature min. 25 °C Operating temperature max. 85 °C Additional condition temperature max. 85 °C Additional condition temperature max. 85 °C Additional condition temperature max. 85 °C Note on strain relief Protect the connectors by suitable measures from mechanical loads, e.g. by the usage of cable ties. Note on banding radius Attention: Observe the permissible bending radii when laying cables, as the IP protection class can be endangered by excessive bending forces. Institution Cable wire arrangement black 1, black 2, black 3, green-yellow Cable (dentification 017 Cable (Type 1 Printing cotor of wire insulation white (isolation black) Amount stranding 1 Stranding 4 wires twisted Wires training 1 Stranding 4 wires twisted Waterial jacket PVC Shore hardness jacket 80 ± 5 Shore A Freedom from ingresients (jacket) lead-free, cadmium-free, CFC-free, silicone-free Outer-diameter (jackot) 5 % Material jacket swire insulation 43 ± 5 Shore D Material pool for wire insulation 43 ± 5 Shore D Material properties wire insulation 40 ± 5 Shore D Material properties wire insulation 40 ± 5 Shore D Material properties wire insulation 40 ± 5 Shore D Material properties wire insulation 40 ± 5 Shore D Material properties wire insulation 40 ± 5 Shore D Material properties wire insulation 40 ± 5 Shore D Material properties wire insulation 40 ± 5 Shore D Material properties wire insulation 40 ± 5 Shore D Material properties wire insulation 40 ± 5 Shore D Material properties wire insulation 40 ± 5 Shore D Material properties wire insulation 40 ± 5 Shore D Material properties wire insulation 40 ± 5 Shore D Material properties wire insulation 40 ± 5 Shore D Material properties wire insulation 40 ± 5 Shore D Material properties wire insulation 40 ± 5 Shore D Material properties wire insulation 40 ± 5 Shore D Material properties wire insulation 40 ± 5 Shore D Material properties wire insulation	Mounting method	inserted, screwed
Operating temperature max. 85 °C Additional condition temperature range depending on cable quality Important installation notes Note on stain relief Protect the connectors by suitable measures from mechanical loads, e.g., by the usage of cable ties. Note on bending radius Attention: Observe the permissible bending radii when laying cables, as the IP protection class can be endangered by excessive bending forces. Installation Cable Wire arrangement black 1, black 2, black 3, green-yellow Cable identification 017 Cable identification 017 Printing color of wire insulation white (isolation black) Jacket Color yellow 1 Stranding 1 Stranding 4 wires twisted Wire arrangement black 1, black 2, black 3, green-yellow Cable veight 81.4 g/m Material jacket PVC Shore hardness jacket 81.4 g/m Material jacket PVC Shore hardness jacket 80.1 5 Shore A Freedom from ingredients (jacket) 6.5 mm Tolerance outer diameter (spacket) 6.5 mm Tolerance outer diameter (spacket) 4 Material wire insulation PVC Material wire insulation 1.8 mm Outer diameter insulation 43 ± 5 Shore D Material products wire insulation white (isolation black) Insulatio	Environmental characteristics Climatic	
Additional condition temperature range depending on cable quality Important installation notes Note on strain relief Protect the connectors by suitable measures from mechanical loads, e.g., by the usage of cable ties. Attention: Observe the permissible bending radii when laying cables, as the IP protection class can be endangered by excessive bending forces. Installation Cable Write arrangement black 1, black 2, black 3, green-yellow Cable identification 017 Cable Type 1 Printing color of wire insulation white (isolation black) Amount stranding 1 Stranding 4 wires twisted Write arrangement black 1, black 2, black 3, green-yellow Cable weigh 81,4 g/m Material jacket PVC Shore hardness jacket 80 ± 5 Shore A Freedom from ingredients (jacket) least-free, cadmium-free, CFC-free, silicone-free Outer-diameter (jacket) 5.5 mm Tolerance outer diameter (shalth) ± 5 % Amount wires 4 Outer diameter insulation 1,8 mm Outer diameter insulation 1,8 mm Outer diameter insulation 43 ± 5 Shore D Material properties wire insulation least-free, cadmium-free, CFC-free, silicone-free Outer-diameter (sinsulation PVC Amount wires 4 Outer diameter insulation 1,8 mm Outer diameter insulation 1,8 mm Outer diameter insulation 43 ± 5 Shore D Material properties wire insulation least-free, cadmium-free, CFC-free, silicone-free Printing color of wire insulation white (isolation black) Amount strain (wire) 24 Dameter of single wires 0,2 mm Conductor roressection (wire) Stranded copper wire, bare Conductor type (wire) Stranded copper wire, bare Conductor type (wire) Stranded copper wire, bare Correct load capacity (standard) 50 DN VDE 0298-4	Operating temperature min.	-25 °C
Note on strain relief	Operating temperature max.	85 °C
Note on strain relief Protect the connectors by suitable measures from mechanical loads, e.g. by the usage of cable ties. Attention: Observe the permissible bending radii when laying cables, as the IP protection class can be endangered by excessive bending forces. Installation Cable wire arrangement black 1, black 2, black 3, green-yellow Cable identification 017 Cable Type 1 Printing color of wire insulation white (isolation black) Jacket Color yellow Amount stranding 1 Stranding 4 wires twisted wire arrangement black 1, black 2, black 3, green-yellow Cable weight 4 wires twisted wire arrangement black 1, black 2, black 3, green-yellow Cable weight 81,4 g/m Material jacket PVC Shore hardness jacket 80 ± 5 Shore A Freedom from ingredients (jacket) lead-free, cadmium-free, CFC-free, silicone-free Outer-diameter (jacket) 6,5 mm Collerance outer diameter (sheath) ± 5 % Material wire insulation PVC Amount wires 4 Outer diameter insulation 1,8 mm Outer diameter insulation 1,8 mm Outer diameter insulation 25 % Shore hardness wire insulation good machinability Ingredient freeness wire insulation lead-free, cadmium-free, CFC-free, silicone-free Printing color of wire insulation lead-free, cadmium-free, CFC-free, silicone-free Printing color of wire insulation lead-free, cadmium-free, CFC-free, silicone-free Printing color of wire insulation lead-free, cadmium-free, CFC-free, silicone-free Printing color of wire insulation lead-free, cadmium-free, CFC-free, silicone-free Printing color of wire insulation lead-free, cadmium-free, CFC-free, silicone-free Printing color of wire insulation lead-free, cadmium-free, CFC-free, silicone-free Printing color of wire insulation lead-free, cadmium-free, CFC-free, silicone-free Printing color of wire insulation lead-free, cadmium-free, CFC-free, silicone-free Printing color of wire insulation lead-free, cadmium-free, CFC-free, silicone-free Printing	Additional condition temperature range	depending on cable quality
Attention: Observe the permissible bending radii when laying cables, as the IP protection class can be endangered by excessive bending forces. Installation Cable wire arrangement black 1, black 2, black 3, green-yellow Cable identification 017 Cable Type 1 Printing color of wire insulation white (isolation black) Jacket Color yellow Amount stranding 1 Stranding 4 wires twisted wire arrangement black 1, black 2, black 3, green-yellow Cable weight 81.4 g/m Material jacket PVC Shore hardness jacket 80 ± 5 Shore A Freedom from ingredients (jacket) lead-free, cadmium-free, CFC-free, silicone-free Outer-diameter (jacket) ± 5 % Material wire insulation PVC Amount wires 4 Outer diameter insulation 1.8 mm Outer diameter insulation 1.8 mm Outer diameter insulation good machinability Ingredient freeness wire insulation good machinability Ingredient freeness wire insulation lead-free, cadmium-free, CFC-free, silicone-free Material properties wire insulation 43 ± 5 Shore D Material properties wire insulation good machinability Ingredient freeness wire insulation lead-free, cadmium-free, CFC-free, silicone-free Printing color of wire insulation white (isolation black) Amount strands (wire) 24 Diameter of single wires 0.2 mm Conductor crosssection (wire) O,75 mm² Material quotage (conductor wire Stranded copper wire, bare Conductor type (wire) Strand class 5 Max. rated voltage (conductor - conductor 500 V Current load capacity (standard) to DIN VDE 0298-4	Important installation notes	
Attention: Observe the permissible bending radii when laying cables, as the IP protection class can be endangered by excessive bending forces. Installation Cable wire arrangement black 1, black 2, black 3, green-yellow Cable identification 017 Cable Type 1 Printing color of wire insulation white (isolation black) Jacket Color yellow Amount stranding 1 Stranding 4 wires twisted wire arrangement black 1, black 2, black 3, green-yellow Cable weight 81.4 g/m Material jacket PVC Shore hardness jacket 80 ± 5 Shore A Freedom from ingredients (jacket) lead-free, cadmium-free, CFC-free, silicone-free Outer-diameter (jacket) ± 5 % Material wire insulation PVC Amount wires 4 Outer diameter insulation 1.8 mm Outer diameter insulation 1.8 mm Outer diameter insulation good machinability Ingredient freeness wire insulation good machinability Ingredient freeness wire insulation lead-free, cadmium-free, CFC-free, silicone-free Material properties wire insulation 43 ± 5 Shore D Material properties wire insulation good machinability Ingredient freeness wire insulation lead-free, cadmium-free, CFC-free, silicone-free Printing color of wire insulation white (isolation black) Amount strands (wire) 24 Diameter of single wires 0.2 mm Conductor crosssection (wire) O,75 mm² Material quotage (conductor wire Stranded copper wire, bare Conductor type (wire) Strand class 5 Max. rated voltage (conductor - conductor 500 V Current load capacity (standard) to DIN VDE 0298-4	Note on strain relief	Protect the connectors by suitable measures from mechanical loads, e.g. by the usage of cable ties
wire arrangement black 1, black 2, black 3, green-yellow Cable identification 017 Cable Type 1 Printing color of wire insulation white (isolation black) Jacket Color yellow Amount stranding 1 Stranding 4 wires twisted wire arrangement black 1, black 2, black 3, green-yellow Cable weight 81.4 g/m Material jacket PVC Shore hardness jacket PVC Shore hardness jacket PVC Shore nin ingredients (jacket) lead-free, cadmium-free, CFC-free, silicone-free Outer-diameter (jacket) 6,5 mm Tolerance outer diameter (sheath) ± 5 % Material wire insulation PVC Amount wires 4 Outer diameter tolerance core insulation ± 5 % Shore hardness wire insulation 43 ± 5 Shore D Material properties wire insulation good machinability Ingredient freeness wire insulation good machinability Ingredient freeness wire insulation lead-free, cadmium-free, CFC-free, silicone-free Printing color of wire insulation white (isolation black) Amount strands (wire) 24 Diameter of single wires 0,2 mm Conductor crosssection (wire) 0,75 mm² Material conductor wire Stranded copper wire, bare Conductor type (wire) Stranded copper wire, bare Conductor or cossessection (wire) 500 V Max. rated voltage (conductor - ground) 300 V Current load capacity (standard) to DIN VDE 0298-4		Attention: Observe the permissible bending radii when laying cables, as the IP protection class can be
wire arrangement black 1, black 2, black 3, green-yellow Cable identification 017 Cable Type 1 Printing color of wire insulation white (isolation black) Jacket Color yellow Amount stranding 1 Stranding 4 wires twisted wire arrangement black 1, black 2, black 3, green-yellow Cable weigth 81,4 g/m Material packet PVC Shore hardness jacket PVC Shore hardness jacket (jacket) lead-free, cadmium-free, CFC-free, silicone-free Outer-diameter (jacket) 6,5 mm Tolerance outer diameter (sheath) ± 5 % Material wire insulation PVC Amount wires 4 Outer diameter tolerance core insulation ± 5 % Shore hardness wire insulation 43 ± 5 Shore D Material properties wire insulation good machinability Ingredient freenses wire insulation white (isolation black) Printing color of wire insulation white (isolation black) Amount strands (wire) 24 Diameter of single wires 0,2 mm² Material conductor wire Stranded copper wire, bare Conductor torosssection (wire) Stranded class 5 Max. rated voltage (conductor - conductor) Max. rated voltage (conductor - ground) 300 V Current load capacity (standard) to DIN VDE 0298-4	Installation Cable	
Cable identification 017 Cable Type 1 Printing color of wire insulation white (isolation black) Jacket Color yellow Amount stranding 1 Stranding 4 wires twisted wire arrangement black 1, black 2, black 3, green-yellow Cable weight 81, 4 g/m Material jacket PVC Shore hardness jacket 80 ± 5 Shore A Freedom from ingredients (jacket) lead-free, cadmium-free, CFC-free, silicone-free Outer-diameter (jacket) 6,5 mm Tolerance outer diameter (sheath) ± 5 % Material wire insulation PVC Amount wires 4 Outer diameter tolerance core insulation 1,8 mm Outer diameter tolerance core insulation 4 \$ 5 Shore D Material properties wire insulation good machinability Ingredient freeness wire insulation good machinability Ingredient freeness wire insulation white (isolation black) Amount strands (wire) 24 Diameter of single wires 0,2 mm Conductor crosssection (wire) </td <td>·</td> <td>block 1 block 2 block 2 groop vellous</td>	·	block 1 block 2 block 2 groop vellous
Cable Type 1 Printing color of wire insulation white (isolation black) Jacket Color yellow Amount stranding 1 Stranding 4 wires twisted wire arrangement black 1, black 2, black 3, green-yellow Cable weigth 81,4 g/m Material jacket PVC Shore hardness jacket 80 ± 5 Shore A Freedom from ingredients (jacket) lead-free, cadmium-free, CFC-free, silicone-free Outer-diameter (jacket) 6.5 mm Tolerance outer diameter (sheath) ± 5 % Material wire insulation PVC Amount wires 4 Outer diameter insulation 1,8 mm Outer diameter insulation 1,8 mm Outer diameter insulation 4 ± 5 Shore D Material properties wire insulation 43 ± 5 Shore D Material properties wire insulation year-free, cadmium-free, CFC-free, silicone-free Printing color of vire insulation lead-free, cadmium-free, CFC-free, silicone-free Printing color of vire insulation white (isolation black) Amount strands (wire) 24		
Printing color of wire insulation white (isolation black) Jacket Color yellow Amount stranding 1 Stranding 1 Stranding 4 wires twisted wire arrangement black 1, black 2, black 3, green-yellow Cable weigth 81,4 g/m Material jacket PVC Shore hardness jacket 80.5 Shore A Freedom from ingredients (jacket) lead-free, cadmium-free, CFC-free, silicone-free Outer-diameter (jacket) 6,5 mm Tolerance outer diameter (sheath) ± 5 % Material wire insulation PVC Amount wires 4 Outer diameter insulation 1,8 mm Outer diameter ocere insulation 43 ± 5 Shore D Material properties wire insulation good machinability Ingredient freeness wire insulation lead-free, cadmium-free, CFC-free, silicone-free Printing color of wire insulation lead-free, cadmium-free, CFC-free, silicone-free Printing color of wire insulation white (isolation black) Amount strands (wire) 24 Diameter of single wires 0,2 mm Conductor crosssection (wire) 0,75 mm² Material conductor wire Stranded copper wire, bare Conductor type (wire) Stranded copper wire, bare Conductor type (wire) Stranded copper wire, bare Conductor vire (standard) to DIN VDE 0298-4		
Jacket Color yellow Amount stranding 1 Stranding 4 wires twisted wire arrangement black 1, black 2, black 3, green-yellow Cable weight 81,4 g/m Material jacket PVC Shore hardness jacket 80 ± 5 Shore A Freedom from ingredients (jacket) lead-free, cadmium-free, CFC-free, silicone-free Outer-diameter (jacket) 6,5 mm Tolerance outer diameter (sheath) ± 5 % Material wire insulation PVC Amount wires 4 Outer diameter tolerance core insulation ± 5 % Shore hardness wire insulation 43 ± 5 Shore D Material properties wire insulation good machinability Ingredient freeness wire insulation lead-free, cadmium-free, CFC-free, silicone-free Printing color of wire insulation white (isolation black) Amount strands (wire) 24 Diameter of single wires 0,2 mm Conductor crosssection (wire) 0,75 mm² Material conductor wire Stranded copper wire, bare Conductor type (wire) Stranded copper wire, bare Conductor type (wire) Strand class 5 Max. rated voltage (conductor - ground) 300 V Current load capacity (standard) to DIN VDE 0298-4		
Amount stranding 1 Stranding 4 wires twisted wire arrangement black 1, black 2, black 3, green-yellow Cable weigth 81.4 g/m Material jacket PVC Shore hardness jacket 80 ± 5 Shore A Freedom from ingredients (jacket) lead-free, cadmium-free, CFC-free, silicone-free Outer-diameter (jacket) 6.5 mm Tolerance outer diameter (sheath) ± 5 % Material wire insulation PVC Amount wires 4 Outer diameter insulation 1,8 mm Outer diameter bursone or insulation ± 5 % Shore hardness wire insulation 43 ± 5 Shore D Material properties wire insulation good machinability Ingredient freeness wire insulation lead-free, cadmium-free, CFC-free, silicone-free Printing color of wire insulation white (isolation black) Amount strands (wire) 24 Diameter of single wires 0,2 mm Conductor rosssection (wire) 0,75 mm² Material conductor wire Stranded copper wire, bare Conductor (ye) (wire) Strand class 5 </td <td></td> <td>· · · · · · · · · · · · · · · · · · ·</td>		· · · · · · · · · · · · · · · · · · ·
Stranding 4 wires twisted wire arrangement black 1, black 2, black 3, green-yellow Cable weigth 81,4 g/m Material jacket PVC Shore hardness jacket 80 ± 5 Shore A Freedom from ingredients (jacket) lead-free, cadmium-free, CFC-free, silicone-free Outer-diameter (jacket) 6,5 mm Tolerance outer diameter (sheath) ± 5 % Material wire insulation PVC Amount wires 4 Outer diameter insulation 1,8 mm Outer diameter tolerance core insulation ± 5 % Shore hardness wire insulation 43 ± 5 Shore D Material properties wire insulation good machinability Ingredient freeness wire insulation lead-free, cadmium-free, CFC-free, silicone-free Printing color of wire insulation white (isolation black) Amount strands (wire) 24 Diameter of single wires 0,2 mm Conductor crosssection (wire) 0,75 mm² Material conductor wire Stranded copper wire, bare Oconductor type (wire) Stranded copper wire, bare Max. rated voltage (conductor - conductor) 500 V Max. rated voltage (conductor - ground) 300 V Current load capacity (standard) to DIN VDE 0298-4		
wire arrangement black 1, black 2, black 3, green-yellow Cable weigth 81,4 g/m Material jacket PVC Shore hardness jacket 80 ± 5 Shore A Freedom from ingredients (jacket) lead-free, cadmium-free, CFC-free, silicone-free Outer-diameter (jacket) 6,5 mm Tolerance outer diameter (sheath) ± 5 % Material wire insulation PVC Amount wires 4 Outer diameter insulation 1,8 mm Outer diameter tolerance core insulation ± 5 % Shore hardness wire insulation 43 ± 5 Shore D Material properties wire insulation good machinability Ingredient freeness wire insulation lead-free, cadmium-free, CFC-free, silicone-free Printing color of wire insulation white (isolation black) Amount strands (wire) 24 Diameter of single wires 0,2 mm Conductor crosssection (wire) 0,75 mm² Material conductor wire Stranded copper wire, bare Conductor type (wire) Stranded copper wire, bare Conductor type (wire) Stranded copper wire, bare Conductor type (wire) Strand class 5 Max. rated voltage (conductor - conductor) 500 V Max. rated voltage (conductor - ground) 300 V Current load capacity (standard) to DIN VDE 0298-4	-	
Cable weight 81,4 g/m Material jacket PVC Shore hardness jacket 80 ± 5 Shore A Freedom from ingredients (jacket) lead-free, cadmium-free, CFC-free, silicone-free Outer-diameter (jacket) 6,5 mm Tolerance outer diameter (sheath) ± 5 % Material wire insulation PVC Amount wires 4 Outer diameter insulation 1,8 mm Outer diameter insulation 43 ± 5 % Shore hardness wire insulation 43 ± 5 Shore D Material properties wire insulation good machinability Ingredient freeness wire insulation lead-free, cadmium-free, CFC-free, silicone-free Printing color of wire insulation white (isolation black) Amount strands (wire) 24 Diameter of single wires 0,2 mm Conductor crossection (wire) 0,75 mm² Material conductor wire Stranded copper wire, bare Conductor type (wire) Strand class 5 Max. rated voltage (conductor - ground) 300 V Current load capacity (standard) to DIN VDE 0298-4		
Material jacket PVC Shore hardness jacket 80 ± 5 Shore A Freedom from ingredients (jacket) lead-free, cadmium-free, CFC-free, silicone-free Outer-diameter (jacket) 6,5 mm Tolerance outer diameter (sheath) ± 5 % Material wire insulation PVC Amount wires 4 Outer diameter insulation 1,8 mm Outer diameter tolerance core insulation ± 5 % Shore hardness wire insulation 43 ± 5 Shore D Material properties wire insulation good machinability Ingredient freeness wire insulation lead-free, cadmium-free, CFC-free, silicone-free Printing color of wire insulation white (isolation black) Amount strands (wire) 24 Diameter of single wires 0,2 mm Conductor crosssection (wire) 0,75 mm² Material conductor wire Stranded copper wire, bare Conductor type (wire) Stranded copper wire, bare Conductor type (wire) Strand class 5 Max. rated voltage (conductor - conductor) 500 V Max. rated voltage (conductor - ground) 300 V Current load capacity (standard) to DIN VDE 0298-4	*	
Shore hardness jacket 80 ± 5 Shore A Freedom from ingredients (jacket) lead-free, cadmium-free, CFC-free, silicone-free Outer-diameter (jacket) 6,5 mm Tolerance outer diameter (sheath) ± 5 % Material wire insulation PVC Amount wires Outer diameter insulation 1,8 mm Outer diameter tolerance core insulation ± 5 % Shore hardness wire insulation 43 ± 5 Shore D Material properties wire insulation good machinability Ingredient freeness wire insulation lead-free, cadmium-free, CFC-free, silicone-free Printing color of wire insulation white (isolation black) Amount strands (wire) 24 Diameter of single wires 0,2 mm Conductor crosssection (wire) 0,75 mm² Material conductor wire Stranded copper wire, bare Conductor type (wire) Stranded copper wire, bare Conductor type (wire) Strand class 5 Max. rated voltage (conductor - ground) 300 V Current load capacity (standard) to DIN VDE 0298-4	<u> </u>	-
Freedom from ingredients (jacket) Outer-diameter (jacket) 6,5 mm Tolerance outer diameter (sheath) ± 5 % Material wire insulation PVC Amount wires 4 Outer diameter insulation 1,8 mm Outer diameter insulation 1,8 mm Outer diameter insulation 1,8 mm Outer diameter insulation 43 ± 5 Shore D Material properties wire insulation Material properties wire insulation Material properties wire insulation 1 is dead-free, cadmium-free, CFC-free, silicone-free Printing color of wire insulation Amount strands (wire) Diameter of single wires 0,2 mm Conductor crosssection (wire) 0,75 mm² Material conductor wire Stranded copper wire, bare Conductor type (wire) Strand class 5 Max. rated voltage (conductor - conductor) Max. rated voltage (conductor - ground) 5 0 N V DE 0298-4		
Outer-diameter (jacket) 6.5 mm Tolerance outer diameter (sheath) ±5 % Material wire insulation PVC Amount wires 4 Outer diameter insulation 1,8 mm Outer diameter tolerance core insulation ±5 % Shore hardness wire insulation 43 ± 5 Shore D Material properties wire insulation good machinability Ingredient freeness wire insulation lead-free, cadmium-free, CFC-free, silicone-free Printing color of wire insulation white (isolation black) Amount strands (wire) 24 Diameter of single wires 0,2 mm Conductor crosssection (wire) 0,75 mm² Material conductor wire Stranded copper wire, bare Conductor type (wire) Strand class 5 Max. rated voltage (conductor - conductor) 500 V Max. rated voltage (conductor - ground) 300 V Current load capacity (standard) to DIN VDE 0298-4		
Tolerance outer diameter (sheath) ±5 % Material wire insulation PVC Amount wires 4 Outer diameter insulation 1,8 mm Outer diameter tolerance core insulation ±5 % Shore hardness wire insulation 43 ± 5 Shore D Material properties wire insulation good machinability Ingredient freeness wire insulation lead-free, cadmium-free, CFC-free, silicone-free Printing color of wire insulation white (isolation black) Amount strands (wire) 24 Diameter of single wires 0,2 mm Conductor crosssection (wire) 0,75 mm² Material conductor wire Stranded copper wire, bare Conductor type (wire) Strand class 5 Max. rated voltage (conductor - conductor) 500 V Max. rated voltage (conductor - ground) 300 V Current load capacity (standard) to DIN VDE 0298-4		
Material wire insulation PVC Amount wires 4 Outer diameter insulation 1,8 mm Outer diameter tolerance core insulation ±5 % Shore hardness wire insulation 43 ± 5 Shore D Material properties wire insulation good machinability Ingredient freeness wire insulation lead-free, cadmium-free, CFC-free, silicone-free Printing color of wire insulation white (isolation black) Amount strands (wire) 24 Diameter of single wires 0,2 mm Conductor crosssection (wire) 0,75 mm² Material conductor wire Stranded copper wire, bare Conductor type (wire) Strand class 5 Max. rated voltage (conductor - conductor) 500 V Max. rated voltage (conductor - ground) 300 V Current load capacity (standard) to DIN VDE 0298-4		· · · · · · · · · · · · · · · · · · ·
Outer diameter insulation 1,8 mm Outer diameter tolerance core insulation ±5 % Shore hardness wire insulation 43 ± 5 Shore D Material properties wire insulation good machinability Ingredient freeness wire insulation lead-free, cadmium-free, CFC-free, silicone-free Printing color of wire insulation white (isolation black) Amount strands (wire) 24 Diameter of single wires 0,2 mm Conductor crosssection (wire) 0,75 mm² Material conductor wire Stranded copper wire, bare Conductor type (wire) Strand class 5 Max. rated voltage (conductor - conductor) 500 V Max. rated voltage (conductor - ground) 300 V Current load capacity (standard) to DIN VDE 0298-4	* * *	
Outer diameter tolerance core insulation ± 5 % Shore hardness wire insulation 43 ± 5 Shore D Material properties wire insulation good machinability Ingredient freeness wire insulation lead-free, cadmium-free, CFC-free, silicone-free Printing color of wire insulation white (isolation black) Amount strands (wire) 24 Diameter of single wires 0,2 mm Conductor crosssection (wire) 0,75 mm² Material conductor wire Stranded copper wire, bare Conductor type (wire) Strand class 5 Max. rated voltage (conductor - conductor) 500 V Max. rated voltage (conductor - ground) 300 V Current load capacity (standard) to DIN VDE 0298-4	Amount wires	4
Outer diameter tolerance core insulation \$\pmath{\pm	Outer diameter insulation	1.8 mm
Shore hardness wire insulation 43 ± 5 Shore D Material properties wire insulation good machinability Ingredient freeness wire insulation lead-free, cadmium-free, CFC-free, silicone-free Printing color of wire insulation white (isolation black) Amount strands (wire) 24 Diameter of single wires 0,2 mm Conductor crosssection (wire) 0,75 mm² Material conductor wire Stranded copper wire, bare Conductor type (wire) Strand class 5 Max. rated voltage (conductor - conductor) 500 V Max. rated voltage (conductor - ground) 300 V Current load capacity (standard) to DIN VDE 0298-4		· · · · · · · · · · · · · · · · · · ·
Material properties wire insulation good machinability Ingredient freeness wire insulation lead-free, cadmium-free, CFC-free, silicone-free Printing color of wire insulation white (isolation black) Amount strands (wire) 24 Diameter of single wires 0,2 mm Conductor crosssection (wire) 0,75 mm² Material conductor wire Stranded copper wire, bare Conductor type (wire) Strand class 5 Max. rated voltage (conductor - conductor) 500 V Max. rated voltage (conductor - ground) 300 V Current load capacity (standard) to DIN VDE 0298-4		
Ingredient freeness wire insulation lead-free, cadmium-free, CFC-free, silicone-free Printing color of wire insulation white (isolation black) Amount strands (wire) 24 Diameter of single wires 0,2 mm Conductor crosssection (wire) 0,75 mm² Material conductor wire Stranded copper wire, bare Conductor type (wire) Strand class 5 Max. rated voltage (conductor - conductor) 500 V Max. rated voltage (conductor - ground) 300 V Current load capacity (standard) to DIN VDE 0298-4		
Printing color of wire insulation white (isolation black) Amount strands (wire) 24 Diameter of single wires 0,2 mm Conductor crosssection (wire) 0,75 mm² Material conductor wire Stranded copper wire, bare Conductor type (wire) Strand class 5 Max. rated voltage (conductor - conductor) 500 V Max. rated voltage (conductor - ground) 300 V Current load capacity (standard) to DIN VDE 0298-4	<u> </u>	· · · · · · · · · · · · · · · · · · ·
Amount strands (wire) 24 Diameter of single wires 0,2 mm Conductor crosssection (wire) 0,75 mm² Material conductor wire Stranded copper wire, bare Conductor type (wire) Strand class 5 Max. rated voltage (conductor - conductor) 500 V Max. rated voltage (conductor - ground) 300 V Current load capacity (standard) to DIN VDE 0298-4		
Diameter of single wires 0,2 mm Conductor crosssection (wire) 0,75 mm² Material conductor wire Stranded copper wire, bare Conductor type (wire) Strand class 5 Max. rated voltage (conductor - conductor) 500 V Max. rated voltage (conductor - ground) 300 V Current load capacity (standard) to DIN VDE 0298-4		
Conductor crosssection (wire) 0,75 mm² Material conductor wire Stranded copper wire, bare Conductor type (wire) Strand class 5 Max. rated voltage (conductor - conductor) 500 V Max. rated voltage (conductor - ground) 300 V Current load capacity (standard) to DIN VDE 0298-4		
Material conductor wire Stranded copper wire, bare Conductor type (wire) Strand class 5 Max. rated voltage (conductor - conductor) 500 V Max. rated voltage (conductor - ground) 300 V Current load capacity (standard) to DIN VDE 0298-4		
Conductor type (wire) Strand class 5 Max. rated voltage (conductor - conductor) 500 V Max. rated voltage (conductor - ground) 300 V Current load capacity (standard) to DIN VDE 0298-4	. , ,	·
Max. rated voltage (conductor - conductor) 500 V Max. rated voltage (conductor - ground) 300 V Current load capacity (standard) to DIN VDE 0298-4	Conductor type (wire)	
Max. rated voltage (conductor - ground) 300 V Current load capacity (standard) to DIN VDE 0298-4	**	
Current load capacity (standard) to DIN VDE 0298-4		
Current load capacity min. wire 9,6 A	Current load capacity min. wire	9,6 A
Electrical resistance line constant wire 26 Ω/km @ 20 °C	Electrical resistance line constant wire	26 Ω/km @ 20 °C

The information in this Product-PDF has been compiled with the utmost care. Liability for the correctness completeness and topicality of the information is restricted to gross negligence. Version: 2025-09-15



AC withstand voltage (wire - wire)	3 kV @ 60 s
Power frequency withstand voltage (wire - jacket)	3 kV @ 60 s
Min. operating temperature (static)	-30 °C
Max. operating temperature (fixed)	70 °C
Operating temperature min. (dynamic)	-5 °C
Operating temperature max. (dynamic)	70 °C
Flame resistance	UL 1581 § 1100 FT2 IEC 60332-2-2 UL 1581 § 1090
chemical resistance	Good, application-related testing
Gasoline resistance	Good, application-related testing
Oil resistance	DIN EN 60811-404 Good, application-related testing
Bending radius (fixed)	5 x Outer diameter
Bending radius (dynamic)	10 x Outer diameter