

MSUD valve plug CI-9.4mm with cable

PVC 3x0.75 bk 3m

Art.No.: 7000-94001-6160300

Weight: 0.186 Country of origin: CZ

Model designation: MSUDK-QB1L-616 3.0

MSUD

Form CI (9.4 mm) 24 V AC/DC ±25%

LED

Further cable lengths on request.

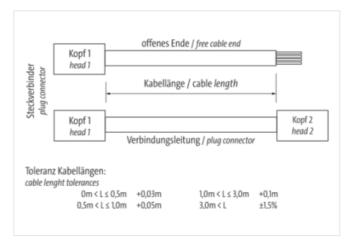
Plastic housings with good resistance against chemicals and oils.

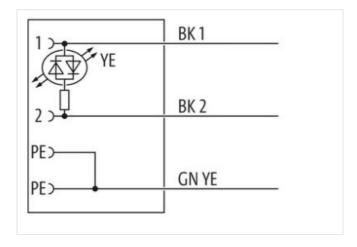
The resistance to aggressive media should be individually tested for your application. Further details on request.

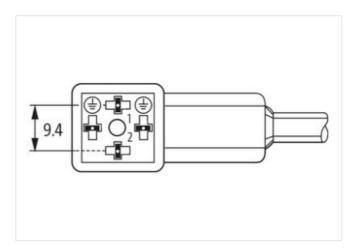
Link to Product

Illustration



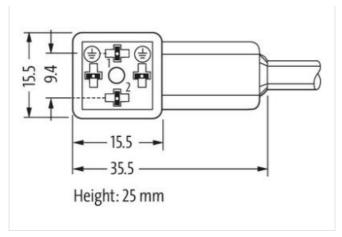








stay connected



Product may differ from Image



Cable length	3 m
Side 1	
Tightening torque	0,4 Nm
Thread	M3
Commercial data	
ECLASS-6.0	27279218
ECLASS-7.0	27279218
ECLASS-8.0	27279218
ECLASS-9.0	27060311
ECLASS-10.1	27060312
ECLASS-11.1	27060312
ECLASS-12.0	27060312
ETIM-5.0	EC001855
customs tariff number	85444290
EAN	4048879115612
Packaging unit	1
Electrical data Supply	
Operating voltage AC	24 V
Operating voltage AC min.	18 V
Operating voltage AC max.	30 V
Operating voltage DC	24 V
Operating voltage DC min.	18 V
Operating voltage DC max.	30 V
Current operating per contact max.	4 A
Device protection Electrical	
Degree of protection (EN IEC 60529)	IP67
Additional condition protection degree	inserted, screwed
Rated surge voltage	0,8 kV
Mechanical data Material data	
Material housing	Plastic
Color housing	black
Mechanical data Mounting data	

The information in this Product-PDF has been compiled with the utmost care. Liability for the correctness completeness and topicality of the information is restricted to gross negligence. Version: 2025-09-17



stay connected

Mounting method	inserted, screwed	
Environmental characteristics Climatic		
Operating temperature min.	-25 °C	
Operating temperature max.	85 °C	
Additional condition temperature range	depending on cable quality	
Important installation notes		
•	District the connectors by suitable massures from mashenical leads, a.g. by the uses of cable ties	
Note on strain relief	Protect the connectors by suitable measures from mechanical loads, e.g. by the usage of cable ties. Attention: Observe the permissible bending radii when laying cables, as the IP protection class can be	
Note on bending radius	endangered by excessive bending forces.	
Installation Cable		
wire arrangement	black 1, black 2, green-yellow	
Cable identification	616	
Cable Type	1	
Printing color of wire insulation	white (isolation black)	
Jacket Color	black	
Amount stranding	1	
Stranding	3 wires twisted	
wire arrangement	black 1, black 2, green-yellow	
Cable weigth	61,6 g/m	
Material jacket	PVC	
Shore hardness jacket	80 ± 5 Shore A	
Freedom from ingredients (jacket)	lead-free, cadmium-free, CFC-free, silicone-free	
Outer-diameter (jacket)	5,9 mm	
Tolerance outer diameter (sheath)	± 5 %	
Material wire insulation	PVC	
Amount wires	3	
Outer diameter insulation	1,8 mm	
Outer diameter tolerance core insulation	± 5 %	
Shore hardness wire insulation	43 ± 5 Shore D	
Material properties wire insulation	good machinability	
Ingredient freeness wire insulation	lead-free, cadmium-free, CFC-free, silicone-free	
Printing color of wire insulation	white (isolation black)	
Amount strands (wire)	24	
Diameter of single wires	0.2 mm	
Conductor crosssection (wire)	0,75 mm ²	
Material conductor wire	Stranded copper wire, bare	
Conductor type (wire)	Strand class 5	
Max. rated voltage (conductor - conductor)	500 V	
Max. rated voltage (conductor - ground)	300 V	
Current load capacity (standard)	to DIN VDE 0298-4	
Current load capacity min. wire	12 A	
Electrical resistance line constant wire	26 Ω/km @ 20 °C	
AC withstand voltage (wire - wire)	3 kV @ 60 s	
Power frequency withstand voltage (wire -	3 kV @ 60 s	
jacket)		
Min. operating temperature (static)	-30 °C	
Max. operating temperature (fixed)	70 °C	
Operating temperature min. (dynamic)	-5 °C	
Operating temperature max. (dynamic)	70 °C	
UV resistance	DIN EN ISO 4892-2 A	
Flame resistance	UL 1581 § 1100 FT2 IEC 60332-2-2 UL 1581 § 1090	
chemical resistance	Good, application-related testing	
Gasoline resistance	Good, application-related testing	



Oil resistance	Good, application-related testing DIN EN 60811-404
Bending radius (fixed)	5 x Outer diameter
Bending radius (dynamic)	10 x Outer diameter