

M12 male 0° / M12 female 90° A-cod.

TPE 4x22AWG ye UL/CSA. ITC/PLTC 5m

Art.No.: 7700-40121-U040500 Weight: 0.27 Country of origin: US Model designation: MSDL0-A-TU04 5.0

Advantages of our connectors:

Our connectors are versatile and specially optimised for industrial environments. All connectors are 100% tested during the manufacturing process to ensure the highest quality and reliability.

The contacts are gold-plated, which ensures optimum conductivity. Thanks to the high degree of protection, the connectors are ideal for demanding industrial environments. They are also vibration-resistant - this is ensured by the union nut with vibration protection.

Our connectors are resistant to oils and cooling lubricants, but resistance to aggressive media should be tested for each specific application. Different cable lengths available on request

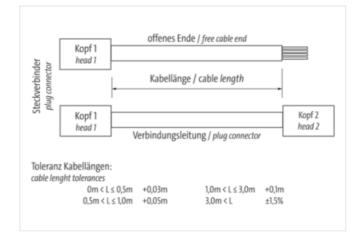
If you are missing technical information? Please feel free to use our dictionary to find more technical details.

Product details: Male straight - female 90° M12 – M12, 4-pole USA Plastic housings with good resistance against chemicals and oils. The resistance to aggressive media should be individually tested for your application. Further details on request.

Further cable lengths on request.

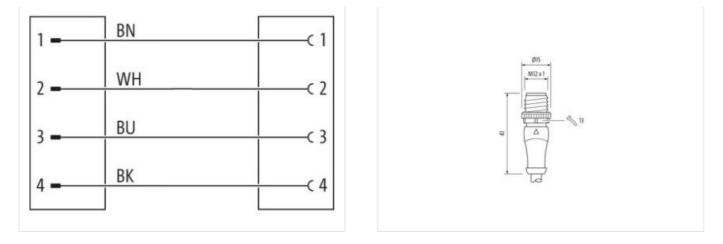
Link to Product

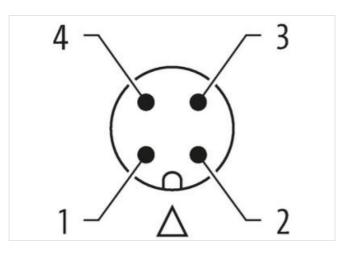


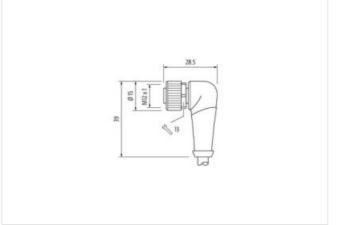


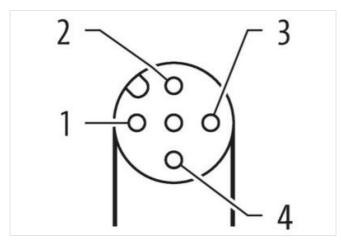
The information in this Product-PDF has been compiled with the utmost care Liability for the correctness completeness and topicality of the information is restricted to gross negligence. Version: 2025-08-04











Product may differ from Image



	Cable length	5 m
	Side 1	
	Tightening torque	0,6 Nm

The information in this Product-PDF has been compiled with the utmost care. Liability for the correctness completeness and topicality of the information is restricted to gross negligence. Version: 2025-08-04



Mounting method	inserted, screwed
Family construction form	M12
Thread	M12 x 1
suitable for corrugated tube (internal Ø)	10 mm
Cable outlet	straight
Coding	Α
No. of poles	4
Width across flats	SW13
Side 2	
Tightening torque	0,6 Nm
Mounting method	inserted, screwed
Family construction form	M12
Thread	M12 x 1
suitable for corrugated tube (internal Ø)	10 mm
Cable outlet	angled
Coding	Α
No. of poles	4
Width across flats	SW13
Commercial data	
	07070010
ECLASS-6.0	27279218
ECLASS-7.0	27279218
ECLASS-8.0	27279218
ECLASS-9.0	27060311
ECLASS-10.1	27060311
ECLASS-11.1	27060311
ECLASS-12.0	27060311
ETIM-5.0	EC001855
customs tariff number	85444290
customs tariff number	85444290
EAN	4048879750905
EAN	4048879750905
Packaging unit	1
Packaging unit	1
Electrical data Supply	
Operating voltage AC max.	250 V
Operating voltage DC max.	250 V
Current operating per contact max.	4 A
Device protection Electrical	
Additional condition protection degree	inserted, screwed
Pollution Degree	3
Rated surge voltage	2,5 kV
Material group (IEC 60664-1)	1
Mechanical data Material data	
Coating locking	Nickeled
Locking material	Zinc die-casting
Mechanical data Mounting data	
Mounting method	inserted, screwed, Shaking protection
Environmental characteristics Climatic	
Operating temperature min.	-25 °C
Operating temperature max.	85 °C
Additional condition temperature range	depending on cable quality

The information in this Product-PDF has been compiled with the utmost care. Liability for the correctness completeness and topicality of the information is restricted to gross negligence. Version: 2025-08-04



Important installation notes Note on strain relief Protect the connectors by suitable measures from mechanical loads, e.g. by the usage of cable ties. Attention: Observe the permissible bending radii when laying cables, as the IP protection class can be Note on bending radius endangered by excessive bending forces. Conformity Product standard DIN EN 61076-2-101 (M12) Installation | Cable brown, black, blue, white wire arrangement Cable identification U04 yellow Jacket Color Type of Certificate cURus Amount stranding 1 Stranding 4 wires twisted wire arrangement brown, black, blue, white Cable weigth 49,5 g/m Material jacket TPE Freedom from ingredients (jacket) lead-free, CFC-free, halogen-free Outer-diameter (jacket) 5,36 mm Tolerance outer diameter (sheath) ±5% Material wire insulation PVC Amount wires 4 Outer diameter insulation 1,27 mm Outer diameter tolerance core insulation ±5% Ingredient freeness wire insulation lead-free, CFC-free Amount strands (wire) 19 Diameter of single wires 34 AWG 22 AWG Conductor crosssection (wire) Material conductor wire Stranded copper wire, bare Nominal voltage AC max. 300 V Current load capacity (standard) to DIN VDE 0298-4 Current load capacity min. wire 4.8 A Electrical resistance line constant wire 46,9 Ω/km @ 20 °C AC withstand voltage (wire - wire) 2 kV @ 60 s Power frequency withstand voltage (wire -2 kV @ 60 s jacket) -40 °C Min. operating temperature (static) Max. operating temperature (fixed) 105 °C Operating temperature min. (dynamic) -20 °C Operating temperature max. (dynamic) 90 °C Flame resistance IEC 60332-2-2 | UL 1581 § 1100 FT2 | UL 1581 § 1090 chemical resistance Good, application-related testing Gasoline resistance Good, application-related testing Oil resistance DIN EN 60811-404 | Good, application-related testing Bending radius (fixed) 5 x Outer diameter Bending radius (dynamic) 10 x Outer diameter No. of bending cycles (C-track) 10 Mio. @ 25 °C No. of torsion cycles 3 Mio. ± 180 °/m

Torsion stress

The information in this Product-PDF has been compiled with the utmost care Liability for the correctness completeness and topicality of the information is restricted to gross negligence. Version: 2025-08-04