

MVP12, 8XM12, 5POLE, M23 19POL. CON.

Connector exit 90°

8-way, 5-pole M23 plug connection, 90° 19-pole used with LED for digital PNP-signals 24 V DC

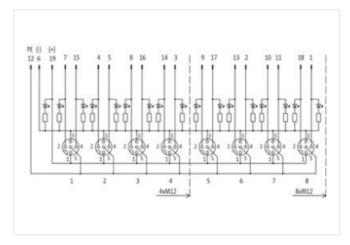
Plastic housings with good resistance against chemicals and oils.

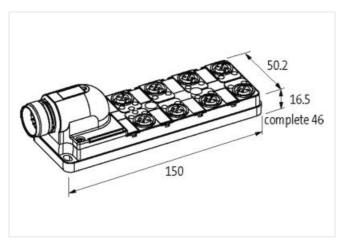
The resistance to aggressive media should be individually tested for your application. Further details on request. Further cable lengths on request.

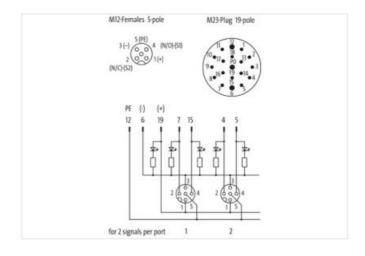
Link to Product

Illustration









Product may differ from Image





Commercial data			
ECLASS-6.0	27279219		
ECLASS-6.1	27279219		



stay connected

ECLASS-7.0	27279219
ECLASS-8.0	27279219
ECLASS-9.0	27440108
ECLASS-10.1	27440111
ECLASS-11.1	27440111
ECLASS-12.0	27440111
ETIM-5.0	EC002585
customs tariff number	85369010
GTIN	4048879063180
Packaging unit	1
Electrical data Supply	
Operating voltage DC	24 V
Current operating per contact max.	4 A
Total current max.	7,5 A
Industrial communication	
Number of signals per port	2
Installation Connection	
•	140.4
Mounting set	M12 x 1
Device protection Electrical	
Degree of protection (EN IEC 60529)	IP67
Additional condition protection degree	screwed, mounted
Device protection Media	
Flame resistance	flame retardant
Mechanical data Material data	
Material housing	Plastic
Mechanical data Mounting data	
Mounting method	Schraubgewinde
Height	150 mm
Width	50,2 mm
Depth	17 mm
Environmental characteristics Climatic	c
Operating temperature min.	-20 °C
Operating temperature max.	80 °C
Connection type 2	
	1440
Family construction form	M12
Gender Color contact continu	female
Color contact carrier	black
Coding	A
No. of poles	5
PIN 1	+ NO C 0
PIN 2	NC S 2
PIN 3	- NO C 4
PIN 4	NO S 1
PIN 5	PE Maa
Family construction form	M23
Gender	male
Color contact carrier	black
Coding	A
Nia ataulaa	19
-	
No. of poles PIN 1 PIN 2	VT RD

The information in this Product-PDF has been compiled with the utmost care. Liability for the correctness completeness and topicality of the information is restricted to gross negligence. Version: 2024-05-05



PIN 3	GY	
PIN 4	RD / BU	
PIN 5	GN	
PIN 6	BU	
PIN 7	GY / PK	
PIN 8	WH / GN	
PIN 9	WH / YE	
PIN 10	WH / GY	
PIN 11	ВК	
PIN 12	YE / GN	
PIN 13	YE / BN	
PIN 14	BN / GN	
PIN 15	WH	
PIN 16	YE	
PIN 17	PK	
PIN 18	GY / BN	
PIN 19	BN	