

## M8 male recept. A-cod. rear

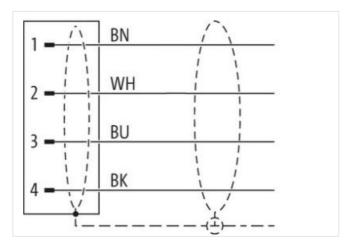
Wire 4x0.25 0.2m

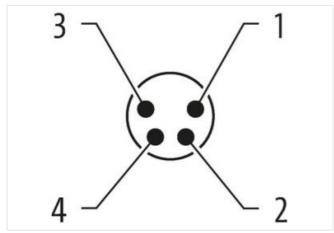
Flange male M8, 4-pole Front mounting with multi-strand wire

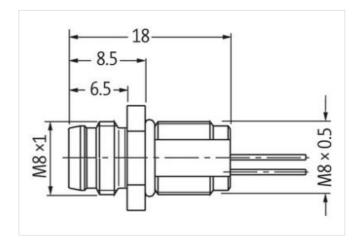
## **Link to Product**

## Illustration









Product may differ from Image

Cable length	0,2 m
Side 1	
Tightening torque	0,4 Nm
Mounting method	inserted, screwed
Coating contact	gold plated
Family construction form	M8
Thread	M8 x 1
Material contact	Brass
Material	Brass
Degree of protection (EN IEC 60529)	IP67

The information in this Product-PDF has been compiled with the utmost care. Liability for the correctness completeness and topicality of the information is restricted to gross negligence. Version: 2024-05-06



stay connected

Commercial data	
ECLASS-6.0	27279220
ECLASS-6.1	27279220
ECLASS-7.0	27440103
ECLASS-8.0	27440103
ECLASS-9.0	27440103
ECLASS-10.1	27440103
ECLASS-11.1	27440103
ECLASS-12.0	27440103
ETIM-5.0	EC001855
customs tariff number	85444290
GTIN	4048879224574
Packaging unit	1
Electrical data   Supply	
Operating voltage AC max.	50 V
Operating voltage DC max.	60 V
Current operating per contact max.	4 A
Installation   Connection	
Mounting set	M8 x 1
Device protection   Electrical	MO A 1
•	0.011/
Rated surge voltage	0,8 kV
Material group (IEC 60664-1)	<u>                                     </u>
Overvoltage category (EN 60950-1)	
Mechanical data   Material data	
Coating of fitting	nickel plated
Material screw connection	Brass
Mechanical data   Mounting data	
Mounting method	Schraubgewinde
Looking techniques	Schraubgewinde
Environmental characteristics   Climatic	
Operating temperature min.	-40 °C
Operating temperature max.	85 °C
Additional condition temperature range	depending on cable quality
Important installation notes	
•	District the connectors by quitable measures from machinical leads on the theory of the connectors by
Note on strain relief	Protect the connectors by suitable measures from mechanical loads, e.g. by the usage of cable ties.  Attention: Observe the permissible bending radii when laying cables, as the IP protection class can be
Note on bending radius	<b>Attention:</b> Observe the permissible bending radii when laying cables, as the IP protection class can be endangered by excessive bending forces.
Conformity	
Product standard	DIN EN 61076-2-114 (M8)
Installation   Cable	
Cable identification	071
Cable identification	971 BLID
Material wire insulation	PUR
Material wire insulation Amount wires	PUR 4
Material wire insulation  Amount wires  Outer diameter insulation	PUR 4 1,3 mm
Material wire insulation  Amount wires  Outer diameter insulation  Outer diameter tolerance core insulation	PUR 4 1,3 mm ± 5 %
Material wire insulation  Amount wires  Outer diameter insulation  Outer diameter tolerance core insulation  Conductor crosssection (wire)	PUR 4 1,3 mm ± 5 % 0,34 mm²
Material wire insulation  Amount wires  Outer diameter insulation  Outer diameter tolerance core insulation  Conductor crosssection (wire)  Min. operating temperature (static)	PUR 4 1,3 mm ± 5 % 0,34 mm² -40 °C
Material wire insulation  Amount wires  Outer diameter insulation  Outer diameter tolerance core insulation  Conductor crosssection (wire)  Min. operating temperature (static)  Max. operating temperature (fixed)	PUR 4 1,3 mm ± 5 % 0,34 mm² -40 °C 90 °C
Material wire insulation  Amount wires  Outer diameter insulation  Outer diameter tolerance core insulation  Conductor crosssection (wire)  Min. operating temperature (static)	PUR 4 1,3 mm ± 5 % 0,34 mm² -40 °C

The information in this Product-PDF has been compiled with the utmost care. Liability for the correctness completeness and topicality of the information is restricted to gross negligence. Version: 2024-05-06



chemical resistance	Good, application-related testing
Gasoline resistance	Good, application-related testing
Oil resistance	DIN EN 60811-404   Good, application-related testing
Bending radius (fixed)	5 x Outer diameter