

M12 female 90° A-cod. with cable LED

PVC 3x0.34 gy UL/CSA 5m

Female 90° M12, 4-pole 2× LED (PNP) bridged

Art-No. 7005 - M12 Lite - (plastic hexagonal screw) on request

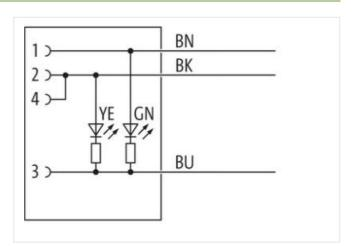
Plastic housings with good resistance against chemicals and oils.

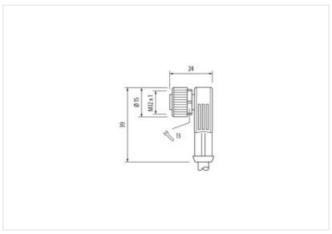
The resistance to aggressive media should be individually tested for your application. Further details on request. Further cable lengths on request.

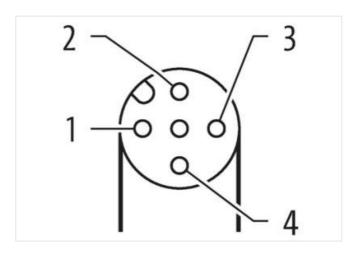
Link to Product

Illustration









Product may differ from Image











Cable length

5 m

Side 1



stay connected

inserted, screwed M12 M12 x 1 10 mm PUR SW13 IP65, IP66K, IP67 27279218 27279218 27279218 27279218 27279218 27279218 27279318 27060311 27060311 27060311 27060311 27060311 27060311
M12 x 1 10 mm PUR SW13 IP65, IP66K, IP67 27279218 27279218 27279218 27279218 27279218 27279218 27279218 27279218 27279218 27279218 27060311 27060311 27060311 27060311 EC001855
10 mm PUR SW13 IP65, IP66K, IP67 27279218 27279218 27279218 27279218 27279218 27279218 27279318 27279218 27279218 27279218 27060311 27060311 27060311 27060311 27060311
PUR SW13 IP65, IP66K, IP67 27279218 27279218 27279218 27279218 27279218 27279218 27279311 27060311 27060311 27060311 27060311 27060311
SW13 IP65, IP66K, IP67 27279218 27279218 27279218 27279218 27279218 27279318 27279318 27279318 27060311 27060311 27060311 27060311 27060311
IP65, IP66K, IP67 27279218 27279218 27279218 27279218 27279218 27060311 27060311 27060311 27060311 EC001855
27279218 27279218 27279218 27279218 27279218 27060311 27060311 27060311 27060311 EC001855
27279218 27279218 27279218 27060311 27060311 27060311 27060311 EC001855
27279218 27279218 27279218 27060311 27060311 27060311 27060311 EC001855
27279218 27279218 27060311 27060311 27060311 27060311 EC001855
27279218 27060311 27060311 27060311 27060311 EC001855
27060311 27060311 27060311 27060311 EC001855
27060311 27060311 27060311 EC001855
27060311 27060311 EC001855
27060311 EC001855
EC001855
85444290
4048879204033
1
24 V
18 V
30 V
30 V
4 A
green, yellow
M12 x 1
inserted, screwed
3
0,8 kV
I
Nickeled
nickel plated
Zinc die-casting
Zinc die-casting
inserted, screwed, Shaking protection
-25 °C
85 °C
depending on cable quality
Protect the connectors by suitable measures from mechanical loads, e.g. by the usage of cable ties.
i



stay connected

Note on bending radius

Attention: Observe the permissible bending radii when laying cables, as the IP protection class can be endangered by excessive bending forces.

	· · ·
Conformity	
Product standard	DIN EN 61076-2-101 (M12)
Installation Cable	
Cable identification	213
Cable Type	1
Jacket Color	gray
Type of Certificate	cURus
Amount stranding	1
Stranding	3 wires twisted
wire arrangement	brown, black, blue
Cable weigth	34,1 g/m
Material jacket	PVC
Shore hardness jacket	85 ± 5 Shore A
Freedom from ingredients (jacket)	lead-free, cadmium-free, CFC-free, silicone-free
Outer-diameter (jacket)	4,6 mm
Tolerance outer diameter (sheath)	± 5 %
Material wire insulation	PVC
Amount wires	3
Outer diameter insulation	1,25 mm
Outer diameter tolerance core insulation	± 5 %
Shore hardness wire insulation	45 ± 5 Shore D
Material properties wire insulation	good machinability
Ingredient freeness wire insulation	lead-free, cadmium-free, CFC-free, silicone-free
Amount strands (wire)	19
Diameter of single wires	0,15 mm
Conductor crosssection (wire)	0,34 mm ²
Material conductor wire	Stranded copper wire, bare
Conductor type (wire)	Strand class 5
Nominal voltage AC max.	300 V
Current load capacity (standard)	to DIN VDE 0298-4
Current load capacity min. wire	6 A
Electrical resistance line constant wire	57 Ω/km @ 20 °C
AC withstand voltage (wire - wire)	2 kV @ 60 s
Power frequency withstand voltage (wire - jacket)	2 kV @ 60 s
Min. operating temperature (static)	-30 °C
Max. operating temperature (fixed)	80 °C
Operating temperature min. (dynamic)	-5 °C
Operating temperature max. (dynamic)	80 °C
Flame resistance	IEC 60332-2-2 UL 1581 § 1100 FT2 UL 1581 § 1090
chemical resistance	Good, application-related testing
Gasoline resistance	Good, application-related testing
Oil resistance	Good, application-related testing DIN EN 60811-404
Bending radius (fixed)	5 x Outer diameter
Bending radius (dynamic)	10 x Outer diameter