

M12 female 90° A-cod. with cable LED

PUR 4x0.34 bk UL/CSA+drag ch. 1.5m

Female 90° M12, 4-pole 3× LED (PNP)

Art-No. 7005 - M12 Lite - (plastic hexagonal screw) on request


Plastic housings with good resistance against chemicals and oils.

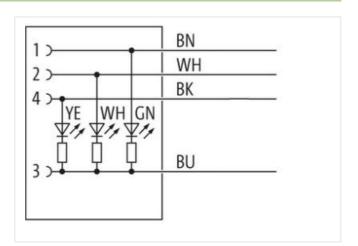
The resistance to aggressive media should be individually tested for your application. Further details on request.

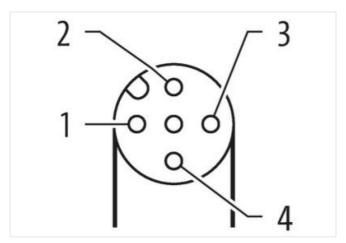
Further cable lengths on request.

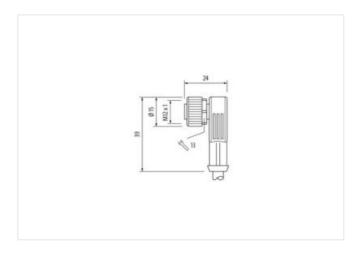
Link to Product

Illustration









Product may differ from Image











Cable length

1,5 m

Side 1

Tightening torque

0,6 Nm

The information in this Product-PDF has been compiled with the utmost care.

Liability for the correctness completeness and topicality of the information is restricted to gross negligence. Version: 2024-05-05



stay connected

Mounting method	inserted, screwed
Family construction form	M12
Thread	M12 x 1
suitable for corrugated tube (internal Ø)	10 mm
Coding	A
Material	PUR
Width across flats	SW13
Degree of protection (EN IEC 60529)	IP65, IP66K, IP67
Commercial data	
ECLASS-6.0	27279218
ECLASS-6.1	27279218
ECLASS-7.0	27279218
ECLASS-8.0	27279218
ECLASS-9.0	27060311
ECLASS-10.1	27060311
ECLASS-11.1	27060311
ECLASS-12.0	27060311
ETIM-5.0	EC001855
customs tariff number	85444290
GTIN	4048879635875
Packaging unit	1
Electrical data Supply	
Operating voltage DC	24 V
Operating voltage DC min.	18 V
Operating voltage DC max.	30 V
Operating voltage DC max. (UL-listed)	30 V
Current operating per contact max.	4 A
	47
Diagnostics	
Status indication LED	green, white, yellow
Installation Connection	
Mounting set	M12 x 1
Device protection Electrical	
Additional condition protection degree	inserted, screwed
Pollution Degree	3
Rated surge voltage	0,8 kV
Material group (IEC 60664-1)	T. Control of the con
Mechanical data Material data	
Coating locking	Nickeled
Coating of fitting	nickel plated
Locking material	Zinc die-casting
Material screw connection	Zinc die-casting
Mechanical data Mounting data	·
Mounting method	inserted, screwed, Shaking protection
Environmental characteristics Climatic	
Operating temperature min.	-25 °C
Operating temperature max.	85 °C
Additional condition temperature range	depending on cable quality
Important installation notes	District the connectors by suitable many and from the desired leads to the the connector of settle?
Note on strain relief	Protect the connectors by suitable measures from mechanical loads, e.g. by the usage of cable ties.
-	Attention: Observe the permissible bending radii when laying cables, as the IP protection class can be

The information in this Product-PDF has been compiled with the utmost care. Liability for the correctness completeness and topicality of the information is restricted to gross negligence. Version: 2024-05-05



stay connected

Conformity	
Product standard	DIN EN 61076-2-101 (M12)
Installation Cable	
Cable identification	661
Cable Type	3
Jacket Color	black
Type of Certificate	cURus
Amount stranding	1
Stranding	4 wires twisted
wire arrangement	brown, black, blue, white
Traversing distance (C-track)	5 m @ 25 °C horizontal
Cable weigth	37,4 g/m
Material jacket	PUR
Shore hardness jacket	90 ± 5 Shore A
Freedom from ingredients (jacket)	lead-free, cadmium-free, CFC-free, halogen-free, silicone-free
Outer-diameter (jacket)	5.1 mm
Tolerance outer diameter (sheath)	±5%
Material wire insulation	PP
Amount wires	4
Outer diameter insulation	1,45 mm
Outer diameter tolerance core insulation	± 5 %
Shore hardness wire insulation	65 ± 5 Shore D
Ingredient freeness wire insulation	lead-free, cadmium-free, CFC-free, halogen-free, silicone-free
Amount strands (wire)	42
Diameter of single wires	0,1 mm
Conductor crosssection (wire)	0,34 mm ²
Material conductor wire	Stranded copper wire, bare
Conductor type (wire)	strand class 6
Nominal voltage AC max.	600 V
Current load capacity (standard)	to DIN VDE 0298-4
Current load capacity min. wire	4,8 A
Electrical resistance line constant wire	60 Ω/km @ 20 °C
AC withstand voltage (wire - wire)	6 kV @ 60 s
Power frequency withstand voltage (wire - jacket)	6 kV @ 60 s
Min. operating temperature (static)	-40 °C
Min. operating temperature (static) Max. operating temperature (fixed)	-40 °C 90 °C
Max. operating temperature (fixed)	90 °C
Max. operating temperature (fixed) Operating temperature min. (dynamic)	90 °C -25 °C
Max. operating temperature (fixed) Operating temperature min. (dynamic) Operating temperature max. (dynamic)	90 °C -25 °C 90 °C
Max. operating temperature (fixed) Operating temperature min. (dynamic) Operating temperature max. (dynamic) UV resistance	90 °C -25 °C 90 °C DIN EN ISO 4892-2 A
Max. operating temperature (fixed) Operating temperature min. (dynamic) Operating temperature max. (dynamic) UV resistance Flame resistance	90 °C -25 °C 90 °C DIN EN ISO 4892-2 A IEC 60332-2-2 UL 1581 § 1090 UL 1581 § 1100 FT2
Max. operating temperature (fixed) Operating temperature min. (dynamic) Operating temperature max. (dynamic) UV resistance Flame resistance chemical resistance	90 °C -25 °C 90 °C DIN EN ISO 4892-2 A IEC 60332-2-2 UL 1581 § 1090 UL 1581 § 1100 FT2 Good, application-related testing
Max. operating temperature (fixed) Operating temperature min. (dynamic) Operating temperature max. (dynamic) UV resistance Flame resistance chemical resistance Gasoline resistance	90 °C -25 °C 90 °C DIN EN ISO 4892-2 A IEC 60332-2-2 UL 1581 § 1090 UL 1581 § 1100 FT2 Good, application-related testing Good, application-related testing
Max. operating temperature (fixed) Operating temperature min. (dynamic) Operating temperature max. (dynamic) UV resistance Flame resistance chemical resistance Gasoline resistance Oil resistance	90 °C -25 °C 90 °C DIN EN ISO 4892-2 A IEC 60332-2-2 UL 1581 § 1090 UL 1581 § 1100 FT2 Good, application-related testing Good, application-related testing Good, application-related testing DIN EN 60811-404
Max. operating temperature (fixed) Operating temperature min. (dynamic) Operating temperature max. (dynamic) UV resistance Flame resistance chemical resistance Gasoline resistance Oil resistance Bending radius (fixed)	90 °C -25 °C 90 °C DIN EN ISO 4892-2 A IEC 60332-2-2 UL 1581 § 1090 UL 1581 § 1100 FT2 Good, application-related testing Good, application-related testing Good, application-related testing DIN EN 60811-404 5 x Outer diameter
Max. operating temperature (fixed) Operating temperature min. (dynamic) Operating temperature max. (dynamic) UV resistance Flame resistance chemical resistance Gasoline resistance Oil resistance Bending radius (fixed) Bending radius (dynamic)	90 °C -25 °C 90 °C DIN EN ISO 4892-2 A IEC 60332-2-2 UL 1581 § 1090 UL 1581 § 1100 FT2 Good, application-related testing Good, application-related testing Good, application-related testing DIN EN 60811-404 5 x Outer diameter 10 x Outer diameter
Max. operating temperature (fixed) Operating temperature min. (dynamic) Operating temperature max. (dynamic) UV resistance Flame resistance chemical resistance Gasoline resistance Oil resistance Bending radius (fixed) Bending radius (dynamic) Travel speed (C-track)	90 °C -25 °C 90 °C DIN EN ISO 4892-2 A IEC 60332-2-2 UL 1581 § 1090 UL 1581 § 1100 FT2 Good, application-related testing Good, application-related testing Good, application-related testing DIN EN 60811-404 5 x Outer diameter 10 x Outer diameter 5 Mio. @ 25 °C