

M12 male 0° A-cod. with cable shielded

PVC 4x0.34 shielded gy 10m


Male straight M12, 4-pole A-coded shielded

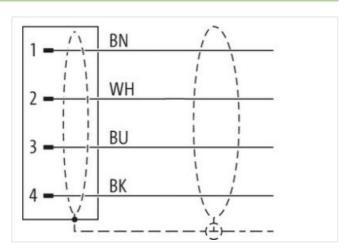
Plastic housings with good resistance against chemicals and oils.

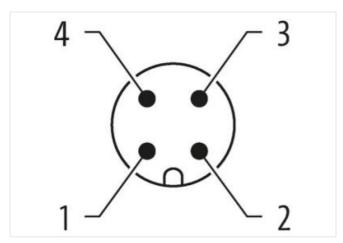
The resistance to aggressive media should be individually tested for your application. Further details on request. Further cable lengths on request.

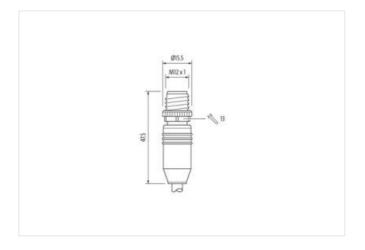
Link to Product

Illustration









Product may differ from Image









Cable length

10 m

Side 1

Tightening torque 0,6 Nm



stay connected

Mounting method	inserted engaged
Mounting method	inserted, screwed
Coating contact	gold plated
Family construction form	M12 M12 x 1
Thread	
Coding	A Constraint
Material contact Material	Copper alloy PUR
No. of poles Width across flats	4 SW13
Degree of protection (EN IEC 60529)	IP65, IP66K, IP67
Side 2	ii 65, ii 66K, ii 67
Stripping length (jacket)	20 mm
Coating contact	gold plated
Commercial data	20-1- Paris
	27270310
ECLASS-6.0 ECLASS-6.1	27279218
ECLASS-6.1 ECLASS-7.0	27279218 27279218
ECLASS-7.0	27279218
ECLASS-9.0	27060311
ECLASS-9.0	27060311
ECLASS-10.1	27060311
ECLASS-11.1	27060311
ETIM-5.0	EC001855
customs tariff number	85444290
GTIN	4048879201308
Packaging unit	1
Electrical data Supply	
Operating voltage AC max.	60 V
Operating voltage DC max.	60 V
Current operating per contact max.	4 A
Diagnostics	
Status indication LED	no
Installation Connection	
	••
Stripping length (jacket)	20 mm
Mounting set	M12 x 1
Device protection Electrical	
Additional condition protection degree	inserted, screwed
Pollution Degree	3
Rated surge voltage	1,5 kV
Material group (IEC 60664-1)	I
Mechanical data Material data	
Coating locking	Nickeled
Coating of fitting	nickel plated
Locking material	Zinc die-casting
Material screw connection	Zinc die-casting
Mechanical data Mounting data	
Mounting method	inserted, screwed, Shaking protection
Environmental characteristics Climatic	
Operating temperature min.	-25 °C
	-25 °C 85 °C depending on cable quality

The information in this Product-PDF has been compiled with the utmost care. Liability for the correctness completeness and topicality of the information is restricted to gross negligence. Version: 2024-05-17



stay connected

mportant installation notes	
ote on strain relief	Protect the connectors by suitable measures from mechanical loads, e.g. by the usage of cable ties.
ote on bending radius	Attention: Observe the permissible bending radii when laying cables, as the IP protection class can be endangered by excessive bending forces.
Conformity	
roduct standard	DIN EN 61076-2-101 (M12)
nstallation Cable	
•	000
able identification	330
acket Color	gray
mount stranding	1
tranding	4 wires twisted
tranding factor min.	74 mm
tranding factor max.	74 mm
able shielding (type)	copper braid, tinned
able shielding (coverage)	85 %
anding	Fleece, Foil
rire arrangement	brown, black, blue, white
able weigth	53,9 g/m
laterial jacket	PVC
hore hardness jacket	85 Shore A
reedom from ingredients (jacket)	lead-free, cadmium-free, CFC-free
outer-diameter (jacket)	5,9 mm
olerance outer diameter (sheath)	±5%
laterial wire insulation	PVC
mount wires	4
outer diameter insulation	1,4 mm
outer diameter tolerance core insulation	±5%
hore hardness wire insulation	85 Shore A
ngredient freeness wire insulation	lead-free, cadmium-free, CFC-free
mount strands (wire)	42
iameter of single wires	0,1 mm
conductor crosssection (wire)	0,34 mm²
laterial conductor wire	Stranded copper wire, bare
conductor type (wire)	strand class 6
lax. rated voltage (conductor - conductor)	500 V
lax. rated voltage (conductor - ground)	300 V
current load capacity (standard)	to DIN VDE 0298-4
current load capacity min. wire	4,8 A
lectrical resistance line constant wire	57 Ω/km @ 20 °C
C withstand voltage (wire - wire)	1,5 kV @ 60 s
ower frequency withstand voltage (wire -	1,5 kV @ 60 s
C withstand voltage (wire - shield)	1,5 kV @ 60 s
lin. operating temperature (static)	-30 °C
lax. operating temperature (fixed)	80 °C
operating temperature min. (dynamic)	-5 ℃
perating temperature max. (dynamic)	70 °C
lame resistance	UL 1581 § 1100 FT2 IEC 60332-2-2 UL 1581 § 1090
hemical resistance	Good, application-related testing
asoline resistance	Good, application-related testing
oil resistance	Good, application-related testing DIN EN 60811-404