

## M12 female 0° A-cod. with cable shielded

PUR 3x0.34 shielded bk UL/CSA+drag ch. 30m

Female straight M12, 3-pole shielded


with cable sleeves

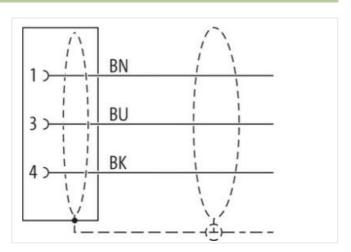
Plastic housings with good resistance against chemicals and oils.

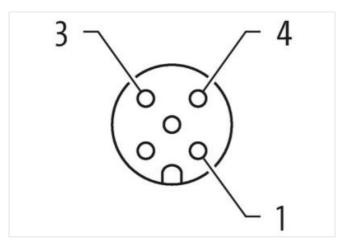
The resistance to aggressive media should be individually tested for your application. Further details on request. Further cable lengths on request.

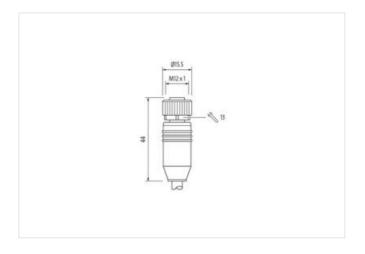
## **Link to Product**

## Illustration









Product may differ from Image













Cable length

30 m

Side 1

Tightening torque

0,6 Nm

The information in this Product-PDF has been compiled with the utmost care.

Liability for the correctness completeness and topicality of the information is restricted to gross negligence. Version: 2024-05-21



stay connected

Mounting method	inserted, screwed
Family construction form	M12
Thread	M12 x 1
Coding	A
Material	PUR
Width across flats	SW13
Degree of protection (EN IEC 60529)	IP65, IP66K, IP67
Commercial data	
ECLASS-6.0	27279218
ECLASS-6.1	27279218
ECLASS-7.0	27279218
ECLASS-8.0	27279218
ECLASS-9.0	27060311
ECLASS-10.1	27060311
ECLASS-11.1	27060311
ECLASS-12.0	27060311
ETIM-5.0	EC001855
customs tariff number	85444290
GTIN	4048879676168
Packaging unit	1
Electrical data   Supply	
Operating voltage AC max.	60 V
Operating voltage DC max.	60 V
Operating voltage AC (UL-listed)	30 V
Operating voltage DC (UL-listed)	30 V
Current operating per contact max.	4 A
Installation   Connection	
Mounting set	M12 x 1
Device protection   Electrical	
Additional condition protection degree	inserted, screwed
Pollution Degree	3
Rated surge voltage	1,5 kV
Material group (IEC 60664-1)	T T
Mechanical data   Material data	
Coating locking	Nickeled
Coating of fitting	nickel plated
Locking material	Zinc die-casting
Material screw connection	Zinc die-casting
Mechanical data   Mounting data	
Mounting method	inserted, screwed, Shaking protection
Environmental characteristics   Climatic	
Operating temperature min.	-25 °C
Operating temperature max.	85 °C
Additional condition temperature range	depending on cable quality
Important installation notes	
Note on strain relief	Protect the connectors by suitable measures from mechanical loads, e.g. by the usage of cable ties.
Note on bending radius	Attention: Observe the permissible bending radii when laying cables, as the IP protection class can be endangered by excessive bending forces.
Conformity	
Product standard	DIN EN 61076-2-101 (M12)
Installation   Cable	
installation   Capie	



## stay connected

Cable Type	Cable identification	640
Jacket Color Type of Certificate Type of Certificate URus Amount stranding 1 Stranding 3 vires twisted Cabbe shielding (type) Cabbe shielding (type) Cabbe shielding (coverage) 80 % Banding Filecco, Foil Wire arrangement Filecco, Foil Banding Filecco, Foil Filecco, Foil Banding Filecco, Foil Filecco, Foil Banding Filecco, Foil Ba		
Type of Certificate	-	
Amount stranding         1           Stranding         3 wires twisted           Cable shielding (type)         copper braid, tinned           Cable shielding (coverage)         80 %           Banding         Fleece, Foll           wire arrangement         brown, black, blue           Cable weigh         44 g/m           Material jacket         PUR           Shore hardness jacket         90 ± 5 Shore A           Freedon from ingredients (jacket)         lead-free, cadmium-free, CFC-free, halogen-free, silicone-free           Cluter-diameter (jacket)         5 mm           Tolerance outer diameter (sheath)         ± 5 %           Material wire insulation         PP           Amount wires         3           Outer diameter insulation         1,25 mm           Outer diameter insulation         1,0 mm           Ingredient treeness wire insulation         70 + 5 Shore D           Ingredient treeness wire insulation         70 + 5 Shore D           Ingredient treeness wire insulation         70 + 5 Shore D           Ingredient treeness wire insulation         70 + 5 Shore D <td></td> <td></td>		
Stranding		
Cable shielding (type)         copper braid, tinned           Cable shielding (coverage)         80 %           Banding         Fleeco, Foll           wire arrangement         brown, black, blue           Cable weight         44 g/m           Material jacket         PUR           Shore hardness jacket         90 ± 5 Shore A           Freedom from ingredients (jacket)         lead-free, eadminum-free, CFC-free, halogen-free, sillicone-free           Cute-diameter (jacket)         5 mm           Tolerance outer diameter (jacket)         5 mm           Amount wire         3           Outer diameter insulation         PP           Amount wire insulation         1,25 mm           Outer diameter insulation         1,25 mm           Outer diameter insulation         70 ± 5 Shore D           Ingredient freeness wire insulation         70 ± 5 Shore D           Ingredient freeness wire insulation         80 ± 5 Shore D           Ingredient freeness wire insulation         9.3 mm²           Metalist and Station (wire)         4.2           Diameter of single wires         0,1 mm           Conductor crossection (wire)         0,34 mm²           Material works (wire)         5 m ½ 25 °C   Hoxizontal           Nominal voltage AC max.		3 wires twisted
Cable shielding (coverage)         80 %           Banding         Fleece, Foll           wire arrangement         brown, black, blue           Cable weigth         44 g/m           Material jacket         PUR           Shore hardness glacket         90 ± 5 Shore A           Freedom from ingredients (jacket)         lead-free, cadmium-free, CFC-free, halogen-free, silicone-free           Outer-diameter (jacket)         5 mm           Tolerance outer diameter (sheath)         ± 5 %           Material wire insulation         PP           Amount wires         3           Outer-diameter insulation         1,25 mm           Outer diameter blerance core insulation         ± 5 %           Shore hardness wire insulation         1,25 mm           Outer diameter oflerance core insulation         ± 5 %           Shore hardness wire insulation         1,25 mm           Contraction of single wires         0,1 mm           Conductor of single wires         0,1 mm           Conductor (type (wire)         \$ stranded copper wire, bare           Conductor (type (wire)         \$ stranded copper wire, bare           Conductor (type (wire)         \$ \$ modes of the proper wire, bare           Conductor (type (wire)         \$ \$ modes of the proper wire, bare		
Banding         Fleece, Foil           wire arrangement         brown, black, blue           Cable weight         44 ym           Material jackel         PUR           Shore hardness jaket         PUR           Shore hardness jaket         PUR           Shore hardness jaket         90 ± 5 Shore A           Freedom from ingredients (jacket)         lead-free, cadmium-free, CFC-free, halogen-free, silicone-free           Outer diameter (gabet)         5 mm           Tolerance outer diameter (sheath)         ± 5 %           Amount wires         3           Outer diameter folerance core insulation         1,25 mm           Outer diameter tolerance core insulation         1,25 mm           Outer diameter folerance core insulation         1,25 mm           Toll or gardiance free cadmiumter fole cand compare wive		
wire arrangement         brown, black, blue           Cable weigh         44 g/m           Material jacket         PUR           Shore hardness jacket         90 ± 5 Shore A           Freedom from ingredients (jacket)         lead-free, cadmium-free, CFC-free, halogen-free, silicone-free           Outer-diameter (jacket)         5 mm           Tolerance outer diameter (sheath)         ± 5 %           Material wire insulation         PP           Amount wires         3           Outer diameter tolerance core insulation         1,25 mm           Outer diameter tolerance core insulation         2 5 %           Shore hardness wire insulation         7,25 Shore D           Ingredient freeness wire insulation         lead-free, cadmium-free, CFC-free, halogen-free, silicone-free           Amount strands (wire)         42           Dameter of single wires         0,1 mm           Conductor respection (wire)         0,34 mm²           Material conductor wire         Stranded copper wire, bare           Conductor type (wire)         strand class 6           Traversing distance (C-track)         5 m @ 25 °C   horizontal           Nominal voltage AC max.         300 V           Current load capacity (standard)         10 DIN VDE 0298-4           Current load capacity min. wire </td <td></td> <td></td>		
Cable weight         44 g/m           Material jacket         PUR           Shore hardness jacket         90 ± 5 Shore A           Freedom from ingredients (jacket)         lead-free, cadmium-free, CFC-free, halogen-free, silicone-free           Outer-diameter (jacket)         5 mm           Tolerance outer diameter (sheath)         ± 5 %           Material wire insulation         PP           Amount wires         3           Outer diameter tolerance core insulation         1,25 mm           Under diameter tolerance core insulation         1,25 mm           Under diameter tolerance core insulation         70 ± 5 Shore D           Ingredient freeness wire insulation         70 ± 5 Shore D           Ingredient freeness wire insulation         1,25 mm           Amount strands (wire)         42           Diameter of single wires         0,1 mm           Conductor or sessection (wire)         0,34 mm²           Material conductor wire         Stranded copper wire, bare           Conductor type (wire)         strand class 6           Traversing distance (C-track)         5 m @ 25 °C   horizontal           Nominal voltage (x max.         300 Y           Current load capacity (standard)         to DIN VDE 0298-4           Current load capacity (standard)         to		· · · · · · · · · · · · · · · · · · ·
Material jacket         PUR           Shore hardness jacket         90 ± 5 Shore A           Freedom from ingredients (jacket)         lead-free, cadmium-free, CFC-free, halogen-free, silicone-free           Outer-diameter (jacket)         5 mm           Tolerance outer diameter (sheath)         ± 5 %           Material wire insulation         PP           Amount wires         3           Outer diameter insulation         1.25 mm           Outer diameter rolerance core insulation         ± 5 %           Shore hardness wire insulation         70 ± 5 Shore D           Ingredient freeness wire insulation         lead-free, cadmium-free, CFC-free, halogen-free, silicone-free           Amount strands (wire)         42           Diameter of single wires         0.1 mm           Conductor or specific (wire)         0.34 mm²           Material conductor wire         Strand class 6           Conductor type (wire)         strand class 6           Taversing distance (C-track)         5 m @ 25 °C   horizontal           Nominal voltage AC max.         300 V           Current load capacity sitandard         to DIN VE 0298-4           Current load capacity sitandard         to DIN VE 0298-4           Current load capacity sitand voltage (wire - shield)         2 kV @ 60 s <td< td=""><td></td><td></td></td<>		
Shore hardness jacket         90 ± 5 Shore A           Freedom from ingredients (jacket)         lead-free, cadmium-free, CFC-free, halogen-free, silicone-free           Outer-diameter (jacket)         5 mm           Tolerance outer diameter (sheath)         ± 5 %           Material wire insulation         PP           Armount wires         3           Outer diameter Insulation         1,25 mm           Outer diameter Insulation         70 ± 5 Shore D           Ingredient freeness wire insulation         1 ± 5 %           Shore hardness wire insulation         1 ± 5 %           Shore shardness wire insulation         1 ± 25 mm           Ingredient freeness were insulation         4 ± 2           Ingredient freeness were insulation         7 0,1 mm           Conductor wise         5 transcription         4 ± 2           Diameter of single wires         0,1 mm           Conductor wire         Stranded copper wire, bare           Conductor type (wire)         strand class 6           Traversing distance (C-track)         5 m @ 25 °C   horizontal           Nominal voitage AC max.		
Freedom from ingredients (jacket)         lead-free, cadmium-free, CFC-free, halogen-free, silicone-free           Outer-diameter (jacket)         5 mm           Tolerance outer diameter (sheath)         ± 5 %           Material wire insulation         PP           Amount wires         3           Outer diameter insulation         ± 5 %           Shore hardness wire insulation         ± 5 %           Shore hardness wire insulation         ± 5 %           Shore hardness wire insulation           1,25 mm           Under diameter folerance ore insulation           1,25 mm           Ingredient freeness wire insulation           1,25 mm           Amount strands (wire)         42           Diameter of single wires         0,1 mm           Conductor crosssection (wire)         0,34 mm²           Material conductor wire         Stranded copper wire, bare           Taversing distance (C-track)         5 m @ 25 °C   horizontal           Nominal voltage AC max.         300 V           Current load capacity min. wire         6 A           Electrical resistance line constant wire         57 Ω/km @ 20 °C           AC withstand voltage (wire - wire)         2 kV @ 60 s           Power frequency withstand voltage (wire - shield)         2 kV @ 60 s           Min. operating temperatu		90 ± 5 Shore A
Outer-diameter (jacket)         5 mm           Tolerance outer diameter (sheath)         ± 5 %           Material wire insulation         PP           Amount wires         3           Outer diameter insulation         1,25 mm           Outer diameter insulation         ± 5 %           Shore hardness wire insulation         70 ± 5 Shore D           Ingredient freeness wire insulation         lead-free, cadmium-free, CFC-free, halogen-free, silicone-free           Amount strands (wire)         42           Diameter of single wires         0,1 mm           Conductor orosssection (wire)         0,34 mm²           Material conductor wire         Stranded copper wire, bare           Conductor type (wire)         strand class 6           Traversing distance (C-track)         5 m @ 25° (1 horizontal           Nominal voltage AC max.         300 V           Current load capacity (standard)         to DIN VDE 0298-4           Current load capacity (standard)         to DIN VDE 0298-4           Electrical resistance line constant wire         57 Qikm @ 20° C           AC withstand voltage (wire - wire)         2 kV @ 60 s           Power frequency withstand voltage (wire - sheld)         2 kV @ 60 s           Min. operating temperature (static)         40° C           Max. opera	·	
Tolerance outer diameter (sheath)         ± 5 %           Material wire insulation         PP           Amount wires         3           Outer diameter insulation         1,25 mm           Outer diameter tolerance core insulation         ± 5 %           Shore hardness wire insulation         70 ± 5 Shore D           Ingredient freeness wire insulation         lead-free, cadmium-free, CFC-free, halogen-free, silicone-free           Amount strands (wire)         42           Diameter of single wires         0,1 mm           Conductor crosssection (wire)         0,34 mm²           Material conductor wire         Stranded copper wire, bare           Conductor type (wire)         strand class 6           Traversing distance (C-track)         5 m @ 25 °C   horizontal           Nominal voltage AC max.         300 V           Current load capacity (standard)         to DIN VDE 0298-4           Current load capacity (wire)         2 kV @ 60 s           Electrical resistance line constant wire         57 Ω/km @ 20 °C           AC withstand voltage (wire - wire)         2 kV @ 60 s           Power frequency withstand voltage (wire - sheld)         2 kV @ 60 s           Min. operating temperature (static)         40 °C           Max. operating temperature (static)         80 °C / 90 °C @ 100000 h Operat		
Amount wires   3   3   3   3   3   3   3   3   3		+5%
Amount wires         3           Outer diameter insulation         1,25 mm           Outer diameter tolerance core insulation         ± 5 %           Shore hardness wire insulation         70 ± 5 Shore D           Ingredient freeness wire insulation         lead-free, cadmium-free, CFC-free, halogen-free, silicone-free           Amount strands (wire)         42           Diameter of single wires         0,1 mm           Conductor crossection (wire)         0,34 mm²           Material conductor wire         Stranded copper wire, bare           Conductor type (wire)         stranded copper wire, bare           Traversing distance (C-track)         5 m @ 25 °C   horizontal           Nominal voltage AC max.         300 V           Current load capacity (standard)         to DIN VDE 0298-4           Current load capacity (standard)         to DIN VDE 0298-4           Current load capacity (wire wire)         2 kV @ 60 s           Power frequency withstand voltage (wire - wire)         2 kV @ 60 s           Power frequency withstand voltage (wire - shield)         2 kV @ 60 s           AG withstand voltage (wire - shield)         2 kV @ 60 s           Min. operating temperature (static)         40 °C           Max. operating temperature (fixed)         80 °C / 90 °C @ 10000 h Operation           Operating t		
Outer diameter insulation         1,25 mm           Outer diameter tolerance core insulation         ± 5 %           Shore hardness wire insulation         70 ± 5 Shore D           Ingredient freeness wire insulation         lead-free, cadmium-free, CFC-free, halogen-free, silicone-free           Amount strands (wire)         42           Diameter of single wires         0,1 mm           Conductor oxissection (wire)         0,34 mm²           Material conductor wire         Stranded copper wire, bare           Conductor type (wire)         strand class 6           Traversing distance (C-track)         5 m @ 25 °C   horizontal           Nominal voltage AC max.         300 V           Current load capacity (standard)         to DIN VDE 0298-4           Current load capacity min. wire         6 A           Electrical resistance line constant wire         57 Ω/km @ 20 °C           AC withstand voltage (wire - wire)         2 kV @ 60 s           Power frequency withstand voltage (wire - shield)         2 kV @ 60 s           AC withstand voltage (wire - shield)         2 kV @ 60 s           Min. operating temperature (fixed)         30 °C / 90 °C @ 10000 h Operation           Max. operating temperature (fixed)         80 °C / 90 °C @ 10000 h Operation           Operating temperature min. (dynamic)         225 °C		
Outer diameter tolerance core insulation       ± 5 %         Shore hardness wire insulation       70 ± 5 Shore D         Ingredient freeness wire insulation       lead-free, cadmium-free, CFC-free, halogen-free, silicone-free         Amount strands (wire)       42         Diameter of single wires       0,1 mm         Conductor crosssection (wire)       0,34 mm²         Material conductor wire       Stranded copper wire, bare         Conductor type (wire)       strand class 6         Traversing distance (C-track)       5 m @ 25 °C   horizontal         Nominal voltage AC max.       300 V         Current load capacity (standard)       to DIN VDE 0298-4         Current load capacity min. wire       6 A         Electrical resistance line constant wire       57 Q/km @ 20 °C         AC withstand voltage (wire - wire)       2 kV @ 60 s         Power frequency withstand voltage (wire - shield)       2 kV @ 60 s         Min. operating temperature (static)       40 °C         Max. operating temperature (fixed)       80 °C / 90 °C @ 10000 h Operation         Operating temperature max. (dynamic)       -25 °C         Operating temperature max. (dynamic)       80 °C / 90 °C @ 10000 h Operation         UV resistance       DIN EN ISO 4892-2 A         Flame resistance       Good, application-related tes		
Shore hardness wire insulation 70 ± 5 Shore D Ingredient freeness wire insulation lead-free, cadmium-free, CFC-free, halogen-free, silicone-free Amount strands (wire) 42 Diameter of single wires 0,1 mm Conductor crosssection (wire) 0,34 mm² Material conductor wire Stranded copper wire, bare Conductor type (wire) strand class 6 Traversing distance (C-track) 5 m @ 25 °C   horizontal Nominal voltage AC max. 300 V Current load capacity (standard) to DIN VDE 0298-4 Current load capacity (standard) to DIN VDE 0298-4 Current load capacity (wire - wire) 2 kV @ 60 s Electrical resistance line constant wire 57 Ω/km @ 20 °C AC withstand voltage (wire - wire) 2 kV @ 60 s Power frequency withstand voltage (wire - shield) 2 kV @ 60 s AC withstand voltage (wire - shield) 40 °C Max. operating temperature (fixed) 80 °C 90 °C @ 10000 h Operation Operating temperature (fixed) 80 °C /90 °C @ 10000 h Operation UV resistance DIN EN ISO 4892-2 A Flame resistance Good, application-related testing Gasoline resistance Good, application-related testing   DIN EN 60811-404 Bending radius (fixed) 5 x Outer diameter		·
Ingredient freeness wire insulation lead-free, cadmium-free, CFC-free, halogen-free, silicone-free  Amount strands (wire) 42  Diameter of single wires 0,1 mm  Conductor crosssection (wire) 0,34 mm²  Material conductor wire Stranded copper wire, bare  Conductor type (wire) strand class 6  Traversing distance (C-track) 5 m @ 25 °C   horizontal  Nominal voltage AC max. 300 V  Current load capacity (standard) to DIN VDE 0298-4  Current load capacity (standard) to DIN VDE 0298-4  Current load capacity (standard) 2 kV @ 60 s  Power frequency withstand voltage (wire - wire) 2 kV @ 60 s  Power frequency withstand voltage (wire - shield) 2 kV @ 60 s  AC withstand voltage (wire - shield) 2 kV @ 60 s  AC withstand voltage (wire - shield) 30 °C / 90 °C @ 10000 h Operation  Operating temperature (fixed) 80 °C / 90 °C @ 10000 h Operation  Operating temperature max. (dynamic) -25 °C  Operating temperature max. (dynamic) 80 °C / 90 °C @ 10000 h Operation  UV resistance DIN En ISO 4892-2 A  Flame resistance Good, application-related testing  Gasoline resistance Good, application-related testing  Gil resistance Good, application-related testing   DIN EN 60811-404  Bending radius (fixed) 5 x Outer diameter	Shore hardness wire insulation	
Amount strands (wire) 42  Diameter of single wires 0,1 mm  Conductor crosssection (wire) 0,34 mm²  Material conductor wire Stranded copper wire, bare Conductor type (wire) strand class 6  Traversing distance (C-track) 5 m @ 25 °C   horizontal  Nominal voltage AC max. 300 V  Current load capacity (standard) to DIN VDE 0298-4  Current load capacity min. wire 6 A  Electrical resistance line constant wire 57 Ω/km @ 20 °C  AC withstand voltage (wire - wire) 2 kV @ 60 s  Power frequency withstand voltage (wire - wire) 2 kV @ 60 s  AC withstand voltage (wire - shield) 2 kV @ 60 s  Min. operating temperature (static) -40 °C  Max. operating temperature (fixed) 80 °C / 90 °C @ 10000 h Operation  Operating temperature min. (dynamic) -25 °C  Operating temperature max. (dynamic) 80 °C / 90 °C @ 10000 h Operation  UV resistance DIN EN ISO 4892-2 A  Flame resistance UL 1581 § 1100 FT2   UL 1581 § 1090   IEC 60332-2-2  chemical resistance Good, application-related testing  Gasoline resistance Good, application-related testing  Oil resistance Good, application-related testing   DIN EN 60811-404  Bending radius (fixed) 5 x Outer diameter		
Diameter of single wires 0,1 mm  Conductor crosssection (wire) 0,34 mm²  Material conductor wire Stranded copper wire, bare  Conductor type (wire) strand class 6  Traversing distance (C-track) 5 m @ 25 °C   horizontal  Nominal voltage AC max. 300 V  Current load capacity (standard) to DIN VDE 0298-4  Current load capacity gisnadard) to DIN VDE 0298-4  Current load capacity min. wire 6 A  Electrical resistance line constant wire 57 Ω/km @ 20 °C  AC withstand voltage (wire - wire) 2 kV @ 60 s  Power frequency withstand voltage (wire - aicket) 2 kV @ 60 s  AC withstand voltage (wire - shield) 2 kV @ 60 s  AC withstand voltage (wire - shield) 2 kV @ 60 s  Min. operating temperature (static) -40 °C  Max. operating temperature (fixed) 80 °C / 90 °C @ 10000 h Operation  Operating temperature min. (dynamic) -25 °C  Operating temperature max. (dynamic) 80 °C / 90 °C @ 10000 h Operation  UV resistance DIN EN ISO 4892-2 A  Flame resistance UL 1581 § 1100 FTZ   UL 1581 § 1090   IEC 60332-2-2  chemical resistance Good, application-related testing  Gasoline resistance Good, application-related testing  Gil resistance Good, application-related testing   DIN EN 60811-404  Bending radius (fixed) 5 x Outer diameter	-	
Conductor crosssection (wire)  Material conductor wire  Stranded copper wire, bare  Conductor type (wire)  strand class 6  Traversing distance (C-track)  S m @ 25 °C   horizontal  Nominal voltage AC max.  300 V  Current load capacity (standard)  Current load capacity (standard)  Electrical resistance line constant wire  S T \( \Omega  N \in	· · ·	
Material conductor wire       Stranded copper wire, bare         Conductor type (wire)       strand class 6         Traversing distance (C-track)       5 m @ 25 °C   horizontal         Nominal voltage AC max.       300 V         Current load capacity (standard)       to DIN VDE 0298-4         Current load capacity min. wire       6 A         Electrical resistance line constant wire       57 Ω/km @ 20 °C         AC withstand voltage (wire - wire)       2 kV @ 60 s         Power frequency withstand voltage (wire - shield)       2 kV @ 60 s         AC withstand voltage (wire - shield)       2 kV @ 60 s         Min. operating temperature (static)       -40 °C         Max. operating temperature (static)       -40 °C         Max. operating temperature in. (dynamic)       -25 °C         Operating temperature min. (dynamic)       -25 °C         Operating temperature max. (dynamic)       80 °C / 90 °C @ 10000 h Operation         UV resistance       DIN EN ISO 4892-2 A         Flame resistance       UL 1581 § 1100 FT2   UL 1581 § 1090   IEC 60332-2-2         chemical resistance       Good, application-related testing         Gasoline resistance       Good, application-related testing   DIN EN 60811-404         Bending radius (fixed)       5 x Outer diameter		·
Conductor type (wire)       strand class 6         Traversing distance (C-track)       5 m @ 25 °C   horizontal         Nominal voltage AC max.       300 V         Current load capacity (standard)       to DIN VDE 0298-4         Current load capacity min. wire       6 A         Electrical resistance line constant wire       57 Ω/km @ 20 °C         AC withstand voltage (wire - wire)       2 kV @ 60 s         Power frequency withstand voltage (wire - shield)       2 kV @ 60 s         AC withstand voltage (wire - shield)       2 kV @ 60 s         Min. operating temperature (static)       -40 °C         Max. operating temperature (fixed)       80 °C / 90 °C @ 10000 h Operation         Operating temperature min. (dynamic)       -25 °C         Operating temperature max. (dynamic)       80 °C / 90 °C @ 10000 h Operation         UV resistance       DIN EN ISO 4892-2 A         Flame resistance       UL 1581 § 1100 FT2   UL 1581 § 1090   IEC 60332-2-2         chemical resistance       Good, application-related testing         Gasoline resistance       Good, application-related testing   DIN EN 60811-404         Bending radius (fixed)       5 x Outer diameter	. ,	·
Traversing distance (C-track) 5 m @ 25 °C   horizontal  Nominal voltage AC max. 300 V  Current load capacity (standard) to DIN VDE 0298-4  Current load capacity min. wire 6 A  Electrical resistance line constant wire 57 Ω/km @ 20 °C  AC withstand voltage (wire - wire) 2 kV @ 60 s  Power frequency withstand voltage (wire - jacket) 2 kV @ 60 s  AC withstand voltage (wire - shield) 2 kV @ 60 s  AC withstand voltage (wire - shield) 2 kV @ 60 s  Min. operating temperature (static) -40 °C  Max. operating temperature (fixed) 80 °C / 90 °C @ 10000 h Operation  Operating temperature min. (dynamic) -25 °C  Operating temperature max. (dynamic) 80 °C / 90 °C @ 10000 h Operation  UV resistance DIN EN ISO 4892-2 A  Flame resistance UL 1581 § 1100 FT2   UL 1581 § 1090   IEC 60332-2-2  chemical resistance Good, application-related testing  Gasoline resistance Good, application-related testing  Oil resistance Good, application-related testing   DIN EN 60811-404  Bending radius (fixed) 5 x Outer diameter		
Nominal voltage AC max.  300 V  Current load capacity (standard)  to DIN VDE 0298-4  Current load capacity min. wire  6 A  Electrical resistance line constant wire  57 Ω/km @ 20 °C  AC withstand voltage (wire - wire)  2 kV @ 60 s  Power frequency withstand voltage (wire - iacket)  AC withstand voltage (wire - shield)  2 kV @ 60 s  AC withstand voltage (wire - shield)  2 kV @ 60 s  Min. operating temperature (static)  40 °C  Max. operating temperature (fixed)  80 °C / 90 °C @ 10000 h Operation  Operating temperature min. (dynamic)  -25 °C  Operating temperature max. (dynamic)  80 °C / 90 °C @ 10000 h Operation  UV resistance  DIN EN ISO 4892-2 A  Flame resistance  UL 1581 § 1100 FT2   UL 1581 § 1090   IEC 60332-2-2  chemical resistance  Good, application-related testing  Gasoline resistance  Good, application-related testing  Oil resistance  Good, application-related testing   DIN EN 60811-404  Bending radius (fixed)  5 x Outer diameter		
Current load capacity (standard) to DIN VDE 0298-4  Current load capacity min. wire 6 A  Electrical resistance line constant wire 57 Ω/km @ 20 °C  AC withstand voltage (wire - wire) 2 kV @ 60 s  Power frequency withstand voltage (wire - jacket) 2 kV @ 60 s  AC withstand voltage (wire - shield) 2 kV @ 60 s  Min. operating temperature (static) -40 °C  Max. operating temperature (fixed) 80 °C / 90 °C @ 10000 h Operation  Operating temperature min. (dynamic) -25 °C  Operating temperature max. (dynamic) 80 °C / 90 °C @ 10000 h Operation  UV resistance DIN EN ISO 4892-2 A  Flame resistance UL 1581 § 1100 FT2   UL 1581 § 1090   IEC 60332-2-2  chemical resistance Good, application-related testing  Gasoline resistance Good, application-related testing   DIN EN 60811-404  Bending radius (fixed) 5 x Outer diameter		·
Current load capacity min. wire       6 A         Electrical resistance line constant wire       57 Ω/km @ 20 °C         AC withstand voltage (wire - wire)       2 kV @ 60 s         Power frequency withstand voltage (wire - jacket)       2 kV @ 60 s         AC withstand voltage (wire - shield)       2 kV @ 60 s         Min. operating temperature (static)       -40 °C         Max. operating temperature (fixed)       80 °C / 90 °C @ 10000 h Operation         Operating temperature min. (dynamic)       -25 °C         Operating temperature max. (dynamic)       80 °C / 90 °C @ 10000 h Operation         UV resistance       DIN EN ISO 4892-2 A         Flame resistance       UL 1581 § 1100 FT2   UL 1581 § 1090   IEC 60332-2-2         chemical resistance       Good, application-related testing         Gasoline resistance       Good, application-related testing   DIN EN 60811-404         Bending radius (fixed)       5 x Outer diameter	-	to DIN VDE 0298-4
Electrical resistance line constant wire 57 Ω/km @ 20 °C  AC withstand voltage (wire - wire) 2 kV @ 60 s  Power frequency withstand voltage (wire - jacket) 2 kV @ 60 s  AC withstand voltage (wire - shield) 2 kV @ 60 s  Min. operating temperature (static) -40 °C  Max. operating temperature (fixed) 80 °C / 90 °C @ 10000 h Operation  Operating temperature min. (dynamic) -25 °C  Operating temperature max. (dynamic) 80 °C / 90 °C @ 10000 h Operation  UV resistance DIN EN ISO 4892-2 A  Flame resistance UL 1581 § 1100 FT2   UL 1581 § 1090   IEC 60332-2-2  chemical resistance Good, application-related testing  Gasoline resistance Good, application-related testing  Oil resistance Good, application-related testing   DIN EN 60811-404  Bending radius (fixed) 5 x Outer diameter		6 A
Power frequency withstand voltage (wire - jacket)  AC withstand voltage (wire - shield)  AC withstand voltage (wire - shield)  Min. operating temperature (static)  Max. operating temperature (fixed)  Operating temperature min. (dynamic)  Operating temperature max. (dynamic)  Operating temperature max. (dynamic)  UV resistance  DIN EN ISO 4892-2 A  Flame resistance  UL 1581 § 1100 FT2   UL 1581 § 1090   IEC 60332-2-2  chemical resistance  Good, application-related testing  Gasoline resistance  Good, application-related testing  Oil resistance  Good, application-related testing   DIN EN 60811-404  Bending radius (fixed)  5 x Outer diameter	<u> </u>	57 Ω/km @ 20 °C
Power frequency withstand voltage (wire - jacket)  AC withstand voltage (wire - shield)  AC withstand voltage (wire - shield)  Min. operating temperature (static)  Max. operating temperature (fixed)  Operating temperature min. (dynamic)  Operating temperature min. (dynamic)  Operating temperature max. (dynamic)  UV resistance  DIN EN ISO 4892-2 A  Flame resistance  UL 1581 § 1100 FT2   UL 1581 § 1090   IEC 60332-2-2  chemical resistance  Good, application-related testing  Gasoline resistance  Good, application-related testing  Oil resistance  Good, application-related testing   DIN EN 60811-404  Bending radius (fixed)  5 x Outer diameter	AC withstand voltage (wire - wire)	2 kV @ 60 s
AC withstand voltage (wire - shield)  AC withstand voltage (wire - shield)  AC withstand voltage (wire - shield)  Min. operating temperature (static)  Max. operating temperature (fixed)  Bo °C / 90 °C @ 10000 h Operation  Operating temperature min. (dynamic)  Operating temperature max. (dynamic)  Bo °C / 90 °C @ 10000 h Operation  UV resistance  DIN EN ISO 4892-2 A  Flame resistance  UL 1581 § 1100 FT2   UL 1581 § 1090   IEC 60332-2-2  chemical resistance  Good, application-related testing  Gasoline resistance  Good, application-related testing  Oil resistance  Good, application-related testing   DIN EN 60811-404  Bending radius (fixed)  5 x Outer diameter	Power frequency withstand voltage (wire -	214/ 0.00
Min. operating temperature (static)  Max. operating temperature (fixed)  80 °C / 90 °C @ 10000 h Operation  Operating temperature min. (dynamic)  -25 °C  Operating temperature max. (dynamic)  80 °C / 90 °C @ 10000 h Operation  UV resistance  DIN EN ISO 4892-2 A  Flame resistance  UL 1581 § 1100 FT2   UL 1581 § 1090   IEC 60332-2-2  chemical resistance  Good, application-related testing  Gasoline resistance  Good, application-related testing  Oil resistance  Good, application-related testing   DIN EN 60811-404  Bending radius (fixed)  5 x Outer diameter	jacket)	
Max. operating temperature (fixed)  Operating temperature min. (dynamic)  Operating temperature max. (dynamic)  Operating temperature max. (dynamic)  Operating temperature max. (dynamic)  OPERATION SET OF OPERATION SET OF OPERATION SET OF OPERATION SET O	AC withstand voltage (wire - shield)	2 kV @ 60 s
Operating temperature min. (dynamic)  Operating temperature max. (dynamic)  80 °C / 90 °C @ 10000 h Operation  UV resistance  DIN EN ISO 4892-2 A  Flame resistance  UL 1581 § 1100 FT2   UL 1581 § 1090   IEC 60332-2-2  chemical resistance  Good, application-related testing  Gasoline resistance  Good, application-related testing  Oil resistance  Good, application-related testing   DIN EN 60811-404  Bending radius (fixed)  5 x Outer diameter		-40 °C
Operating temperature max. (dynamic) 80 °C / 90 °C @ 10000 h Operation  UV resistance DIN EN ISO 4892-2 A  Flame resistance UL 1581 § 1100 FT2   UL 1581 § 1090   IEC 60332-2-2  chemical resistance Good, application-related testing  Gasoline resistance Good, application-related testing  Oil resistance Good, application-related testing   DIN EN 60811-404  Bending radius (fixed) 5 x Outer diameter		
UV resistance DIN EN ISO 4892-2 A  Flame resistance UL 1581 § 1100 FT2   UL 1581 § 1090   IEC 60332-2-2  chemical resistance Good, application-related testing  Gasoline resistance Good, application-related testing  Oil resistance Good, application-related testing   DIN EN 60811-404  Bending radius (fixed) 5 x Outer diameter		
Flame resistance  UL 1581 § 1100 FT2   UL 1581 § 1090   IEC 60332-2-2  chemical resistance  Good, application-related testing  Gasoline resistance  Good, application-related testing  Oil resistance  Good, application-related testing   DIN EN 60811-404  Bending radius (fixed)  5 x Outer diameter		·
chemical resistance       Good, application-related testing         Gasoline resistance       Good, application-related testing         Oil resistance       Good, application-related testing   DIN EN 60811-404         Bending radius (fixed)       5 x Outer diameter		
Gasoline resistance Good, application-related testing  Oil resistance Good, application-related testing   DIN EN 60811-404  Bending radius (fixed) 5 x Outer diameter		
Oil resistance Good, application-related testing   DIN EN 60811-404  Bending radius (fixed) 5 x Outer diameter	chemical resistance	7 11
Bending radius (fixed) 5 x Outer diameter	Gasoline resistance	Good, application-related testing
	Oil resistance	Good, application-related testing   DIN EN 60811-404
Bending radius (dynamic) 10 x Outer diameter	Bending radius (fixed)	5 x Outer diameter
	Bending radius (dynamic)	10 x Outer diameter
Travel speed (C-track) 5 Mio. @ 25 °C	Travel speed (C-track)	5 Mio. @ 25 °C
No. of torsion cycles 2 Mio.	No. of torsion cycles	2 Mio.
Torsion stress ± 30 °/m	Torsion stress	± 30 °/m
Torsion speed 35 cycles/min	Torsion speed	35 cycles/min