

M12 female 0° A-cod. with cable shielded

PUR 4x0.34 shielded gy UL/CSA 45m

Female straight M12, 4-pole shielded with cable sleeves


⚠ NOTICE ⚠

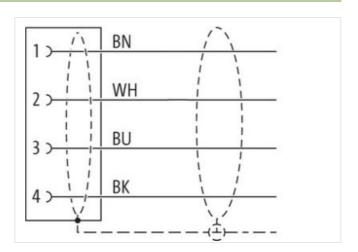
Plastic housings with good resistance against chemicals and oils.

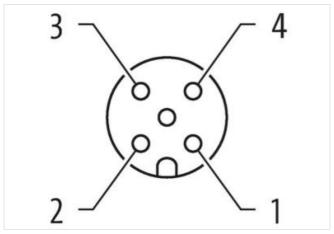
The resistance to aggressive media should be individually tested for your application. Further details on request. PRODUCT WILL BE DISCONTINUED BY JUNE 2023. PLEASE HAVE A LOOK AT THE ALTERNATIVE PRODUCTS. Further cable lengths on request.

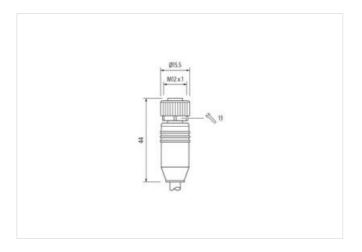
Link to Product

Illustration









Product may differ from Image















stay connected

Cable length	45 m
Side 1	
Tightening torque	0,6 Nm
Mounting method	inserted, screwed
Family construction form	M12
Thread	M12 x 1
Coding	A
Material	PUR
Width across flats	SW13
Degree of protection (EN IEC 60529)	IP65, IP66K, IP67
Commercial data	
ECLASS-6.0	27279218
ECLASS-6.1	27279218
ECLASS-7.0	27279218
ECLASS-8.0	27279218
ECLASS-9.0	27060311
ECLASS-10.1	27060311
ECLASS-11.1	27060311
ECLASS-12.0	27060311
ETIM-5.0	EC001855
customs tariff number	85444290
GTIN	4048879440301
Packaging unit	1
Electrical data Supply	
Operating voltage AC max.	60 V
Operating voltage DC max.	60 V
Operating voltage AC (UL-listed)	30 V
Operating voltage DC (UL-listed)	30 V
Current operating per contact max.	4 A
Installation Connection	
Mounting set	M12 x 1
Device protection Electrical	
	Secretal control
Additional condition protection degree	inserted, screwed
Pollution Degree	3
Rated surge voltage	1,5 kV
Material group (IEC 60664-1)	<u> </u>
Mechanical data Material data	
Coating locking	Nickeled
Coating of fitting	nickel plated
Locking material	Zinc die-casting
Material screw connection	Zinc die-casting
Mechanical data Mounting data	
Mounting method	inserted, screwed, Shaking protection
Environmental characteristics Climatic	
Operating temperature min.	-25 °C
Operating temperature max.	85 °C
Additional condition temperature range	depending on cable quality
Important installation notes	
Note on strain relief	Protect the connectors by suitable measures from mechanical loads, e.g. by the usage of cable ties.
Note on bending radius	Attention: Observe the permissible bending radii when laying cables, as the IP protection class can be endangered by excessive bending forces.

The information in this Product-PDF has been compiled with the utmost care. Liability for the correctness completeness and topicality of the information is restricted to gross negligence. Version: 2024-05-19



stay connected

Conformity		
Product standard	DIN EN 61076-2-101 (M12)	
Installation Cable		
wire arrangement	brown, black, blue, white	
Cable identification	335	
Jacket Color	gray	
Type of Certificate	cURus	
Amount stranding	1	
Stranding	4 wires twisted	
Cable shielding (type)	copper braid, tinned	
Cable shielding (coverage)	85 %	
Banding	Fleece, Foil	
wire arrangement	brown, black, blue, white	
Cable weigth	56,1 g/m	
Material jacket	PUR	
Shore hardness jacket	85 ± 3 Shore A	
Freedom from ingredients (jacket)	lead-free, cadmium-free, CFC-free, halogen-free, silicone-free	
Outer-diameter (jacket)	5,9 mm	
Tolerance outer diameter (sheath)	± 5 %	
Material wire insulation	PP	
Amount wires	4	
Outer diameter insulation	1,55 mm	
Outer diameter tolerance core insulation	±5%	
Shore hardness wire insulation	72 ± 3 Shore D	
Ingredient freeness wire insulation	lead-free, cadmium-free, CFC-free, halogen-free, silicone-free	
Amount strands (wire)	42	
Diameter of single wires	0,1 mm	
Conductor crosssection (wire)	0,34 mm²	
Material conductor wire	Stranded copper wire, bare	
Conductor type (wire)	strand class 6	
Nominal voltage AC max.	300 V	
Current load capacity (standard)	to DIN VDE 0298-4	
Current load capacity min. wire	4,8 A	
Electrical resistance line constant wire	52 Ω/km @ 20 °C	
AC withstand voltage (wire - wire)	2 kV @ 60 s	
Power frequency withstand voltage (wire - jacket)	2 kV @ 60 s	
Min. operating temperature (static)	-40 °C	
Max. operating temperature (fixed)	80 °C	
Operating temperature min. (dynamic)	-20 °C	
Operating temperature max. (dynamic)	80 °C	
Flame resistance	IEC 60332-2-2 UL 1581 § 1100 FT2 UL 1581 § 1090	
chemical resistance	Good, application-related testing	
Gasoline resistance	Good, application-related testing	
Oil resistance	DIN EN 60811-404 Good, application-related testing	