

M12 female 0° A-cod. with cable shielded

PUR 5x0.34 shielded bk UL/CSA+drag ch. 10m

M12, 5-pole Female straight shielded

with cable sleeves

Plastic housings with good resistance against chemicals and oils.

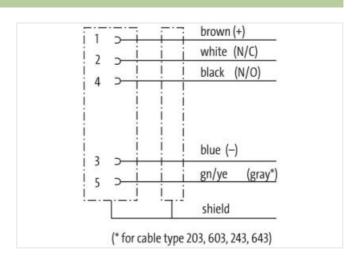
The resistance to aggressive media should be individually tested for your application. Further details on request.

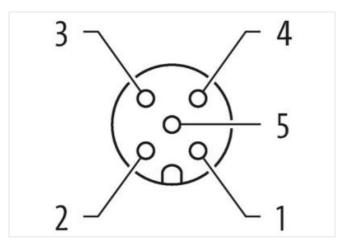
Further cable lengths on request.

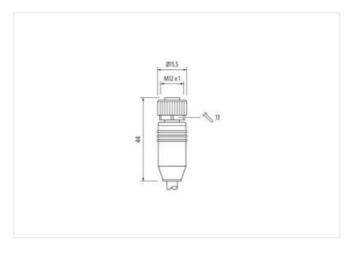
Link to Product

Illustration









Product may differ from Image













Cable length

10 m

Side 1

Tightening torque

0,6 Nm

The information in this Product-PDF has been compiled with the utmost care.

Liability for the correctness completeness and topicality of the information is restricted to gross negligence. Version: 2024-05-09



stay connected

Thread ME2 to ME	Mounting method	inserted, screwed
Timed M12 1 Coding A Coding A Material PUR Width across flass SW13 Degree of protection (EN ISC 60529) PSC, FROK, IPO7 Stripping length (jackety) 20 mm Commercial data ECLASS 6.0 27979218 ECLASS 7.0 27279218 ECLASS 9.0 2779218 ECLASS 9.0 27960911 ECLASS 1.1 27080911 ECLASS 1.2.0 27090911 ECLASS 1.2.0 27000911 ECLASS 1.2.0 27000911 <t< td=""><td></td><td></td></t<>		
Cable Coding A Coding A Manarial PUR With acons flats SW13 Degree of protection (RUEC 60054) IP86, P86K, P87 Side 2 SW19 Stripping largit (jackoti) 20 mm ECLASS-8.0 27278218 ECLASS-9.0 27279218 ECLASS-9.0 27000311 ECLASS-9.0 27000311 ECLASS-1.1 27000311 ECLASS-1.2.0 27000311 ECLASS-1.2.0 27000311 ETM-9.0 ECCASS-1.1 ECLASS-1.2.1 27000311 ETM-9.0 ECCASS-1.2		
Coding A Material PUR Worth across flats SW13 Degree of protection (EN IEC 60529) P95E, IPS6K, IPS7 Stripping length (jacker) 20 mm Commercial data ECLASS-7.0 27279218 ECLASS-7.0 27279218 ECLASS-8.0 27279218 ECLASS-9.0 27060311 ECLASS-9.1 27060311 ECLASS-10.1 27060311 ECLASS-11.1 27060311 ECLASS-12.0 27060311 ECLASS-13.1 27060311 ECLASS-10.1 27060311 ECLASS-11.1 27060311 ECLASS-12.0 27060311 ECLASS-10.1 27060311 ECLASS-10.1 60040311 ECLASS-10.1 10 Packaging unit 1 Packaging unit <td></td> <td></td>		
Material PUR Width across flats SW13 Dages of protection (EN EC 00529) IP85 (PBK (P87) Side 2 Stripping length (scket) 20 mm Commercial clats ECLASS 6.0 2779218 ECLASS 7.0 2779218 ECLASS 8.0 27606011 ECLASS 9.0 27006011 ECLASS 1.1 27003011 ECLASS 12.0 27003011 ECLASS 12.0 27003011 ETM 5.0 EC0019165 customs sard number 85644290 COTN 404837946523 Packagray unit 1 Electricat data i Suppiy Operating voltage AC max. 60 V Operating voltage AC Max. 60 V Operating voltage AC (UL-listed) 30 V Operating voltage AC (UL-listed) 30 V Current operating per contact max. 4 A Packagray (UL-listed) 30 V Operating voltage AC (UL-listed) 30 V Operating properating voltage AC (UL-listed) 30 V <		-
Width across flats SW13 Degree of protection (EN IEC 60529) IP65, IP66K, IP67 Side 2 From the Comment of Comments of Comment		
Pegree of protection (EN IEC 60529)		
Side 2 Stripping length (lacket) 20 mm Commercial data ECLASS-6.0 27279218 ECLASS-7.0 27279218 ECLASS-8.0 27279218 ECLASS-9.0 27060311 ECLASS-1.1 27060311 ECLASS-1.1 27060311 ECLASS-1.1 27060311 ECLASS-1.0.0 27060311 ECLASS-1.0.1 27060311 ECLASS-1.0.0 27060311 ECLASS-1.0.1 27060311 ECLASS-1.1 27060311 ECLASS-1.0 27060311 ECLASS-1.1 27060311 Electrical data I Supply Operating voltage DC max 60 V Operating vo		
Stripping length (jacket) 20 mm		IP65, IP66K, IP67
Commercial data ECLASS-8.0 27279218 ECLASS-9.0 27279218 ECLASS-9.0 27279218 ECLASS-9.0 27669311 ECLASS-11.1 27669311 ECLASS-12.0 27669311 ETM-5.0 ECOM385-5 customs tariff rumber 85444290 GITN 4048879468523 Packaging unit 1 Electrical data i Suppty 50 V Perating voltage AC max. 60 V Operating voltage AC (IL-listed) 30 V Gorder Increase of Acceptage of Accept	Side 2	
ECLASS-6.0 27279218 ECLASS-7.0 27279218 ECLASS-9.0 27060311 ECLASS-9.0 27060311 ECLASS-10.1 27060311 ECLASS-11.1 27060311 ECLASS-12.0 27060311 ETIM-5.0 EC01855 Louisons traff number 8544290 GTIM 404879468523 Packaging unit 1 Electrical data Supply Operatiny voltage AC max. 60 V Operatiny voltage AC max. 60 V Operatiny voltage AC (UL-listed) 30 V Worth operating per content max. 4 A Bribalation Connection Will xoll Stripping length (jacket) 20 mm Mounting set In sate active to the content of the content of the cont	Stripping length (jacket)	20 mm
ECLASS-7.0 27279218 ECLASS-8.0 27279218 ECLASS-9.0 27090311 ECLASS-10.1 27060311 ECLASS-12.0 27060311 ECLASS-12.0 27060311 ECLASS-12.0 12060311 ECLASS-12.0 27060311 ECLASS-12.0 2706031 ECLASS-12.0 2706031 ECLASS-12.0 2707032 Poperating voltage AC max 60 V Operating suppart ook to max 60 V Operatin	Commercial data	
ECLASS-8.0 27279218 ECLASS-9.0 27600311 ECLASS-10.1 27600311 ECLASS-11.1 27600311 ECLASS-12.0 27600311 ECLASS-12.0 27600311 ETIMI-5.0 ECO01855 customs tariff number 85444290 GTIN 4048879466523 Packaging int 1 Electrical data Suppty Operating voltage AC max. 60 V Operating voltage DC max. 60 V Operating voltage DC max. 60 V Operating voltage DC (UL-listed) 30 V Operating voltage DC (UL-listed) 30 V Operating voltage DC (UL-listed) 30 V Rispoin gording flacket) 20 mm Mounting set M12 x 1 Gender female Politicin Degree inserted, screwed Politicin Degree 3 Reted surge voltage 1,5 kV Material group (ICE 60684-1) 1 Mechanical data Material data 1 Coating of kting nick	ECLASS-6.0	27279218
ECLASS 9.0 27660311 ECLASS 1-0.1 27660311 ECLASS 1-1.1 27060311 ECLASS 1-2.0 27060311 ETIM-5.0 EC001855 customs tariff number 8544290 GTIN 4048879466523 Packaging unit 1 Electrical data Supply Operating voltage AC max 60 V Operating voltage AC (UL-lised) 30 V Operating voltage DC max 60 V Operating voltage DC (UL-lised) 30 V Current operating per contact max. 4 A Installation Connection V Stripping length (jacket) 20 mm Mounting set M12 x 1 Gender female Device protection Electrical Additional condition protection degree inserted, screwed Follution Degree 3 Rated surge voltage 1,5 kV Material group (IEC 60684-1) 1 Mechanical data Material data Mickeled Coating of fitting nickel plated	ECLASS-7.0	27279218
ECLASS-10.1 27060311 ECLASS-11.2 27060311 ETM-S.0 EC001855 customs tariff number 85444290 GTIN 404887946523 Packaging unit 1 Electrical data Supply Operating voltage AC max. 60 V Operating voltage AC max. 60 V Operating voltage AC (UL-listed) 30 V Installation Connection Stripping length (jacket) Stripping length (jacket) 20 mm Mounting set M12 x 1 Gender female Device protection Electrical Additional condition protection degree inserted, screwed Pollution Degree 3 Rated surge voltage	ECLASS-8.0	27279218
ECLASS-11.11 27060311 ECLASS-12.0 27060311 ECLASS-12.0 ECD01855 customs tariff number 85444290 GTIN 4048873466523 Packaging unit 1 Electrical data Supply Operating vollage AC max. 60 V Operating vollage AC (UL-listed) 30 V Operating vollage AC (UL-listed) 30 V Operating per contact max. 4 A Installation Connection Stripping length (gacket) 20 mm Mounting set M12 x 1 Gendor Peutice protection Electrical Additional condition protection degree Inserted, screwed Politation Degree 3 Additional condition protection degree Inserted, screwed Politation Degree 3 Additional condition protection degree Inserted, screwed Politation Engree 3 Action Engree Politation Engree <t< td=""><td>ECLASS-9.0</td><td>27060311</td></t<>	ECLASS-9.0	27060311
ECLASS-12.0 27060311 ETIM-5.0 EC001855 customs tariff number 85444290 GTIN 4048879468523 Packaging unit 1 Electrical data Supply Operating voltage AC max. 60 V Operating voltage AC max. 60 V Operating voltage AC (UL-listed) 30 V Current operating per contact max. 4 A Installation Connection V Strippin length (jacket) 20 mm Mounting set M12 x 1 Gender female Device protection Electrical Additional condition protection degree inserted, screwed Pollution Degree 3 Rated surge voltage 1,5 kV Material group (IEC 60664-1) I Mechanical data Without Mechanical data Material data Vickeled Coating locking Nickeled Coating naterial Zinc die-casting Mechanical data Mounting data Zinc die-casting Mechanical data Mounting data inserted,	ECLASS-10.1	27060311
ETIM-5.0 EC001855 customs tariff number 85444290 GTIN 404887465523 Packaging unit 1 Electrical data Supply Operating voltage AC max. 60 V Operating voltage AC (IU-listed) 30 V Operating voltage DC (UL-listed) 30 V Operating port contact max. 4 A Installation Connection Installation Connection Stripping length (jacket) 20 mm Mounting set M12 x 1 Gender female Device protection Electrical Additional condition protection degree inserted, screwed Pollution Degree 3 Rated surge voltage 1,5 kV Material group (IEC 60664-1) 1 Mechanical data Image: Control of thing included plated Coating locking Nickeled Coating locking Nickeled e-casting Material grow connection Zinc die-casting Material strew connection Zinc die-casting Material grow connection Zinc die-casting Mechanical	ECLASS-11.1	27060311
customs tariff number 85444290 GTIN 4048879468523 Packaging unit 1 Electrical data Supply Operating voltage AC max. 60 V Operating voltage DC max. 60 V Operating voltage DC (UL-listed) 30 V Operating voltage DC (UL-listed) 30 V Operating post loage DC (UL-listed) 30 V Operating post contact max. 4 A Installation Connection Stripping length (jacket) Stripping length (jacket) 20 mm Mounting set M12 x 1 Gender female Device protection Electrical Additional condition protection degree inserted, screwed Pollution Degree 3 Rated surge voltage 1,5 kV Material group (IEC 60664-1) I Mechanical data Webhanical data Conting locking Nickeled Coating locking Nickeled Coating of fitting nickel plated Locking material Zinc die-casting Mechanical data Mounting data	ECLASS-12.0	27060311
GTIN 4048879466523 Packaging unit 1 Electrical data Supply Operating voltage AC max. 60 V Operating voltage AC (UL-listed) 30 V Operating voltage DC (UL-listed) 30 V Installation Connection Stripping length (jacket) 20 mm Mounting set M12 x 1 Gender female Device protection Electrical Additional condition protection degree inserted, screwed Pollution Degree 3 Rated surge voltage 1,5 kV Material group (IEC 60684-1) 1 Mechanical data Contour for corrugated hose without Mechanical data Material data Coating locking nickel plated Coating of fitting nickel plated Coating of fitting nickel plated Coating of fitting nickel plated Material screw connection Zinc die-casting Material screw connection Zinc die-casting Mechanical data Mounting data Mounting method inserted, screwed, Shaking protection Environmental characteristics Climatic Operating temperature min25 °C Operating temperature man. 85 °C Additional condition temperature range depending on cable quality	ETIM-5.0	EC001855
Packaging unit 1 Electrical data Supply Operating voltage AC max. 60 V Operating voltage AC max. 60 V Operating voltage AC max. 60 V Operating voltage AC (UL-listed) 30 V Operating voltage DC (UL-listed) 30 V Operating per contact max. 4 A Installation Connection Stripping length (facket) 20 mm Mounting set M12 x 1 Gender female Device protection Electrical Additional condition protection degree inserted, screwed Pollution Degree 3 Rated surge voltage 1,5 kV Material group (IEC 60664-1) I Contour for corrupated hose without Mechanical data Material data Coating locking Nickeled Coating of fitting nickel plated Locking material Zinc dis-casting Material screw connection Zinc dis-casting Material screw connection Zinc dis-casting Mechanical data Munting data Mounting method inserted, screwed, Shaking protection Environmental characteristics Climatic Environmental characteristics Climatic Coperating temperature min25 °C Operating temperature max. 85 °C Additional condition temperature range depending on cable quality	customs tariff number	85444290
Pectating voltage AC max. 60 V	GTIN	4048879466523
Operating voltage AC max. 60 V Operating voltage DC max. 60 V Operating voltage AC (UL-listed) 30 V Operating voltage DC (UL-listed) 4 A Installation Connection Stripping length (jacket) 20 mm Mounting set M12 x 1 Gender female Device protection Electrical Additional condition protection degree inserted, screwed Pollution Degree 3 Rated surge voltage 1,5 kV Material group (IEC 60664-1) 1 Mechanical data Contour for corrugated hose without Mechanical data Material data Coating locking Nickeled Coating locking nickel plated Locking material Zinc die-casting Material screw connection Zinc die-casting Mechanical data Munting data Mounting method inserted, screwed, Shaking protection Environmental characteristics Climatic Operating temperature max. 85 °C Additional condition temperature range depending on cable quality	Packaging unit	1
Operating voltage DC max. 60 V Operating voltage AC (UL-listed) 30 V Operating voltage DC (UL-listed) 30 V Current operating per contact max. 4 A Installation Connection Stripping length (jacket) 20 mm Mounting set M12 x 1 Gender female Device protection Electrical Additional condition protection degree inserted, screwed Pollution Degree 3 Rated surge voltage 1,5 kV Material group (IEC 60664-1) 1 Mechanical data Mechanical data Material data Conting locking Nickeled Coating locking Nickeled Coating locking nickel plated Locking material Zinc die-casting Material screw connection Zinc die-casting Mechanical data Mounting data Mounting method inserted, screwed, Shaking protection Environmental characteristics Climatic Operating temperature max. 85 °C Additional condition temperature range depending on cable	Electrical data Supply	
Operating voltage DC max. 60 V Operating voltage AC (UL-listed) 30 V Operating voltage DC (UL-listed) 30 V Current operating per contact max. 4 A Installation Connection Stripping length (jacket) 20 mm Mounting set M12 x 1 Gender female Device protection Electrical Additional condition protection degree inserted, screwed Pollution Degree 3 Rated surge voltage 1,5 kV Material group (IEC 60664-1) 1 Mechanical data Mechanical data Material data Conting locking Nickeled Coating locking Nickeled Coating locking nickel plated Locking material Zinc die-casting Material screw connection Zinc die-casting Mechanical data Mounting data Mounting method inserted, screwed, Shaking protection Environmental characteristics Climatic Operating temperature max. 85 °C Additional condition temperature range depending on cable	Operating voltage AC max.	60 V
Operating voltage AC (UL-listed) 30 V Operating voltage DC (UL-listed) 30 V Current operating per contact max. 4 A Installation Connection Stripping length (jacket) 20 mm Mounting set M12 x 1 Gender female Device protection Electrical Additional condition protection degree inserted, screwed Pollution Degree 3 Rated surge voltage 1,5 kV Material group (IEC 60664-1) I Mechanical data Contour for corrugated hose without Mechanical data Material data Coating locking Nickeled Coating of fitting nickel plated Locking material Zinc die-casting Mechanical data Mounting data Mounting method inserted, screwed, Shaking protection Environmental characteristics Climatic Operating temperature min25 °C Operating temperature range depending on cable quality		60 V
Operating voltage DC (UL-listed) 30 V Current operating per contact max. 4 A Installation Connection Stripping length (jacket) 20 mm Mounting set M12 x 1 Gender female Device protection Electrical Additional condition protection degree inserted, screwed Pollution Degree 3 Rated surge voltage 1,5 kV Material group (IEC 60684-1) I Mechanical data Contour for corrugated hose without Mechanical data Material data Coating locking Nickeled Coating of fitting nickel plated Locking material Zinc die-casting Mechanical data Munting data Mounting method inserted, screwed, Shaking protection Environmental characteristics Climatic Environmental characteristics Climatic Operating temperature min25 °C Operating temperature range depending on cable quality		30 V
Current operating per contact max. 4 A Installation Connection Stripping length (jacket) 20 mm Mounting set M12 x 1 Gender female Device protection Electrical Additional condition protection degree inserted, screwed Pollution Degree 3 Rated surge voltage 1,5 kV Material group (IEC 60664-1) I Mechanical data Contour for corrugated hose without Mechanical data Material data Coating locking Nickeled Coating of fitting nickel plated Locking material Zinc die-casting Material screw connection Zinc die-casting Mechanical data Mounting data Mounting method inserted, screwed, Shaking protection Environmental characteristics Climatic Coperating temperature min25 °C Operating temperature max. 85 °C Additional condition temperature range depending on cable quality		30 V
Installation Connection Stripping length (jacket) 20 mm Mounting set M12 x 1 Gender female Device protection Electrical Additional condition protection degree inserted, screwed Pollution Degree 3 Rated surge voltage 1,5 kV Material group (IEC 60664-1) I Mechanical data Contour for corrugated hose without Mechanical data Material data Coating locking Nickeled Coating of fitting nickel plated Locking material Zinc die-casting Material screw connection Zinc die-casting Mechanical data Mounting data Mounting method inserted, screwed, Shaking protection Environmental characteristics Climatic Operating temperature min25 °C Operating temperature max. 85 °C Additional condition temperature range depending on cable quality		4 A
Mounting set M12 x 1 Gender female Device protection Electrical Additional condition protection degree inserted, screwed Pollution Degree 3 Rated surge voltage 1,5 kV Material group (IEC 60664-1) I Mechanical data Contour for corrugated hose without Mechanical data Material data Coating locking Nickeled Coating of fitting nickel plated Locking material Zinc die-casting Material screw connection Zinc die-casting Mechanical data Mounting data Mounting method inserted, screwed, Shaking protection Environmental characteristics Climatic Operating temperature min25 °C Operating temperature max. 85 °C Additional condition temperature range depending on cable quality		
Mounting set M12 x 1 Gender female Device protection Electrical Additional condition protection degree inserted, screwed Pollution Degree 3 Rated surge voltage 1,5 kV Material group (IEC 60664-1) I Mechanical data Contour for corrugated hose without Mechanical data Material data Coating locking Nickeled Coating of fitting nickel plated Locking material Zinc die-casting Material screw connection Zinc die-casting Mechanical data Mounting data Mounting method inserted, screwed, Shaking protection Environmental characteristics Climatic Operating temperature min25 °C Operating temperature max. 85 °C Additional condition temperature range depending on cable quality	Stripping length (jacket)	20 mm
Gender female Device protection Electrical Additional condition protection degree inserted, screwed Pollution Degree 3 Rated surge voltage 1,5 kV Material group (IEC 60664-1) Mechanical data Contour for corrugated hose without Mechanical data Material data Coating locking Nickeled Coating of fitting nickel plated Locking material Zinc die-casting Material screw connection Zinc die-casting Mechanical data Mounting data Mounting method inserted, screwed, Shaking protection Environmental characteristics Climatic Operating temperature min25 °C Operating temperature max. 85 °C Additional condition temperature range depending on cable quality		M12 x 1
Additional condition protection degree inserted, screwed Pollution Degree 3 Rated surge voltage 1,5 kV Material group (IEC 60664-1) I Mechanical data Contour for corrugated hose without Mechanical data Material data Coating locking Nickeled Coating of fitting nickel plated Locking material Locking material Atterial screw connection Zinc die-casting Mechanical data Mounting data Mounting method inserted, screwed, Shaking protection Environmental characteristics Climatic Operating temperature min25 °C Operating temperature max. 85 °C Additional condition temperature range depending on cable quality		female
Additional condition protection degree inserted, screwed Pollution Degree 3 Rated surge voltage 1,5 kV Material group (IEC 60664-1) I Mechanical data Contour for corrugated hose without Mechanical data Material data Coating locking Nickeled Coating of fitting nickel plated Locking material Locking material Atterial screw connection Zinc die-casting Mechanical data Mounting data Mounting method inserted, screwed, Shaking protection Environmental characteristics Climatic Operating temperature min25 °C Operating temperature max. 85 °C Additional condition temperature range depending on cable quality	Device protection Electrical	
Pollution Degree 3 Rated surge voltage 1,5 kV Material group (IEC 60664-1) I Mechanical data Contour for corrugated hose without Mechanical data Material data Coating locking Nickeled Coating of fitting nickel plated Locking material Zinc die-casting Material screw connection Zinc die-casting Mechanical data Mounting data Mounting method inserted, screwed, Shaking protection Environmental characteristics Climatic Operating temperature min25 °C Operating temperature max. 85 °C Additional condition temperature range depending on cable quality	•	
Rated surge voltage 1,5 kV Material group (IEC 60664-1) I Mechanical data Contour for corrugated hose without Mechanical data Material data Coating locking Nickeled Coating of fitting nickel plated Locking material Zinc die-casting Material screw connection Zinc die-casting Mechanical data Mounting data Mounting method inserted, screwed, Shaking protection Environmental characteristics Climatic Operating temperature min25 °C Operating temperature max. 85 °C Additional condition temperature range depending on cable quality		
Material group (IEC 60664-1) Mechanical data Contour for corrugated hose without Mechanical data Material data Coating locking Nickeled Coating of fitting nickel plated Locking material Zinc die-casting Material screw connection Zinc die-casting Mechanical data Mounting data Mounting method inserted, screwed, Shaking protection Environmental characteristics Climatic Operating temperature min25 °C Operating temperature max. 85 °C Additional condition temperature range depending on cable quality		
Mechanical data Material data Coating locking Nickeled Coating of fitting nickel plated Locking material Material screw connection Zinc die-casting Mechanical data Mounting data Mounting method inserted, screwed, Shaking protection Environmental characteristics Climatic Operating temperature min25 °C Operating temperature max. 85 °C Additional condition temperature range depending on cable quality		۷۸ ن. ا
Contour for corrugated hose without Mechanical data Material data Coating locking Nickeled Coating of fitting nickel plated Locking material Zinc die-casting Material screw connection Zinc die-casting Mechanical data Mounting data Mounting method inserted, screwed, Shaking protection Environmental characteristics Climatic Operating temperature min25 °C Operating temperature max. 85 °C Additional condition temperature range depending on cable quality		<u> </u>
Mechanical data Material data Coating locking Nickeled Coating of fitting nickel plated Locking material Zinc die-casting Material screw connection Zinc die-casting Mechanical data Mounting data Mounting method inserted, screwed, Shaking protection Environmental characteristics Climatic Operating temperature min. -25 °C Operating temperature max. 85 °C Additional condition temperature range depending on cable quality		
Coating locking Nickeled Coating of fitting nickel plated Locking material Zinc die-casting Material screw connection Zinc die-casting Mechanical data Mounting data Mounting method inserted, screwed, Shaking protection Environmental characteristics Climatic Operating temperature min25 °C Operating temperature max. 85 °C Additional condition temperature range depending on cable quality	Contour for corrugated hose	without
Coating of fitting nickel plated Locking material Zinc die-casting Material screw connection Zinc die-casting Mechanical data Mounting data Mounting method inserted, screwed, Shaking protection Environmental characteristics Climatic Operating temperature min25 °C Operating temperature max. 85 °C Additional condition temperature range depending on cable quality	Mechanical data Material data	
Locking material Zinc die-casting Material screw connection Zinc die-casting Mechanical data Mounting data Mounting method inserted, screwed, Shaking protection Environmental characteristics Climatic Operating temperature min25 °C Operating temperature max. 85 °C Additional condition temperature range depending on cable quality	Coating locking	Nickeled
Material screw connection Zinc die-casting Mechanical data Mounting data Mounting method inserted, screwed, Shaking protection Environmental characteristics Climatic Operating temperature min25 °C Operating temperature max. 85 °C Additional condition temperature range depending on cable quality	Coating of fitting	nickel plated
Mechanical data Mounting data Mounting method inserted, screwed, Shaking protection Environmental characteristics Climatic Operating temperature min25 °C Operating temperature max. 85 °C Additional condition temperature range depending on cable quality	Locking material	Zinc die-casting
Mounting method inserted, screwed, Shaking protection Environmental characteristics Climatic Operating temperature min25 °C Operating temperature max. 85 °C Additional condition temperature range depending on cable quality	Material screw connection	Zinc die-casting
Environmental characteristics Climatic Operating temperature min. Operating temperature max. Operating temperature max. 85 °C Additional condition temperature range depending on cable quality	Mechanical data Mounting data	
Operating temperature min. -25 °C Operating temperature max. 85 °C Additional condition temperature range depending on cable quality	Mounting method	inserted, screwed, Shaking protection
Operating temperature max. 85 °C Additional condition temperature range depending on cable quality	Environmental characteristics Climatic	
Operating temperature max. 85 °C Additional condition temperature range depending on cable quality	Operating temperature min.	-25 °C
Additional condition temperature range depending on cable quality		85 °C
		depending on cable quality

The information in this Product-PDF has been compiled with the utmost care. Liability for the correctness completeness and topicality of the information is restricted to gross negligence. Version: 2024-05-09



stay connected

Note on strain relief	Protect the connectors by suitable measures from mechanical loads, e.g. by the usage of cable ties.
Note on bending radius	Attention: Observe the permissible bending radii when laying cables, as the IP protection class can be endangered by excessive bending forces.
Conformity	
Product standard	DIN EN 61076-2-101 (M12)
Installation Cable	
Cable identification	642
Cable Type	3
Jacket Color	black
Type of Certificate	cURus
Amount stranding	1
Stranding	5 wires around Core filler twisted
Cable shielding (type)	copper braid, tinned
Cable shielding (coverage)	80 %
Banding 	Fleece, Foil
Filler	yes
vire arrangement	brown, black, blue, white, green-yellow
Traversing distance (C-track)	5 m @ 25 °C horizontal
Cable weigth	57,2 g/m
Material jacket	PUR
Shore hardness jacket	90 ± 5 Shore A
Freedom from ingredients (jacket)	lead-free, cadmium-free, CFC-free, halogen-free, silicone-free
Outer-diameter (jacket)	5,6 mm
olerance outer diameter (sheath)	±5%
Material wire insulation	PP
Amount wires	5
Outer diameter insulation	1,25 mm
Outer diameter tolerance core insulation	± 5 %
Shore hardness wire insulation	70 ± 5 Shore D
ngredient freeness wire insulation	lead-free, cadmium-free, CFC-free, halogen-free, silicone-free
Amount strands (wire)	42
Diameter of single wires	0,1 mm
Conductor crosssection (wire)	0,34 mm ²
Material conductor wire	Stranded copper wire, bare
Conductor type (wire)	strand class 6
Nominal voltage AC max.	300 V
Current load capacity (standard)	to DIN VDE 0298-4
Current load capacity min. wire	4,5 A
Electrical resistance line constant wire	57 Ω/km @ 20 °C
AC withstand voltage (wire - wire)	2 kV @ 60 s
Power frequency withstand voltage (wire - acket)	2 kV @ 60 s
AC withstand voltage (wire - shield)	2 kV @ 60 s
Min. operating temperature (static)	-40 °C
Max. operating temperature (fixed)	80 °C / 90 °C @ 10000 h Operation
Operating temperature min. (dynamic)	-25 °C
Operating temperature max. (dynamic)	80 °C / 90 °C @ 10000 h Operation
JV resistance	DIN EN ISO 4892-2 A
Flame resistance	UL 1581 § 1090 IEC 60332-2-2 UL 1581 § 1100 FT2
chemical resistance	Good, application-related testing
Gasoline resistance	Good, application-related testing
Oil resistance	DIN EN 60811-404 Good, application-related testing
Bending radius (fixed)	5 x Outer diameter
Bending radius (dynamic)	10 x Outer diameter



Travel speed (C-track)	5 Mio. @ 25 °C	
No. of torsion cycles	2 Mio.	
Torsion stress	± 30 °/m	
Torsion speed	35 cycles/min	