

M12 female recept. A-cod. front

PVC-wires 4x0.34 0.5m

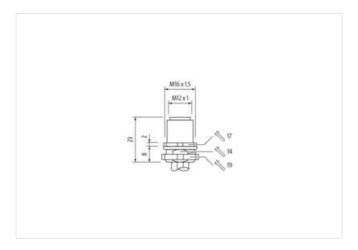
Flange female M12, 4-pole Front mounting with multi-strand wire

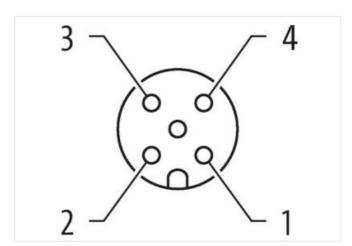
Link to Product

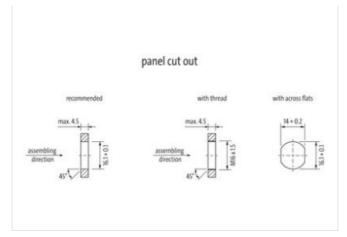
Illustration











Product may differ from Image











Cable length	0,5 m
Side 1	
Tightening torque	0,6 Nm
Mounting method	inserted, screwed
Coating contact	gold plated
Family construction form	M12
Thread	M12 x 1
Coding	A
Material contact	Copper alloy
Material	Zinc die-casting
No. of poles	4
Degree of protection (EN IEC 60529)	IP67
Side 2	
Coating contact	gold plated
Commercial data	
ECLASS-6.0	27279220
ECLASS-6.1	27279220
ECLASS-7.0	27440103
ECLASS-8.0	27440103
ECLASS-9.0	27440103
ECLASS-10.1	27440103
ECLASS-11.1	27440103
ECLASS-12.0	27440103
ETIM-5.0	EC001855
customs tariff number	85444290
GTIN	4048879294744
Packaging unit	1
Electrical data Supply	
Operating voltage AC max.	250 V
Operating voltage DC max.	250 V
Current operating per contact max.	4 A
Diagnostics	

The information in this Product-PDF has been compiled with the utmost care. Liability for the correctness completeness and topicality of the information is restricted to gross negligence. Version: 2024-05-04



stay connected

Device protection Electrical 3, 4, 6P Protection NEMA 3, 4, 6P Additional condition protection degree inserted, screwed Pollution Degree 3 Facted surge voltage 2,5 kV Material group (IEC 60064-1) I Mechanical data Contour for corrugate doese Michanical data Material data Ma	Status indication LED	no
Device protection Electrical 3, 4, 6P Protection NEMA 3, 4, 6P Additional condition protection degree inserted, screwed Pollution Degree 3 Facted surge voltage 2,5 kV Material group (IEC 60064-1) I Mechanical data Contour for corrugate doese Michanical data Material data Ma	Installation Connection	
Protection NEMA 3, 4, 6P Additional condition protection degree inserted, screwed Pollution Degree 3 Rated surgey voltage 2,5 kV Mechanical data Without Control for corrugated hose without Mechanical data Material data Without Coating housing inckel plated Coating doubing without Coating flowing nickel plated Coating of intime nickel plated Material gasket FROM Locking material Zinc dis-casting Mechanical data Mounting data Zinc dis-casting Mechanical data Mounting data Zinc dis-casting Mounting method Schraubgewinde Locking method Schraubgewinde Environmental characteristics Climatic Climatic Operating Interpolature max 85 °C Additional condition temperature range depending on cable quasity Important installation notics 85 °C Note on sharin relef Protect the connectors by suitable measures from mechanical loads, e.g. by the usage of cable ties.	Mounting set	M16 x 1.5
Additional condition protection degree inserted, screwed Pollution Degree 3 Rated surge voltage 4 Rechanical data Without 1 Rechanical data Material data Coating frouring recompated hose without 1 Rechanical data Material data Coating housing nickel plated 4 Rechanical data Material data Coating politing nickel plated 4 Rechanical data Material data 2 Roding paterial 4 Rechanical data Material data 2 Roding paterial 4 Rechanical data Material data Rechanical 4 Rechanical data Material data Rechanical 4 Rechanical data Material data Rechanical 4 Rechanical data Material 4 Rechanical data Rechanical 4 Rechanical data 4 Rechanical data 8 Rechanical 4 Recha	Device protection Electrical	
Additional condition protection degree inserted, screwed Pollution Degree 3 Rated surge voltage 4 Rechanical data Without 1 Rechanical data Material data Coating frouring recompated hose without 1 Rechanical data Material data Coating housing nickel plated 4 Rechanical data Material data Coating politing nickel plated 4 Rechanical data Material data 2 Roding paterial 4 Rechanical data Material data 2 Roding paterial 4 Rechanical data Material data Rechanical 4 Rechanical data Material data Rechanical 4 Rechanical data Material data Rechanical 4 Rechanical data Material 4 Rechanical data Rechanical 4 Rechanical data 4 Rechanical data 8 Rechanical 4 Recha	Protection NEMA	3. 4. 6P
Pollution Degree 3 Ratided surge voltage 2, 5, k/V Material group (PEC 60664-1) Mechanical data Control for corrugated hose without Mechanical data Material data Coating housing nickel plated Coating looking vermessing! Coating looking vermessing! Coating looking vermessing! Coating doubting nickel plated Meterial gasket FKM Locking material Zimc die casting Material gasket FKM Locking material Zimc die casting Material gasket Straubgewinde Locking material Straubgewinde Locking meterial Mounting data Mounting method Locking techniques Schraubgewinde Environmental characteristics Climatic Operating temperature mix. 25 °C Operating temperature max. 85 °C Additional condition temperature may depending on cable quality Important Installation notes Note on strain relief Protect the connectors by suitable measures from mechanical loads, e.g. by the usage of cable ties. Aftertion: Character the permissible bending radii when laying cables, as the IP protection class can be endangered by excessive bending forces. Conformity Product standard Din En 61076-2-101 (M12) Approvats Ut. 50E yes Installation Cable Cable identification PVC Amount wires Amount wires 4 Confidence or courter diameter (sheath) 1,3 mm Tolerance outer diameter (sheath) 1,5 °C Operating temperature tistelic) 40 °C Max. operating temperature inii. (dynamic) 1,5 °C Operating temperature mix. (dynamic) 1,5 °C Operating temperature ope		
Rated surge voltage 2,5 kV Material group (EC 60664-1) I Material group (EC 60664-1) I Contiour for corrugated hose without Mechanical data Material data Coating housing nickel plated Coating housing vermssingt Coating for fitting nickel plated Coating for fitting nickel plated Coating for fitting nickel plated Locking material zirc deceasing Material gasket FKM Locking material Zirc die-casting Material gasket Schraubgewinde Locking areew connection Zirc die-casting Material gasket Schraubgewinde Locking fitting sterew connection Zirc die-casting Material gasket Schraubgewinde Locking techniques Schraubgewinde Locking techniques Schraubgewinde Environmental characteristics Climatic Operating temperature max. 85 °C Additional condition temperature range depending on cable quality Important installation notes Note on strain relief Protect the connectors by suitable measures from mechanical loads, e.g. by the usage of cable fies. Note on banding radius Attention: Cossers the permissible bending forces. Conformity Product standard Dink EN 61076-2-101 (M12) Approvals UL SOE yes Installation Cable Cuber diameter (glacket) 1,3 mm Cuber diameter (glacket) 1,3 mm Cuber diameter (glacket) 1,3 mm Cuber arrangement Drown, white, blue, black Outer climater (glacket) 1,3 mm Charleance used called glacket 1,3 mm Charleance used called glacket 1,3 mm Min. operating temperature (statle) 40° CC Amount wires 4 Amount wires 4 Amount wires 5° C Operating temperature max. (dynamic) 15° °C Operating temperature fixed 10° Noor Application-related	<u> </u>	
Material group (IEC 60664-1) Mochanical data Contour for corrugated hose without Mochanical data Material data Coating housing nickel plated Coating boking vermossingt Coating boking vermossingt Coating oldring nickel plated Coating oldring nickel plated Coating oldring nickel plated Coating down vermossingt Coating vermossing	<u>-</u>	2,5 kV
Contour for corrupated hose without	Material group (IEC 60664-1)	I
Mechanical data Material data Material data Coating housing nickel plated	Mechanical data	
Coating housing nickel plated Coating folicing vermessingt Coating of litting nickel plated Material gasket FKM Locking material Zinc die-casting Material serve connection Zinc die-casting Mechanical data [Mounting data] Wechanical data [Mounting data] Mechanical data [Mounting data] Schraubgewinde Environmental characteristics [Climatic Coperating temperature min. -25 °C Operating temperature max. 85 °C Additional condition temperature rams. 85 °C Additional condition temperature max. 85 °C Additional condition temperature rams. 45 °C Note on strain relief Protect the connectors by suitable measures from mechanical loads, e.g. by the usage of cable lies. Note on bending radius Attention: Observe the permissible bending radii when laying cables, as the IP protection class can be endangered by excessive bending forces. Conformity Product standard JIN EN 61076-2-101 (M12) Product standard Product standard JIN EN 61076-2-101 (M12) Product standard JIN EN 61076-2-101 (M12) JIN EN 61076-2-101 (M12) JIN EN 61076-2-101 (M12) JIN EN 61076-2-101 (M12) JIN	Contour for corrugated hose	without
Coating locking vermessingt nickel plated nickel plated nickel plated pl	Mechanical data Material data	
Coating of fitting nickel plated Material packet FKM Locking material Zinc die-casting Material screw connection Zinc die-casting Mechanical data Mounting data Mounting method Schraubgewinde Locking tenchiques Schraubgewinde Environmental characteristics Climatic Coperating temperature min. -25 °C Operating temperature max. 85 °C Additional condition temperature range depending on cable quality Important installation notes Protect the connectors by suitable measures from mechanical loads, e.g. by the usage of cable ties. Note on bending radius Attention: Observe the permissible bending radii when laying cables, as the IP protection class can be endangered by excessive bending forces. Conformity Product standard DIN EN 61076-2-101 (M12) Approvals UL 50E yes Installation Cable Sex Cable identification Cable Sex Cable identification Cable 2.3 mm Cuter-diameter (jacket) 1,3 mm 2.5 % Older-diameter (jacket) 2.5 mm 2.5 % Material wire insulation PVC <td>Coating housing</td> <td>nickel plated</td>	Coating housing	nickel plated
Material gasket FKM Zinc die-casting Zinc die	Coating locking	vermessingt
Locking material Zinc die-casting Material sorew connection Zinc die-casting Mechanical data Mounting data Mounting method Schraubgewinde Locking techniques Schraubgewinde Environmental characteristics Climatic Operating temperature min. 25 °C Operating temperature max. 85 °C Additional condition temperature range depending on cable quality Important installation notes Note on strain relief Protect the connectors by suitable measures from mechanical loads, e.g. by the usage of cable ties. Note on bending radius Attention: Observe the permissible bending radii when laying cables, as the IP protection class can be endangered by excessive bending forces. Conformity Product standard DIN EN 61076-2-101 (M12) Approvals Ut. 50E yes Installation Cable Cable identification 901 wire arrangement brown, white, blue, black Outer-diameter (jacket) 1,3 mm Tolerance outer diameter (sheath) ± 5 % Material wire insulation PVC Amount wires 4 Conductor crosssection (wire) 0,34 mm² Min. operating temperature (steati) 15 °C Operating temperature (static) 40 °C Max. operating temperature (static) 105 °C Operating temperature max. (dynamic) 105 °C Flame resistance UL 1581 § 1100 FT2 IEC 60332-2-2 UL 1581 § 1090 Chemical resistance Good, application-related testing Oil resistance	Coating of fitting	nickel plated
Locking material Zinc die-casting Material sorew connection Zinc die-casting Mechanical data Mounting data Mounting method Schraubgewinde Locking tenhiques Schraubgewinde Environmental characteristics Climatic Operating temperature min. 25 °C Operating temperature max. 85 °C Additional condition temperature range depending on cable quality Important installation notes Note on strain relief Protect the connectors by suitable measures from mechanical loads, e.g. by the usage of cable ties. Note on bending radius Attention: Observe the permissible bending radii when laying cables, as the IP protection class can be endangered by excessive bending forces. Conformity Product standard DIN EN 61076-2-101 (M12) Approvals Ust. 50E yes Installation Cable Cable identification 901 wire arrangement brown, white, blue, black Outer-diameter (jacket) 1,3 mm Tolerance outer diameter (sheath) 5 % Material wire insulation PVC Amount wires 4 Conductor crossection (wire) 0,34 mm² Min. operating temperature (steatic) 40 °C Max. operating temperature (static) 105 °C Operating temperature max. (dynamic) 105 °C Coperating temperature max. (dynamic) 105 °C Coperating temperature max. (dynamic) 105 °C Flame resistance UL 1581 § 1100 FT2 IEC 60332-2-2 UL 1581 § 1090 Chemical resistance Good, application-related testing Oil resistance Dil NE 60311-404 (Good, application-related testing Oil resistance Dil Resistance	Material gasket	FKM
Material screw connection Zinc die-casting Mechanical data Mounting data Mounting method Schraubgewinde Looking techniques Schraubgewinde Environmental characteristics Climatic Operating temperature min25 °C Operating temperature max. 85 °C Additional condition temperature rax depending on cable quality Important installation notes Note on strain relief Protect the connectors by suitable measures from mechanical loads, e.g. by the usage of cable ties. Attention: Observe the permissible bending radii when laying cables, as the IP protection class can be endangered by excessive bending forces. Conformity Product standard DIN En 61076-2-101 (M12) Approvals UL 50E yes yes Tastallation Cable Cable identification 901 wire arrangement brown, white, blue, black Outer-diameter (Jacket) 1,3 mm Tolerance outer diameter (Iseketh) ± 5 % Material wire insulation PVC Amount wires 4 Conductor crosssection (wire) 0,34 mm² Min. operating temperature (Isted) 105 °C Coperating temperature (Isted) 105 °C C	Locking material	Zinc die-casting
Mechanical data Mounting method Schraubgewinde Looking techniques Schraubgewinde Environmental characteristics Climatic Operating temperature min.	Material screw connection	
Mounting method Schraubgewinde Looking techniques Schraubgewinde Environmental characteristics Climatic Operating temperature min25 °C Operating temperature max. 85 °C Additional condition temperature max. 45 °C Additional condition temperature max. 42 °C Additional condition temperature max. 42 °C Additional condition temperature max. 42 °C Adeen so a strain relief Protect the connectors by suitable measures from mechanical loads, e.g. by the usage of cable ties. 42 ** Attention: Observe the permissible bending radii when laying cables, as the IP protection class can be endangered by excessive bending forces. Conformity Product standard DIN EN 61076-2-101 (M12) Approvals U. 50E yes Installation Cable Cable identification 901 wire arrangement brown, white, blue, black Outer-diameter (jacket) 1,3 mm Tolerance outer diameter (sheath) ± 5 % Material wire insulation PVC Material wire insulation PVC Material wire insulation PVC Max. operating temperature (shatic) 40 °C Max. operating temperature (static) 105 °C Operating temperature min. (dynamic) 105 °C Operating temperature min. (dynamic) 105 °C Poperating temperature min. (dynamic) 105 °C Operating temperature min. (dynamic) 105 °C Operating temperature min. (dynamic) 105 °C Operating temperature discession (sood, application-related testing 101 NIN 68811-404 Good, app	Mechanical data Mounting data	
Looking techniques Schraubgewinde Environmental characteristics Climatic Operating temperature min25 °C Operating temperature max. 85 °C Additional condition temperature range depending on cable quality Important installation notes Note on strain relief Protect the connectors by suitable measures from mechanical loads, e.g. by the usage of cable ties. Attention: Observe the permissible bending radii when laying cables, as the IP protection class can be endangered by excessive bending forces. Conformity Product standard DIN EN 61076-2-101 (M12) Approvals UL 50E yes Installation Cable Cable identification 901 wire arrangement brown, white, blue, black Outer-diameter (jacket) 1,3 mm Tolerance outer diameter (sheath) ± 5 % Material wire insulation PVC Amount wires 4 Conductor crosssection (wire) 0,34 mm² Min. operating temperature (static) 40 °C Max. operating temperature (static) 40 °C Operating temperature (static) 105 °C Operating temperature (static) 105 °C Operating temperature (min. (dynamic) 105 °C Operating temperature max. (dynamic) 105 °C Filmer resistance Good, application-related testing 0II EN 60811-404 Good, application-related testing 0II En 660811-404 Good, application-related testing 0III En 660811-404 Good, application-related testing 0III En 660811-404 Good, application-related testing 0III En 66081-404 Good Applicatio	, ,	Schraubgewinde
Environmental characteristics Climatic Operating temperature min25 °C Operating temperature max. 85 °C Additional condition temperature range depending on cable quality Important installation notes Note on strain relief Protect the connectors by suitable measures from mechanical loads, e.g. by the usage of cable ites. Attention: Observe the permissible bending radii when laying cables, as the IP protection class can be endangered by excessive bending forces. Conformity Product standard DIN EN 61076-2-101 (M12) Approvals Ut. 50E yes Installation Cable Cable identification 901 wire arrangement brown, white, blue, black Outer-diameter (jacket) 1,3 mm Tolerance outer diameter (sheath) ± 5 % Material wire insulation PVC Amount wires 4 Conductor crosssection (wire) 0,34 mm² Min. operating temperature (static) 40 °C Max. operating temperature (static) 105 °C Operating temperature max. (dynamic) 105 °C Operating temperature max. (dynamic) 105 °C Flame resistance UL 1581 § 1100 FT2 IEC 60332-2-2 UL 1581 § 1990 chemical resistance Good, application-related testing Oil resistance DIN EN 60811-404 Good, application-related testing		•
Operating temperature min. -25 °C Operating temperature max. 85 °C Additional condition temperature range depending on cable quality Important installation notes Note on strain relief Protect the connectors by suitable measures from mechanical loads, e.g. by the usage of cable ties. Attention: Observe the permissible bending radii when laying cables, as the IP protection class can be endangered by excessive bending forces. Conformity Product standard DIN EN 61076-2-101 (M12) Approvals UL 50E yes Installation Cable Cable identification 901 wire arrangement brown, white, blue, black Outer-diameter (jacket) 1,3 mm Tolerance outer diameter (sheath) ± 5 % Attention: Operating temperature (static) 40 °C Amount wires 4 Conductor crosssection (wire) 0,34 mm² Min. operating temperature (static) 40 °C Operating temperature (mixed) 105 °C Cperating temperature max. (dynamic) 5° °C Operating temperature max. (dynamic) 105 °C Flame resistance UL 1581 § 1100 FT2 IEC 60332-2-2 UL 1581 § 1090 Charles (sistance) Ood, application-related testing DIN EN 60811-404 Good, application-related testing DIN EN 60811-404 Good, application-related testing		
Operating temperature max. Additional condition temperature range depending on cable quality Important installation notes Note on strain relief Protect the connectors by suitable measures from mechanical loads, e.g. by the usage of cable ties. Attention: Observe the permissible bending radii when laying cables, as the IP protection class can be endangered by excessive bending forces. Conformity Product standard DIN EN 61076-2-101 (M12) Approvals UL 50E yes Installation Cable Cable identification 901 wire arrangement brown, white, blue, black Outer-diameter (jacket) 1,3 mm Tolerance outer diameter (sheath) ± 5 % Material wire insulation PVC Amount wires 4 Conductor crosssection (wire) 0,34 mm² Min. operating temperature (static) 40 °C Max. operating temperature (static) 105 °C Operating temperature max. (dynamic) 105 °C Operating temperature max. (dynamic) 105 °C Chemical resistance UL 1581 § 1100 FT2 IEC 60332-2-2 UL 1581 § 1090 Chemical resistance Good, application-related testing Gil resistance DIN EN 60811-404 Good, application-related testing		
Additional condition temperature range depending on cable quality Important installation notes Note on strain relief Protect the connectors by suitable measures from mechanical loads, e.g. by the usage of cable ties. Attention: Observe the permissible bending radii when laying cables, as the IP protection class can be endangered by excessive bending forces. Conformity Product standard DIN EN 61076-2-101 (M12) Approvals UL 50E yes Installation Cable Cable identification 901 wire arrangement brown, white, blue, black Outer-diameter (jacket) 1,3 mm Tolerance outer diameter (sheath) ± 5 % Material wire insulation PVC Amount wires 4 Conductor crosssection (wire) 0,34 mm² Min. operating temperature (static) -40 °C Max. operating temperature (fixed) 105 °C Operating temperature max. (dynamic) -5 °C Operating temperature max. (dynamic) 105 °C Cable in epistance UL 1581 § 1100 FT2 IEC 60332-2-2 UL 1581 § 1090 chemical resistance Good, application-related testing Oil resistance DIN EN 60811-404 Good, application-related testing		
Important installation notes Note on strain relief Protect the connectors by suitable measures from mechanical loads, e.g. by the usage of cable ties. Attention: Observe the permissible bending radii when laying cables, as the IP protection class can be endangered by excessive bending forces. Contormity Product standard DIN EN 61076-2-101 (M12) Approvals UL 50E yes Installation Cable Cable identification 901 wire arrangement brown, white, blue, black Outer-diameter (jacket) 1,3 mm Tolerance outer diameter (sheath) ± 5 % Material wire insulation PVC Amount wires 4 Conductor crosssection (wire) 0,34 mm² Min. operating temperature (static) 40 °C Max. operating temperature (fixed) 105 °C Operating temperature max. (dynamic) 105 °C Operating temperature max. (dynamic) 105 °C Gasoline resistance UL 1581 § 1100 FT2 IEC 60332-2-2 UL 1581 § 1090 chemical resistance Good, application-related testing Gil resistance oline resistance oline (static) Good, application-related testing Oil resistance oline fixed (static) Good, application-related testing	<u> </u>	
Note on strain relief Protect the connectors by suitable measures from mechanical loads, e.g. by the usage of cable ties. Attention: Observe the permissible bending radii when laying cables, as the IP protection class can be endangered by excessive bending forces. Conformity Product standard DIN EN 61076-2-101 (M12) Approvals UL 50E yes Installation Cable Cable identification 901 wire arrangement brown, white, blue, black Outer-diameter (jacket) 1,3 mm Tolerance outer diameter (sheath) ± 5 % Amount wires 4 Conductor crosssection (wire) 0,34 mm² Min. operating temperature (static) 40 °C Max. operating temperature (fixed) 105 °C Operating temperature min. (dynamic) 155 °C Flame resistance UL 1581 § 1100 FT2 IEC 60332-2-2 UL 1581 § 1090 chemical resistance DIN EN 60811-404 Good, application-related testing Oil resistance DIN EN 60811-404 Good, application-related testing Oil resistance DIN EN 60811-404 Good, application-related testing		depending on cashe quality
Attention: Observe the permissible bending radii when laying cables, as the IP protection class can be endangered by excessive bending forces. Conformity Product standard DIN EN 61076-2-101 (M12) Approvals UL 50E yes Installation Cable Cable identification 901 wire arrangement brown, white, blue, black Outer-diameter (jacket) 1,3 mm Tolerance outer diameter (sheath) ± 5 % Material wire insulation PVC Amount wires 4 Conductor crosssection (wire) 0,34 mm² Min. operating temperature (static) 40 °C Max. operating temperature (fixed) 105 °C Operating temperature min. (dynamic) 5-5 °C Operating temperature max. (dynamic) 105 °C Chamical resistance Good, application-related testing Gasoline resistance DIN EN 60811-404 Good, application-related testing Oil resistance DIN EN 60811-404 Good, application-related testing	•	District the connectors by suitable massages from machanical leads as a by the upage of soble ties
endangered by excessive bending forces. Conformity Product standard DIN EN 61076-2-101 (M12) Approvals UL 50E yes Installation Cable Cable identification 901 wire arrangement brown, white, blue, black Outer-diameter (jacket) 1,3 mm Tolerance outer diameter (sheath) ± 5 % Material wire insulation PVC Amount wires 4 Conductor crosssection (wire) 0,34 mm² Min. operating temperature (static) -40 °C Max. operating temperature (static) -5 °C Operating temperature min. (dynamic) -5 °C Operating temperature max. (dynamic) 105 °C Flame resistance UL 1581 § 1100 FT2 IEC 60332-2-2 UL 1581 § 1090 chemical resistance Good, application-related testing Gasoline resistance DIN EN 60811-404 Good, application-related testing		
Product standard DIN EN 61076-2-101 (M12) Approvals UL 50E yes Installation Cable Cable identification 901 wire arrangement brown, white, blue, black Outer-diameter (jacket) 1,3 mm Tolerance outer diameter (sheath) ± 5 % Material wire insulation PVC Amount wires 4 Conductor crosssection (wire) 0,34 mm² Min. operating temperature (static) -40 °C Max. operating temperature (fixed) 105 °C Operating temperature min. (dynamic) -5 °C Operating temperature max. (dynamic) 105 °C Flame resistance UL 1581 § 1100 FT2 IEC 60332-2-2 UL 1581 § 1090 chemical resistance Good, application-related testing Gasoline resistance DIN EN 60811-404 Good, application-related testing	Note on bending radius	
Approvals UL 50E yes Installation Cable Cable identification 901 wire arrangement brown, white, blue, black Outer-diameter (jacket) 1,3 mm Tolerance outer diameter (sheath) ± 5 % Material wire insulation PVC Amount wires 4 Conductor crosssection (wire) 0,34 mm² Min. operating temperature (static) -40 °C Max. operating temperature (fixed) 105 °C Operating temperature min. (dynamic) -5 °C Operating temperature max. (dynamic) 105 °C Flame resistance UL 1581 § 1100 FT2 IEC 60332-2-2 UL 1581 § 1090 chemical resistance Good, application-related testing Gasoline resistance DIN EN 60811-404 Good, application-related testing	Conformity	
UL 50E yes Installation Cable Cable identification 901 wire arrangement brown, white, blue, black Outer-diameter (jacket) 1,3 mm Tolerance outer diameter (sheath) ± 5 % Material wire insulation PVC Amount wires 4 Conductor crosssection (wire) 0,34 mm² Min. operating temperature (static) -40 °C Max. operating temperature (fixed) 105 °C Operating temperature max. (dynamic) -5 °C Operating temperature max. (dynamic) 105 °C Flame resistance UL 1581 § 1100 FT2 IEC 60332-2-2 UL 1581 § 1090 chemical resistance Good, application-related testing Gasoline resistance DIN EN 60811-404 Good, application-related testing	Product standard	DIN EN 61076-2-101 (M12)
Installation Cable Cable identification 901 wire arrangement brown, white, blue, black Outer-diameter (jacket) 1,3 mm Tolerance outer diameter (sheath) ± 5 % Material wire insulation PVC Amount wires 4 Conductor crosssection (wire) 0,34 mm² Min. operating temperature (static) -40 °C Max. operating temperature (fixed) 105 °C Operating temperature min. (dynamic) -5 °C Operating temperature max. (dynamic) 105 °C Flame resistance UL 1581 § 1100 FT2 IEC 60332-2-2 UL 1581 § 1090 chemical resistance Good, application-related testing Gasoline resistance DIN EN 60811-404 Good, application-related testing	Approvals	
Cable identification 901 wire arrangement brown, white, blue, black Outer-diameter (jacket) 1,3 mm Tolerance outer diameter (sheath) ± 5 % Material wire insulation PVC Amount wires 4 Conductor crosssection (wire) 0,34 mm² Min. operating temperature (static) -40 °C Max. operating temperature (fixed) 105 °C Operating temperature min. (dynamic) -5 °C Operating temperature max. (dynamic) 105 °C Flame resistance UL 1581 § 1100 FT2 IEC 60332-2-2 UL 1581 § 1090 chemical resistance Good, application-related testing Gasoline resistance DIN EN 60811-404 Good, application-related testing	UL 50E	yes
wire arrangement brown, white, blue, black Outer-diameter (jacket) 1,3 mm Tolerance outer diameter (sheath) ±5 % Material wire insulation PVC Amount wires 4 Conductor crosssection (wire) 0,34 mm² Min. operating temperature (static) -40 °C Max. operating temperature (fixed) 105 °C Operating temperature min. (dynamic) -5 °C Operating temperature max. (dynamic) 105 °C Flame resistance UL 1581 § 1100 FT2 IEC 60332-2-2 UL 1581 § 1090 chemical resistance Good, application-related testing Gasoline resistance DIN EN 60811-404 Good, application-related testing	Installation Cable	
Outer-diameter (jacket) 1,3 mm Tolerance outer diameter (sheath) ± 5 % Material wire insulation PVC Amount wires 4 Conductor crosssection (wire) 0,34 mm² Min. operating temperature (static) -40 °C Max. operating temperature (fixed) 105 °C Operating temperature min. (dynamic) -5 °C Operating temperature max. (dynamic) 105 °C	Cable identification	901
Outer-diameter (jacket) 1,3 mm Tolerance outer diameter (sheath) ± 5 % Material wire insulation PVC Amount wires 4 Conductor crosssection (wire) 0,34 mm² Min. operating temperature (static) -40 °C Max. operating temperature (fixed) 105 °C Operating temperature min. (dynamic) -5 °C Operating temperature max. (dynamic) 105 °C	wire arrangement	brown, white, blue, black
Material wire insulation PVC Amount wires 4 Conductor crosssection (wire) 0,34 mm² Min. operating temperature (static) -40 °C Max. operating temperature (fixed) 105 °C Operating temperature min. (dynamic) -5 °C Operating temperature max. (dynamic) 105 °C Flame resistance UL 1581 § 1100 FT2 IEC 60332-2-2 UL 1581 § 1090 chemical resistance Good, application-related testing Gasoline resistance DIN EN 60811-404 Good, application-related testing	Outer-diameter (jacket)	1,3 mm
Amount wires 4 Conductor crosssection (wire) 0,34 mm² Min. operating temperature (static) 40 °C Max. operating temperature (fixed) 105 °C Operating temperature min. (dynamic) 5 °C Operating temperature max. (dynamic) 105 °C Flame resistance UL 1581 § 1100 FT2 IEC 60332-2-2 UL 1581 § 1090 chemical resistance Good, application-related testing Oil resistance DIN EN 60811-404 Good, application-related testing	Tolerance outer diameter (sheath)	±5%
Conductor crosssection (wire) Min. operating temperature (static) Max. operating temperature (fixed) Operating temperature min. (dynamic) Operating temperature max. (dynamic) Operating temperature min. (dynamic) Oper	Material wire insulation	PVC
Min. operating temperature (static) Max. operating temperature (fixed) Operating temperature min. (dynamic) Operating temperature max. (dynamic) Operating temperature min. (dynamic	Amount wires	4
Max. operating temperature (fixed) Operating temperature min. (dynamic) Operating temperature max. (dynamic) Operating temperature max. (dynamic) 105 °C Flame resistance UL 1581 § 1100 FT2 IEC 60332-2-2 UL 1581 § 1090 chemical resistance Good, application-related testing Gasoline resistance Good, application-related testing Oil resistance DIN EN 60811-404 Good, application-related testing	Conductor crosssection (wire)	0,34 mm²
Max. operating temperature (fixed) Operating temperature min. (dynamic) Operating temperature max. (dynamic) Operating temperature max. (dynamic) 105 °C Flame resistance UL 1581 § 1100 FT2 IEC 60332-2-2 UL 1581 § 1090 chemical resistance Good, application-related testing Gasoline resistance Good, application-related testing Oil resistance DIN EN 60811-404 Good, application-related testing	Min. operating temperature (static)	-40 °C
Operating temperature min. (dynamic) -5 °C Operating temperature max. (dynamic) 105 °C Flame resistance UL 1581 § 1100 FT2 IEC 60332-2-2 UL 1581 § 1090 chemical resistance Good, application-related testing Gasoline resistance Oil resistance DIN EN 60811-404 Good, application-related testing	Max. operating temperature (fixed)	105 °C
Operating temperature max. (dynamic) 105 °C Flame resistance UL 1581 § 1100 FT2 IEC 60332-2-2 UL 1581 § 1090 chemical resistance Good, application-related testing Gasoline resistance Good, application-related testing Oil resistance DIN EN 60811-404 Good, application-related testing	Operating temperature min. (dynamic)	
Flame resistance UL 1581 § 1100 FT2 IEC 60332-2-2 UL 1581 § 1090 chemical resistance Good, application-related testing Gasoline resistance Good, application-related testing Oil resistance DIN EN 60811-404 Good, application-related testing	Operating temperature max. (dynamic)	
Chemical resistance Good, application-related testing Gasoline resistance Good, application-related testing Oil resistance DIN EN 60811-404 Good, application-related testing	Flame resistance	UL 1581 § 1100 FT2 IEC 60332-2-2 UL 1581 § 1090
Gasoline resistance Good, application-related testing Oil resistance DIN EN 60811-404 Good, application-related testing	chemical resistance	
Oil resistance DIN EN 60811-404 Good, application-related testing	Gasoline resistance	
	Oil resistance	
	Bending radius (fixed)	

The information in this Product-PDF has been compiled with the utmost care. Liability for the correctness completeness and topicality of the information is restricted to gross negligence. Version: 2024-05-04