

Adaptor M12 male / M12 female A-cod.

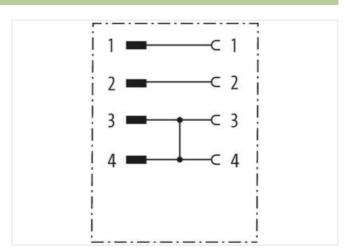
4-pol.

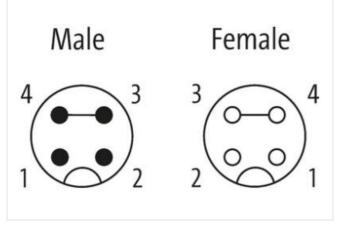
Adapter Male - female M12 - M124-pole (bridged)

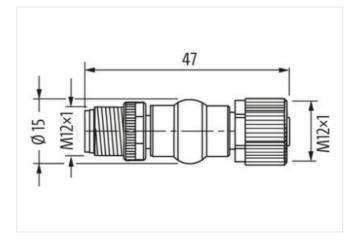
Link to Product

Illustration









Product may differ from Image



| Side 1 | |
|-------------------------------------|-------------------|
| Tightening torque | 0,6 Nm |
| Mounting method | inserted, screwed |
| Family construction form | M12 |
| Material | PUR |
| Width across flats | SW13 |
| Degree of protection (EN IEC 60529) | IP67 |

The information in this Product-PDF has been compiled with the utmost care. Liability for the correctness completeness and topicality of the information is restricted to gross negligence. Version: 2024-05-04



stay connected

| Commercial data | | |
|--|---|--|
| ECLASS-6.0 | 27279218 | |
| ECLASS-6.1 | 27260702 | |
| ECLASS-7.0 | 27440102 | |
| ECLASS-8.0 | 27440102 | |
| ECLASS-9.0 | 27440106 | |
| ECLASS-10.1 | 27440102 | |
| ECLASS-11.1 | 27440102 | |
| ECLASS-12.0 | 27440106 | |
| ETIM-5.0 | EC001855 | |
| customs tariff number | 85366990 | |
| GTIN | 4048879196956 | |
| Packaging unit | 1 | |
| Electrical data Supply | | |
| Operating voltage AC max. | 250 V | |
| Operating voltage DC max. | 250 V | |
| Operating voltage AC max. (UL-listed) | 30 V | |
| Operating voltage DC max. (UL-listed) | 30 V | |
| Current operating per contact max. | 4 A | |
| Device protection Electrical | | |
| Additional condition protection degree | inserted, screwed | |
| Pollution Degree | 3 | |
| Rated surge voltage | 2,5 kV | |
| Material group (IEC 60664-1) | ı | |
| Mechanical data Material data | | |
| Coating locking | Nickeled | |
| Locking material | Zinc die-casting | |
| Mechanical data Mounting data | | |
| Mounting method | inserted, screwed, Shaking protection | |
| Environmental characteristics Climatic | | |
| Operating temperature min. | -25 °C | |
| Operating temperature max. | 85 °C | |
| Important installation notes | | |
| Note on strain relief | Protect the connectors by suitable measures from mechanical loads, e.g. by the usage of cable ties. | |
| Note on bending radius | Attention: Observe the permissible bending radii when laying cables, as the IP protection class can be endangered by excessive bending forces. | |
| Conformity | | |
| Product standard | DIN EN 61076-2-101 (M12) | |