

M12 male 0° / M12 female 0° A-cod.

PVC 3x0.34 ye UL/CSA 0.3m

Male straight – female straight

M12 - M12, 3-pole

Art-No. 7005 - M12 Lite - (plastic hexagonal screw) on request

Plastic housings with good resistance against chemicals and oils.

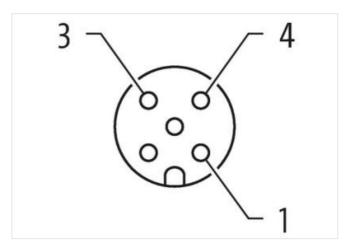
The resistance to aggressive media should be individually tested for your application. Further details on request.

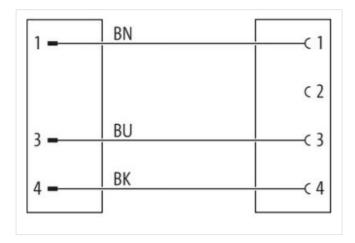
Further cable lengths on request.

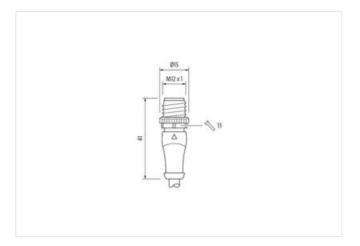
Link to Product

Illustration





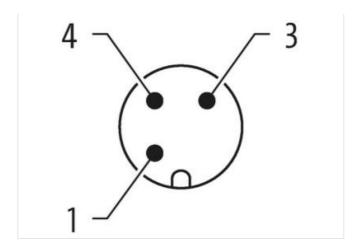






stay connected





Product may differ from Image













Cable length	0,3 m
Side 1	
Tightening torque	0,6 Nm
Mounting method	inserted, screwed
Family construction form	M12
Thread	M12 x 1
suitable for corrugated tube (internal Ø)	10 mm
Coding	A
Material	PUR
No. of poles	3
Width across flats	SW13
Degree of protection (EN IEC 60529)	IP65, IP66K, IP67
Side 2	
Tightening torque	0,6 Nm
Mounting method	inserted, screwed
Family construction form	M12
Thread	M12 x 1
suitable for corrugated tube (internal Ø)	10 mm
Coding	A
Material	PUR
No. of poles	3
Width across flats	SW13
Commercial data	
ECLASS-6.0	27279218
ECLASS-7.0	27279218
ECLASS-8.0	27279218
ECLASS-9.0	27060311
ECLASS-10.1	27060311
ECLASS-11.1	27060311
ECLASS-12.0	27060311
ETIM-5.0	EC001855
customs tariff number	85444290



stay connected

Peneting village AC max. 250 V Operating village AC max. 250 V Operating village AC (UL-lated) 30 V Operating village DC (UL-lated) 4 A Operat	GTIN	4048879186759
Operating voltage AC max. 250 V Operating voltage DC max. 250 V Operating voltage AC (UL island) 30 V Operating voltage DC (UL island) 30 V Operating voltage pc CUL island) 30 V Current operating per contact max. 4 A Installation Connection Mounting set MIX x Mounting set Mix x ****	Packaging unit	1
Operating voltage DC max 250 V Operating voltage AC (UL-listed) 30 V Operating voltage AC (UL-listed) 30 V Operating voltage AC (UL-listed) 30 V Operating voltage AC (UL-listed) Multiple AC (UL-listed) Installation Connection M12 x 1 Mounting set M12 x 1 Device protection Electrical Additional condition protection degree Additional condition protection degree 3 Railed surge voltage 2,5 kV Machanical data Material data 1 Machanical data Material data 1 Locking ploshing Nickeled Coating to loiding Nickeled Coating to loiding <t< td=""><td>Electrical data Supply</td><td></td></t<>	Electrical data Supply	
Operating voltage DC max 250 V Operating voltage AC (UL-listed) 30 V Operating voltage AC (UL-listed) 30 V Operating voltage AC (UL-listed) 30 V Operating voltage AC (UL-listed) Multiple AC (UL-listed) Installation Connection M12 x 1 Mounting set M12 x 1 Device protection Electrical Additional condition protection degree Additional condition protection degree 3 Railed surge voltage 2,5 kV Machanical data Material data 1 Machanical data Material data 1 Locking ploshing Nickeled Coating to loiding Nickeled Coating to loiding <t< td=""><td>Operating voltage AC max.</td><td>250 V</td></t<>	Operating voltage AC max.	250 V
Operating voltage AC (UL island) 30 V Operating voltage DC (UL-island) 30 V Current operating promised max. 4 A Installation Connection M12 x 1 Device protection Electrical Value of Product of Device protection (Electrical Sections) Additional condition protection degree insented, screwed Pollution Degree 3 Raided surge voltage 2,5 kV Material group (EC 80884-1) I Mechanical data Martial data Value (Electrical Sections) Coating of Isling nickleded Coating of Isling nickleded Moltring screw connection 2nc die-casting Mechanical data Mounting data Mechanical data Mounting data Mechanical data Mounting data Mechanical data Mounting data Mounting method inserted, screwed, Shaking protection Environmental characteristics Climatic Coperating temperature max. 85 °C Operating temperature max. 85 °C Operating temperature max. 85 °C Operating temperature max. 85 °C Note on strain relief Protect the connectors		
Operating vollage DC (UL-island) 30 Y Current operating per contact max. 4 A Incisitation [Connection M12 x 1 Device projection [Electrical M2 x 1 Additional condition protection of projection degree inserted, screwed Pollution Degree 3 Raude durp voltage 2.5 k V Machanical data [Microil data] McChanical data [Microil data] Coating looking Nickelold Coating looking nickel plated Locking anterial Zinc de-casting Multimate screw commodition Zinc de-casting Multimate screw commodition Zinc de-casting Multimated screw commodition Zinc de-casting Mounting method Inserted, screwed, Shaking protection Environmental characteristics Climatic Circle (Commonity Commonity	· · · · · · · · · · · · · · · · · · ·	30 V
		30 V
Mounting set M12 x 1 Device protection Electrical Additional condition protection degree inserted, screwed Pollution Degree 3 Rated surge voltage 2.5 kV Meterial group (EC 60664+1) I Mechanical data Miterial data Mickeled Coating of fifting Nickeled Coating of fifting nickel plated Locking material Zim de-casting Material sprew connection Zim de-casting Mechanical data Mounting data Mickeled Environmental characteristics Climatic Comparing temperature min. Environmental characteristics Climatic Comparing temperature min. 25 °C Operating temperature min. 25 °C Comparing temperature may depending on cable quality Important Installation notes Actinion notes Note on strain civiled Protect the connectors by suitable measures from mechanical loads, e.g. by the usage of cable items. Note on bending radius Attention: Observe the permissible bending radii when laying cables, as the IP protection class can be endangered by excessive bending forces. Conformity Important linating temperature may Important lin	Current operating per contact max.	4 A
Device protection Electrical Inserted, screwed	Installation Connection	
Additional condition protection degree inserted, screwed Pollution Degree 3 Rated surge voltage 2,5 kV Material group (IEC 60684-1) 1 Mechanical data Material data Coating locking Nickeled Coating of Riting nickel plated Locking material Zinc die-casting Material screw connection Zinc die-casting Mounting method inserted, screwed, Shaking protection Environmental characteristics Climatic Poperating temperature min. 25 °C Operating temperature max. 85 °C Additional condition temperature range depending on cable quality Important installation notes Note on strain relief Protect the connectors by suitable measures from mechanical loads, e.g. by the usage of cable dies. Attention: Observe the permissible bending radii when laying cables, as the IP protection class can be endangered by excessive bending forces. Conformity Product standard DIN EN 61076-2-101 (M12) Installation Cable Cable Type 1 Jacket Color yellow Type of Certificate QURus Amount stranding 1 Stranding 3 wires twisted wire arrangement brown, back, blue Cable wind a surgement (acket) 4.6 mm Tolerance outer diameter (sacket) 4.6 mm Tolerance outer diameter (sacket) 4.6 mm Outer diameter (acket) 4.6 mm Outer diameter insulation PVC Amount wires Amount stranding 1,25 mm Outer diameter insulation 1,25 mm	Mounting set	M12 x 1
Pollution Degree 3 Ratied surge voltage 2,5 k/V Material group (IEC 696841) 1 Mechanical data Material data Incentify (Coating) Coating of fitting nickel plated Locking material Zinc die-casting Mechanical data Mounting data Mechanical data Mounting data Mechanical data Mounting data Inserted, screwed, Shaking protection Environmental characteristics Climatic Protect may be compared to make the contracter streams of depending on cable quality Operating temperature max. 25 °C Additional condition temperature range depending on cable quality Important installation notes Note on strain relief Note on bending radius Protect the connectors by suitable measures from mechanical loads, e.g. by the usage of cable ties. Attention: Observe the permissible bending radii when laying cables, as the IP protection class can be endangered by excessive bending forces. Conformity Product standard DIN EN 61076-2-101 (M12) Installation Cable Cable identification Cable identification 013 Cable identification 014 Cable identification	Device protection Electrical	
Raterial group (IEC 60684-1) 1 Mechanical data Material data I Coating locking Nickeled Coating of Itting nickel plated Locking material Zinc die-casting Material screw connection Zinc die-casting Mechanical data Mounting data Mounting method Environmental characteristics Climatic Formating temperature min. Operating temperature max. 85 °C Additional condition temperature range depending on cable quality Important installation notes Note on strain relief Protect the connectors by suitable measures from mechanical loads, e.g. by the usage of cable ties. Note on bending radius Altention: Observe the permissible bending radii when laying cables, as the IP protection class can be endangered by excessive bending forces. Conformity Product slandard DIN EN 61076-2-101 (M12) Installation Cable Cable identification 013 Cable identification 013 Alterition: Qualification Cable identification 014 Alterition: Qualification Cable identification 019 Alterition: Qualification Type of Certificate	Additional condition protection degree	inserted, screwed
Material group (IEC 60664+1) I Mechanical data Material data Mickeled Coating locking Nickeled Coating of litting nickel plated Locking material Zinc die casting Material screw connection Zinc die casting Mechanical data Mounting data Mounting method Inserted, screwed, Shaking protection Inserted, screwed, Shaking protection Environmental characteristics Climatic Operating temperature min. 25 °C Operating temperature max. 85 °C Additional condition temperature range depending on cable quality depending temperature max. 45 °C Note on strain relief Protect the connectors by suitable measures from mechanical loads, e.g. by the usage of cable ties. Note on bending radius Attention: Observe the permissible bending radii when laying cables, as the IP protection class can be endangered by excessive bending forces. Conformity Product standard DIN EN 61076-2-101 (M12) Product standard DIN EN 61076-2-101 (M12) Cable Type 1 Cable (dentification Cable (Pollution Degree	3
Mechanical data Material data Nickeled Coating of hiting nickel plated Locking material Zinc die-casting Material screw connection Zinc die-casting Mechanical data Mounting data Mounting method Mounting method inserted, screwed, Shaking protection Environmental characteristics Climatic Environmental characteristics Climatic Operating temperature min. -25 °C Operating temperature max. 85 °C Additional condition temperature range depending on cable quality Important installation notes Volume on strain relief Note on strain relief Protect the connectors by suitable measures from mechanical loads, e.g., by the usage of cable ties. Attention: Observe the permissible bending radii when laying cables, as the IP protection class can be endanged by excessive bending forces. Conformity In En 61076-2-101 (M12) Installation Cable In En 61076-2-101 (M12) Installation Cable In Image: Cable identification Cable (above the color yellow Type of Certificate CURUS Amount stranding 1 Stranding 3 view twisted<	Rated surge voltage	2,5 kV
Casting locking Nickeled Casting of litting nickel plated Locking material Zinc die-casting Material screw connection Zinc die-casting Mechanical data Mounting data Mounting method inserted, screwed, Shaking protection Environmental characteristics Climatic Operating temperature min25 °C Operating temperature min25 °C Additional condition temperature range depending on cable quality Important installation notes Note on strain relief Protect the connectors by suitable measures from mechanical loads, e.g. by the usage of cable ties. Attention: Observe the permissible bending radii when laying cables, as the IP protection class can be endangered by excessive bending forces. Conformity Product standard DIN EN 61076-2-101 (M12) Installation Cable Cable identification 013 Cable Type 1	Material group (IEC 60664-1)	1
Coating of fitting naterial Zinc die-casting Material screw connection Zinc die-casting Material screw connection Zinc die-casting Material screw connection inserted, screwed, Shaking protection Environmental characteristics Climatic Operating temperature min. 25 °C Operating temperature max. 85 °C Additional condition temperature max depending on cable quality Important installation notes Note on strain relief Protect the connectors by suitable measures from mechanical loads, e.g. by the usage of cable ties. Attention: Observe the permissible bending radii when laying cables, as the IP protection class can be endangered by excessive bending forces. Conformity Product standard DIN EN 61076-2-101 (M12) Installation Cable 1	Mechanical data Material data	
Coating of fitting naterial Zinc die-casting Material screw connection Zinc die-casting Material screw connection Zinc die-casting Material screw connection inserted, screwed, Shaking protection Environmental characteristics Climatic Operating temperature min. 25 °C Operating temperature max. 85 °C Additional condition temperature max depending on cable quality Important installation notes Note on strain relief Protect the connectors by suitable measures from mechanical loads, e.g. by the usage of cable ties. Attention: Observe the permissible bending radii when laying cables, as the IP protection class can be endangered by excessive bending forces. Conformity Product standard DIN EN 61076-2-101 (M12) Installation Cable 1	Coating locking	Nickeled
Locking material Zinc die-casting Material screw connection Zinc die-casting Mechanical datal Mounting data Mounting method Inserted, screwed, Shaking protection Environmental Characteristics Climatic Operating temperature min. -25 °C Operating temperature max. 85 °C Additional condition temperature range depending on cable quality Important installation notes Value on strain relief Protect the connectors by suitable measures from mechanical loads, e.g. by the usage of cable ties. Note on bending radius Attention: Observe the permissible bending radii when laying cables, as the IP protection class can be endangered by excessive bending forces. Conformity Product standard DIN EN 61076-2-101 (M12) Installation Cable Olis Cable Type 1 Cable dentification 013 Cable Type 1 Jacket Color yellow Type of Certificate cURus Amount stranding 1 Stranding 3 wires twisted wire arrangement brown, black, blue Cable weight 34,1 g/m Material jacket PVC Shore hardness ja	* *	
Material screw connection Zinc die-casting Mechanical data Mounting data Mounting method inserted, screwed, Shaking protection Environmental characteristics Climatic Comparing temperature min. -25°C Operating temperature max. 85°C Additional condition temperature range depending on cable quality Important installation notes Note on strain relief Protect the connectors by suitable measures from mechanical loads, e.g. by the usage of cable ites. Note on bending radius Attention: Observe the permissible bending radii when laying cables, as the IP protection class can be endangered by excessive bending forces. Conformity Product standard DIN EN 61076-2-101 (M12) Installation Cable Cable identification 013 Cable identification 013 Cable identification 014 Type of Certificate CURus CURus Amount stranding 1 Stranding 3 wires twisted wire arrangement brown, black, blue Cable weight 34,1 g/m Material jacket PVC Store hardness jacket 85 ± 5 Shore A Freedom from ingredients (jacket) 4,6 mm		<u>`</u>
Mechanical data Mounting method inserted, screwed, Shaking protection Environmental characteristics Climatic Operating temperature min25 °C Operating temperature max. 85 °C Additional condition temperature range depending on cable quality Important installation notes Note on strain relief Protect the connectors by suitable measures from mechanical loads, e.g. by the usage of cable ties. Attention: Observe the permissible bending radii when laying cables, as the IP protection class can be endangered by excessive bending forces. Contormity Product standard DIN EN 61076-2-101 (M12) Installation Cable Cable Identification 013 Cable Type 1 Jacket Color yellow Type of Certificate cURus Amount stranding 1 Stranding 3 wires twisted wire arrangement brown, black, blue Cable weigh 34,1 g/m Material jacket PVC Shore hardness jacket 85 ± 5 Shore A Freedom from ingredients (jacket) lead-free, cadmium-free, CFC-free, silicone-free Outer diameter (jacket) 1,25 mm Outer diameter (isolation 1,25 mm Outer diameter insulation 1,25 mm Outer diameter insulation 1,25 mm Outer diameter insulation 1,25 mm Outer diameter (isolation 1,25 mm Outer diameter insulation 1,25 mm Outer diameter (isolation 1,25 mm Outer diameter folerance core insulation 1,25 mm Outer diameter folerance core insulation 1,25 mm		
Environmental characteristics Climatic Operating temperature min25 °C Operating temperature max. 85 °C Additional condition temperature range depending on cable quality Important installation notes Note on strain relief Protect the connectors by suitable measures from mechanical loads, e.g. by the usage of cable ties. Note on bending radius Attention: Observe the permissible bending radii when laying cables, as the IP protection class can be endangered by excessive bending forces. Conformity Product standard DIN EN 61076-2-101 (M12) Installation Cable Cable identification 013 Cable Type 1 Jacket Color yellow Type of Certificate cURus Amount stranding 1 Stranding 3 wires twisted wire arrangement brown, black, blue Cable weigth 34,1 g/m Material jacket PVC Shore hardness jacket PVC Shore hardness jacket PVC Guer-diameter (jacket) 4,6 mm Tolerance outer diameter (sheath) ± 5 % Material wire insulation PVC Material wire insulation 1,25 mm Outer diameter tolerance core insulation ± 5 % Outer diameter insulation 1,25 mm Outer diameter tolerance core insulation ± 5 %	Mechanical data Mounting data	
Operating temperature min. -25 °C Operating temperature max. 85 °C Additional condition temperature range depending on cable quality Important installation notes Important installation notes Note on strain relief Protect the connectors by suitable measures from mechanical loads, e.g. by the usage of cable ties. Note on bending radius Attention: Observe the permissible bending radii when laying cables, as the IP protection class can be endangered by excessive bending forces. Conformity Product standard Installation Cable Installation Cable Cable dentification 013 Cable intermediate (about 1) 1 Jacket Color yellow Type of Certificate cURus Amount stranding 1 Stranding 3 wires twisted wire arrangement brown, black, blue Cable weigth 34,1 g/m Material jacket PVC Shore hardness jacket 85 ± 5 Shore A Freedom from ingredients (jacket) lead-free, cadmium-free, CFC-free, silicone-free Outer-diameter (jacket) 4,6 mm Tolerance outer diameter (sheath)	Mounting method	inserted, screwed, Shaking protection
Operating temperature max. Additional condition temperature range depending on cable quality Important installation notes Note on strain relief Protect the connectors by suitable measures from mechanical loads, e.g. by the usage of cable ties. Attention: Observe the permissible bending radii when laying cables, as the IP protection class can be endangered by excessive bending forces. Conformity Product standard DIN EN 61076-2-101 (M12) Installation Cable Cable identification 013 Cable Type 1 Jacket Color yellow Type of Certificate cURus Amount stranding 1 Stranding 3 wires twisted wire arrangement brown, black, blue Cable weigth 34,1 g/m Material jacket PVC Shore hardness jacket 85 ± 5 Shore A Freedom from ingredients (jacket) lead-free, cadmium-free, CFC-free, silicone-free Outer-diameter (jacket) 4,6 mm Tolerance outer diameter (sheath) ± 5 % Material wire insulation 1,25 mm Outer diameter tolerance core insulation ± 5 % Outer diameter tolerance core insulation ± 5 % Outer diameter issulation 1,25 mm Outer diameter tolerance core insulation ± 5 %	Environmental characteristics Climatic	
Operating temperature max. Additional condition temperature range depending on cable quality Important installation notes Note on strain relief Protect the connectors by suitable measures from mechanical loads, e.g. by the usage of cable ties. Attention: Observe the permissible bending radii when laying cables, as the IP protection class can be endangered by excessive bending forces. Conformity Product standard DIN EN 61076-2-101 (M12) Installation Cable Cable identification 013 Cable Type 1 Jacket Color yellow Type of Certificate cURus Amount stranding 1 Stranding 3 wires twisted wire arrangement brown, black, blue Cable weigth 34,1 g/m Material jacket PVC Shore hardness jacket 85 ± 5 Shore A Freedom from ingredients (jacket) lead-free, cadmium-free, CFC-free, silicone-free Outer-diameter (jacket) 4,6 mm Tolerance outer diameter (sheath) ± 5 % Material wire insulation 1,25 mm Outer diameter tolerance core insulation ± 5 % Outer diameter tolerance core insulation ± 5 % Outer diameter issulation 1,25 mm Outer diameter tolerance core insulation ± 5 %	Operating temperature min	-25 °C
Additional condition temperature range depending on cable quality Important installation notes Note on strain relief Protect the connectors by suitable measures from mechanical loads, e.g. by the usage of cable ties. Attention: Observe the permissible bending radii when laying cables, as the IP protection class can be endangered by excessive bending forces. Conformity Product standard DIN EN 61076-2-101 (M12) Installation Cable Cable identification 013 Cable Type 1 Jacket Color yellow Type of Certificate cURus Amount stranding 1 Stranding 3 wires twisted wire arrangement brown, black, blue Cable weigth 34,1 g/m Material jacket PVC Shore hardness jacket 85 5 Shore A Freedom from ingredients (jacket) lead-free, cadmium-free, CFC-free, silicone-free Outer-diameter (jacket) 4,6 mm Tolerance outer diameter (sheath) ± 5 % Material wire insulation 1,25 mm Outer diameter tolerance core insulation ± 5 %	<u> </u>	
Important installation notes Note on strain relief Protect the connectors by suitable measures from mechanical loads, e.g. by the usage of cable ties. Note on bending radius Attention: Observe the permissible bending radii when laying cables, as the IP protection class can be endangered by excessive bending forces. Conformity Product standard Installation Cable Cable identification 013 Cable Type 1 Jacket Color yellow Type of Certificate cURus Amount stranding 1 Stranding 3 wires twisted wire arrangement brown, black, blue Cable weighth 34,1 g/m Material jacket PVC Shore hardness jacket 85 ± 5 Shore A Freedom from ingredients (jacket) lead-free, cadmium-free, CFC-free, silicone-free Outer-diameter (jacket) ± 5 % Material jacket wire insulation PVC Amount wires 3 Outer diameter (sheath) ± 5 % Material wire insulation 1,25 mm Outer diameter tolerance core insulation ± 5 %		
Note on strain relief Protect the connectors by suitable measures from mechanical loads, e.g. by the usage of cable ties. Attention: Observe the permissible bending radii when laying cables, as the IP protection class can be endangered by excessive bending forces. Conformity Product standard DIN EN 61076-2-101 (M12) Installation Cable Cable Identification 013 Cable Type 1 Jacket Color yellow Type of Certificate cURus Amount stranding 1 Stranding 3 wires twisted wire arrangement brown, black, blue Cable weigth 34,1 g/m Material jacket PVC Shore hardness jacket 85 ± 5 Shore A Freedom from ingredients (jacket) lead-free, cadmium-free, CFC-free, silicone-free Outer-diameter (jacket) 4,6 mm Tolerance outer diameter (sheath) ± 5 % Outer diameter tolerance core insulation 1,25 mm Outer diameter tolerance core insulation ± 5 %	<u> </u>	coponium g on cable quamy
Attention: Observe the permissible bending radii when laying cables, as the IP protection class can be endangered by excessive bending forces. Conformity Product standard DIN EN 61076-2-101 (M12) Installation Cable Cable identification 013 Cable Type 1 Jacket Color yellow Type of Certificate cURus Amount stranding 1 Stranding 3 wires twisted wire arrangement brown, black, blue Cable weigth 34,1 g/m Material jacket PVC Shore hardness jacket 85 ± S Shore A Freedom from ingredients (jacket) lead-free, cadmium-free, CFC-free, silicone-free Outer-diameter (jacket) ± 5 % Material wire insulation PVC Amount wires 3 Outer diameter tolerance core insulation ± 5 %	•	Destant the appropriate to the second of the
endangered by excessive bending forces. Conformity Product standard DIN EN 61076-2-101 (M12) Installation Cable Cable identification 013 Cable Type 1 Jacket Color yellow Type of Certificate cURus Amount stranding 1 Stranding 3 wires twisted wire arrangement brown, black, blue Cable weigth 34,1 g/m Material jacket PVC Shore hardness jacket 85 ± 5 Shore A Freedom from ingredients (jacket) lead-free, cadmium-free, CFC-free, silicone-free Outer-diameter (jacket) 4,6 mm Material wire insulation PVC Amount wires 3 Outer diameter insulation 1,25 mm Outer diameter insulation 1,25 mm Outer diameter tolerance core insulation ± 5 %		
Product standard DIN EN 61076-2-101 (M12) Installation Cable Cable identification 013 Cable Type 1 Jacket Color yellow Type of Certificate cURus Amount stranding 1 Stranding 3 wires twisted wire arrangement brown, black, blue Cable weigth 34,1 g/m Material jacket PVC Shore hardness jacket 85 ± 5 Shore A Freedom from ingredients (jacket) lead-free, cadmium-free, CFC-free, silicone-free Outer-diameter (jacket) 4,6 mm Tolerance outer diameter (sheath) ± 5 % Material wire insulation PVC Amount wires 3 Outer diameter insulation 1,25 mm Outer diameter tolerance core insulation 1,25 mm	Note on bending radius	
Installation Cable Cable identification 013 Cable Type 1 Jacket Color yellow Type of Certificate CURus Amount stranding 1 Stranding 3 wires twisted wire arrangement brown, black, blue Cable weigth 34,1 g/m Material jacket PVC Shore hardness jacket 85 ± 5 Shore A Freedom from ingredients (jacket) lead-free, cadmium-free, CFC-free, silicone-free Outer-diameter (jacket) 4,6 mm Tolerance outer diameter (sheath) ± 5 % Material wire insulation PVC Amount wires 3 Outer diameter insulation 1,25 mm Outer diameter tolerance core insulation ± 5 %	Conformity	
Cable identification 013 Cable Type 1 Jacket Color yellow Type of Certificate cURus Amount stranding 1 Stranding 3 wires twisted wire arrangement brown, black, blue Cable weigth 34,1 g/m Material jacket PVC Shore hardness jacket 85 ± 5 Shore A Freedom from ingredients (jacket) lead-free, cadmium-free, CFC-free, silicone-free Outer-diameter (jacket) 4,6 mm Tolerance outer diameter (sheath) ± 5 % Material wire insulation PVC Amount wires 3 Outer diameter insulation 1,25 mm Outer diameter tolerance core insulation ± 5 %	Product standard	DIN EN 61076-2-101 (M12)
Cable Type 1 Jacket Color yellow Type of Certificate cURus Amount stranding 1 Stranding 3 wires twisted wire arrangement brown, black, blue Cable weigth 34,1 g/m Material jacket PVC Shore hardness jacket 85 ± 5 Shore A Freedom from ingredients (jacket) lead-free, cadmium-free, CFC-free, silicone-free Outer-diameter (jacket) 4,6 mm Tolerance outer diameter (sheath) ± 5 % Material wire insulation PVC Amount wires 3 Outer diameter insulation 1,25 mm Outer diameter tolerance core insulation ± 5 %	Installation Cable	
Cable Type 1 Jacket Color yellow Type of Certificate cURus Amount stranding 1 Stranding 3 wires twisted wire arrangement brown, black, blue Cable weigth 34,1 g/m Material jacket PVC Shore hardness jacket 85 ± 5 Shore A Freedom from ingredients (jacket) lead-free, cadmium-free, CFC-free, silicone-free Outer-diameter (jacket) 4,6 mm Tolerance outer diameter (sheath) ± 5 % Material wire insulation PVC Amount wires 3 Outer diameter insulation 1,25 mm Outer diameter tolerance core insulation ± 5 %	Cable identification	013
Jacket Color yellow Type of Certificate cURus Amount stranding 1 Stranding 3 wires twisted wire arrangement brown, black, blue Cable weigth 34,1 g/m Material jacket PVC Shore hardness jacket 85 ± 5 Shore A Freedom from ingredients (jacket) lead-free, cadmium-free, CFC-free, silicone-free Outer-diameter (jacket) 4,6 mm Tolerance outer diameter (sheath) ± 5 % Material wire insulation PVC Amount wires 3 Outer diameter insulation 1,25 mm Outer diameter tolerance core insulation ± 5 %		
Type of Certificate cURus Amount stranding 1 Stranding 3 wires twisted wire arrangement brown, black, blue Cable weigth 34,1 g/m Material jacket PVC Shore hardness jacket 85 ± 5 Shore A Freedom from ingredients (jacket) lead-free, cadmium-free, CFC-free, silicone-free Outer-diameter (jacket) 4,6 mm Tolerance outer diameter (sheath) ± 5 % Material wire insulation PVC Amount wires 3 Outer diameter insulation 1,25 mm Outer diameter tolerance core insulation ± 5 %		
Amount stranding 1 Stranding 3 wires twisted wire arrangement brown, black, blue Cable weigth 34,1 g/m Material jacket PVC Shore hardness jacket 85 ± 5 Shore A Freedom from ingredients (jacket) lead-free, cadmium-free, CFC-free, silicone-free Outer-diameter (jacket) 4,6 mm Tolerance outer diameter (sheath) ± 5 % Material wire insulation PVC Amount wires 3 Outer diameter insulation 1,25 mm Outer diameter tolerance core insulation ± 5 %	Type of Certificate	
Stranding 3 wires twisted wire arrangement brown, black, blue Cable weigth 34,1 g/m Material jacket PVC Shore hardness jacket 85 ± 5 Shore A Freedom from ingredients (jacket) lead-free, cadmium-free, CFC-free, silicone-free Outer-diameter (jacket) 4,6 mm Tolerance outer diameter (sheath) ± 5 % Material wire insulation PVC Amount wires 3 Outer diameter insulation 1,25 mm Outer diameter tolerance core insulation ± 5 %	Amount stranding	
wire arrangement brown, black, blue Cable weigth 34,1 g/m Material jacket PVC Shore hardness jacket 85 ± 5 Shore A Freedom from ingredients (jacket) lead-free, cadmium-free, CFC-free, silicone-free Outer-diameter (jacket) 4,6 mm Tolerance outer diameter (sheath) ± 5 % Material wire insulation PVC Amount wires 3 Outer diameter insulation 1,25 mm Outer diameter tolerance core insulation ± 5 %	Stranding	3 wires twisted
Material jacket PVC Shore hardness jacket 85 ± 5 Shore A Freedom from ingredients (jacket) lead-free, cadmium-free, CFC-free, silicone-free Outer-diameter (jacket) 4,6 mm Tolerance outer diameter (sheath) ± 5 % Material wire insulation PVC Amount wires 3 Outer diameter insulation 1,25 mm Outer diameter tolerance core insulation ± 5 %	wire arrangement	brown, black, blue
Material jacket PVC Shore hardness jacket 85 ± 5 Shore A Freedom from ingredients (jacket) lead-free, cadmium-free, CFC-free, silicone-free Outer-diameter (jacket) 4,6 mm Tolerance outer diameter (sheath) ± 5 % Material wire insulation PVC Amount wires 3 Outer diameter insulation 1,25 mm Outer diameter tolerance core insulation ± 5 %	Cable weigth	34,1 g/m
Freedom from ingredients (jacket) Outer-diameter (jacket) A,6 mm Tolerance outer diameter (sheath) E 5 % Material wire insulation PVC Amount wires 3 Outer diameter insulation 1,25 mm Outer diameter tolerance core insulation £ 5 %	Material jacket	PVC
Outer-diameter (jacket) 4,6 mm Tolerance outer diameter (sheath) ± 5 % Material wire insulation PVC Amount wires 3 Outer diameter insulation 1,25 mm Outer diameter tolerance core insulation ± 5 %	Shore hardness jacket	85 ± 5 Shore A
Tolerance outer diameter (sheath) ± 5 % Material wire insulation PVC Amount wires 3 Outer diameter insulation 1,25 mm Outer diameter tolerance core insulation ± 5 %	Freedom from ingredients (jacket)	lead-free, cadmium-free, CFC-free, silicone-free
Material wire insulation PVC Amount wires 3 Outer diameter insulation 1,25 mm Outer diameter tolerance core insulation ± 5 %	Outer-diameter (jacket)	4,6 mm
Amount wires 3 Outer diameter insulation 1,25 mm Outer diameter tolerance core insulation ± 5 %	Tolerance outer diameter (sheath)	±5%
Outer diameter insulation 1,25 mm Outer diameter tolerance core insulation ± 5 %	Material wire insulation	PVC
Outer diameter tolerance core insulation ± 5 %	Amount wires	3
	Outer diameter insulation	1,25 mm
Shore hardness wire insulation 45 ± 5 Shore D	Outer diameter tolerance core insulation	±5%
	Shore hardness wire insulation	45 ± 5 Shore D

The information in this Product-PDF has been compiled with the utmost care. Liability for the correctness completeness and topicality of the information is restricted to gross negligence. Version: 2024-05-09



Material properties wire insulation	good machinability
Ingredient freeness wire insulation	lead-free, cadmium-free, CFC-free, silicone-free
Amount strands (wire)	19
Diameter of single wires	0,15 mm
Conductor crosssection (wire)	0,34 mm ²
Material conductor wire	Stranded copper wire, bare
Conductor type (wire)	Strand class 5
Nominal voltage AC max.	300 V
Current load capacity (standard)	to DIN VDE 0298-4
Current load capacity min. wire	6 A
Electrical resistance line constant wire	57 Ω/km @ 20 °C
AC withstand voltage (wire - wire)	2 kV @ 60 s
Power frequency withstand voltage (wire - jacket)	2 kV @ 60 s
Min. operating temperature (static)	-30 °C
Max. operating temperature (fixed)	80 °C
Operating temperature min. (dynamic)	-5 °C
Operating temperature max. (dynamic)	80 °C
Flame resistance	UL 1581 § 1090 IEC 60332-2-2 UL 1581 § 1100 FT2
chemical resistance	Good, application-related testing
Gasoline resistance	Good, application-related testing
Oil resistance	Good, application-related testing DIN EN 60811-404
Bending radius (fixed)	5 x Outer diameter
Bending radius (dynamic)	10 x Outer diameter