

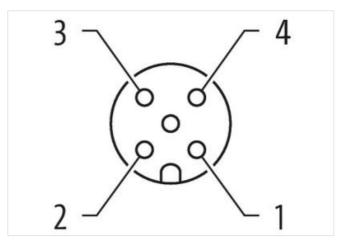
M12 male 0° / M12 female 0° A-cod.

PVC 4x0.34 ye UL/CSA 4m

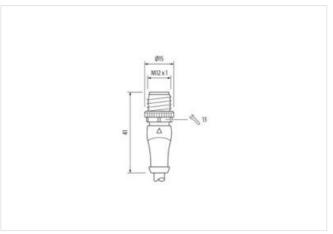
Male straight – female straight M12 – M12, 4-pole Art-No. 7005 - M12 Lite - (plastic hexagonal screw) on request Plastic housings with good resistance against chemicals and oils. The resistance to aggressive media should be individually tested for your application. Further details on request. Further cable lengths on request.

## Link to Product



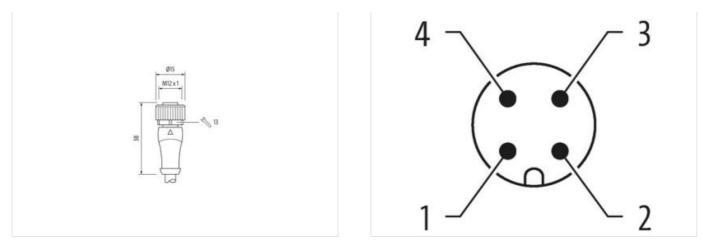






The information in this Product-PDF has been compiled with the utmost care. Liability for the correctness completeness and topicality of the information is restricted to gross negligence. Version: 2024-05-14





Product may differ from Image



Cable length	4 m
Side 1	
Tightening torque	0,6 Nm
Mounting method	inserted, screwed
Family construction form	M12
Thread	M12 x 1
suitable for corrugated tube (internal Ø)	10 mm
Coding	A
Material	PUR
Width across flats	SW13
Degree of protection (EN IEC 60529)	IP65, IP66K, IP67
Side 2	
Tightening torque	0,6 Nm
Mounting method	inserted, screwed
Family construction form	M12
Thread	M12 x 1
suitable for corrugated tube (internal Ø)	10 mm
Coding	A
Material	PUR
Width across flats	SW13
Commercial data	
ECLASS-6.0	27279218
ECLASS-7.0	27279218
ECLASS-8.0	27279218
ECLASS-9.0	27060311
ECLASS-10.1	27060311
ECLASS-11.1	27060311
ECLASS-12.0	27060311
ETIM-5.0	EC001855
customs tariff number	85444290
GTIN	4048879185226
Packaging unit	1

The information in this Product-PDF has been compiled with the utmost care. Liability for the correctness completeness and topicality of the information is restricted to gross negligence. Version: 2024-05-14



## Electrical data | Supply

Electrical data   Supply	
Operating voltage AC max.	250 V
Operating voltage DC max.	250 V
Operating voltage AC (UL-listed)	30 V
Operating voltage DC (UL-listed)	30 V
Current operating per contact max.	4 A
Installation   Connection	
Mounting set	M12 x 1
Device protection   Electrical	
Additional condition protection degree	inserted, screwed
Pollution Degree	3
Rated surge voltage	2,5 kV
Material group (IEC 60664-1)	
Mechanical data   Material data	
Coating locking	Nickeled
Coating of fitting	nickel plated
Locking material	Zinc die-casting
Material screw connection	Zinc die-casting
Mechanical data   Mounting data	
Mounting method	inserted, screwed, Shaking protection
Environmental characteristics   Climatic	
Operating temperature min.	-25 °C
Operating temperature max.	85 °C
Additional condition temperature range	depending on cable quality
Important installation notes	
important instanation notes	
Note on strain relief	Protect the connectors by suitable measures from mechanical loads, e.g. by the usage of cable ties.
•	Protect the connectors by suitable measures from mechanical loads, e.g. by the usage of cable ties. Attention: Observe the permissible bending radii when laying cables, as the IP protection class can be endangered by excessive bending forces.
Note on strain relief	Attention: Observe the permissible bending radii when laying cables, as the IP protection class can be
Note on strain relief Note on bending radius	Attention: Observe the permissible bending radii when laying cables, as the IP protection class can be
Note on strain relief Note on bending radius Conformity	Attention: Observe the permissible bending radii when laying cables, as the IP protection class can be endangered by excessive bending forces.
Note on strain relief Note on bending radius Conformity Product standard	Attention: Observe the permissible bending radii when laying cables, as the IP protection class can be endangered by excessive bending forces.
Note on strain relief Note on bending radius Conformity Product standard Installation   Cable	Attention: Observe the permissible bending radii when laying cables, as the IP protection class can be endangered by excessive bending forces. DIN EN 61076-2-101 (M12)
Note on strain relief Note on bending radius Conformity Product standard Installation   Cable wire arrangement	Attention: Observe the permissible bending radii when laying cables, as the IP protection class can be endangered by excessive bending forces.   DIN EN 61076-2-101 (M12)   brown, black, blue, white
Note on strain relief Note on bending radius Conformity Product standard Installation   Cable wire arrangement Cable identification	Attention: Observe the permissible bending radii when laying cables, as the IP protection class can be endangered by excessive bending forces.   DIN EN 61076-2-101 (M12)   brown, black, blue, white   014
Note on strain relief Note on bending radius Conformity Product standard Installation   Cable wire arrangement Cable identification Cable Type	Attention: Observe the permissible bending radii when laying cables, as the IP protection class can be endangered by excessive bending forces.   DIN EN 61076-2-101 (M12)   brown, black, blue, white   014   1
Note on strain relief Note on bending radius Conformity Product standard Installation   Cable wire arrangement Cable identification Cable Type Jacket Color	Attention: Observe the permissible bending radii when laying cables, as the IP protection class can be endangered by excessive bending forces.   DIN EN 61076-2-101 (M12)   brown, black, blue, white   014   1   yellow
Note on strain relief Note on bending radius Conformity Product standard Installation   Cable wire arrangement Cable identification Cable Type Jacket Color Type of Certificate	Attention: Observe the permissible bending radii when laying cables, as the IP protection class can be endangered by excessive bending forces.   DIN EN 61076-2-101 (M12)   brown, black, blue, white   014   1   yellow   cURus
Note on strain relief Note on bending radius Conformity Product standard Installation   Cable wire arrangement Cable identification Cable Type Jacket Color Type of Certificate Amount stranding	Attention: Observe the permissible bending radii when laying cables, as the IP protection class can be endangered by excessive bending forces.   DIN EN 61076-2-101 (M12)   brown, black, blue, white   014   1   yellow   cURus   1
Note on strain relief Note on bending radius Conformity Product standard Installation   Cable wire arrangement Cable identification Cable Type Jacket Color Type of Certificate Amount stranding Stranding wire arrangement Cable weigth	Attention: Observe the permissible bending radii when laying cables, as the IP protection class can be endangered by excessive bending forces.   DIN EN 61076-2-101 (M12)   brown, black, blue, white   014   1   yellow   cURus   1   4 wires twisted   brown, black, blue, white
Note on strain relief Note on bending radius Conformity Product standard Installation   Cable wire arrangement Cable identification Cable Type Jacket Color Type of Certificate Amount stranding Stranding wire arrangement Cable weigth Material jacket	Attention: Observe the permissible bending radii when laying cables, as the IP protection class can be endangered by excessive bending forces.   DIN EN 61076-2-101 (M12)   brown, black, blue, white   014   1   yellow   cURus   1   4 wires twisted   brown, black, blue, white   PVC
Note on strain relief Note on bending radius Conformity Product standard Installation   Cable wire arrangement Cable identification Cable Type Jacket Color Type of Certificate Amount stranding Stranding wire arrangement Cable weigth Material jacket Shore hardness jacket	Attention: Observe the permissible bending radii when laying cables, as the IP protection class can be endangered by excessive bending forces.   DIN EN 61076-2-101 (M12)   brown, black, blue, white   014   1   yellow   cURus   1   4 wires twisted   brown, black, blue, white   01, 200   85 ± 5 Shore A
Note on strain relief Note on bending radius Conformity Product standard Installation   Cable wire arrangement Cable identification Cable Type Jacket Color Type of Certificate Amount stranding Stranding wire arrangement Cable weigth Material jacket Shore hardness jacket Freedom from ingredients (jacket)	Attention: Observe the permissible bending radii when laying cables, as the IP protection class can be endangered by excessive bending forces.   DIN EN 61076-2-101 (M12)   brown, black, blue, white   014   1   yellow   cURus   1   4 wires twisted   brown, black, blue, white   01, 7 g/m   PVC   85 ± 5 Shore A   lead-free, cadmium-free, CFC-free, silicone-free
Note on strain relief Note on bending radius Conformity Product standard Installation   Cable wire arrangement Cable identification Cable Type Jacket Color Type of Certificate Amount stranding Stranding wire arrangement Cable weigth Material jacket Shore hardness jacket Freedom from ingredients (jacket) Outer-diameter (jacket)	Attention: Observe the permissible bending radii when laying cables, as the IP protection class can be endangered by excessive bending forces.   DIN EN 61076-2-101 (M12)   brown, black, blue, white   014   1   yellow   cURus   1   4 wires twisted   brown, black, blue, white   40,7 g/m   PVC   85 ± 5 Shore A   lead-free, cadmium-free, CFC-free, silicone-free   5 mm
Note on strain relief   Note on bending radius   Conformity   Product standard   Installation   Cable   wire arrangement   Cable identification   Cable Type   Jacket Color   Type of Certificate   Amount stranding   Stranding   wire arrangement   Cable weigth   Material jacket   Shore hardness jacket   Freedom from ingredients (jacket)   Outer-diameter (jacket)   Tolerance outer diameter (sheath)	Attention: Observe the permissible bending radii when laying cables, as the IP protection class can be endangered by excessive bending forces.   DIN EN 61076-2-101 (M12)   brown, black, blue, white   014   1   yellow   cURus   1   4 wires twisted   brown, black, blue, white   40,7 g/m   PVC   85 ± 5 Shore A   lead-free, cadmium-free, CFC-free, silicone-free   5 mm   ± 5 %
Note on strain relief   Note on bending radius   Conformity   Product standard   Installation   Cable   wire arrangement   Cable identification   Cable Type   Jacket Color   Type of Certificate   Amount stranding   Stranding   wire arrangement   Cable weigth   Material jacket   Shore hardness jacket   Freedom from ingredients (jacket)   Outer-diameter (jacket)   Tolerance outer diameter (sheath)   Material wire insulation	Attention: Observe the permissible bending radii when laying cables, as the IP protection class can be endangered by excessive bending forces.   DIN EN 61076-2-101 (M12)   brown, black, blue, white   014   1   yellow   cURus   1   4 wires twisted   brown, black, blue, white   40,7 g/m   PVC   85 ± 5 Shore A   lead-free, cadmium-free, CFC-free, silicone-free   5 mm   ± 5 %   PVC
Note on strain relief   Note on bending radius   Conformity   Product standard   Installation   Cable   wire arrangement   Cable identification   Cable identification   Cable Type   Jacket Color   Type of Certificate   Amount stranding   Stranding   wire arrangement   Cable weigth   Material jacket   Shore hardness jacket   Freedom from ingredients (jacket)   Outer-diameter (jacket)   Tolerance outer diameter (sheath)   Material wire insulation   Amount wires	Attention: Observe the permissible bending radii when laying cables, as the IP protection class can be endangered by excessive bending forces.   DIN EN 61076-2-101 (M12)   brown, black, blue, white   014   1   yellow   cURus   1   4 wires twisted   brown, black, blue, white   40,7 g/m   PVC   85 ± 5 Shore A   lead-free, cadmium-free, CFC-free, silicone-free   5 mm   ± 5 %   PVC   4
Note on strain relief   Note on bending radius   Conformity   Product standard   Installation   Cable   wire arrangement   Cable identification   Cable identification   Cable Type   Jacket Color   Type of Certificate   Amount stranding   Stranding   wire arrangement   Cable weigth   Material jacket   Shore hardness jacket   Freedom from ingredients (jacket)   Outer-diameter (jacket)   Tolerance outer diameter (sheath)   Material wire insulation   Amount wires   Outer diameter insulation	Attention: Observe the permissible bending radii when laying cables, as the IP protection class can be endangered by excessive bending forces.   DIN EN 61076-2-101 (M12)   brown, black, blue, white   014   1   yellow   cURus   1   4 wires twisted   brown, black, blue, white   40,7 g/m   PVC   85 ± 5 Shore A   lead-free, cadmium-free, CFC-free, silicone-free   5 mm   ± 5 %   PVC   4   1,25 mm
Note on strain relief   Note on bending radius   Conformity   Product standard   Installation   Cable   wire arrangement   Cable identification   Cable Type   Jacket Color   Type of Certificate   Amount stranding   Stranding   wire arrangement   Cable weigth   Material jacket   Shore hardness jacket   Freedom from ingredients (jacket)   Outer-diameter (jacket)   Tolerance outer diameter (sheath)   Material wire insulation   Amount wires   Outer diameter insulation   Outer diameter insulation	Attention: Observe the permissible bending radii when laying cables, as the IP protection class can be endangered by excessive bending forces.   DIN EN 61076-2-101 (M12)   brown, black, blue, white   014   1   yellow   cURus   1   4 wires twisted   brown, black, blue, white   40,7 g/m   PVC   85 ± 5 Shore A   lead-free, cadmium-free, CFC-free, silicone-free   5 mm   ± 5 %   PVC   4   1,25 mm   ± 5 %
Note on strain relief   Note on bending radius   Conformity   Product standard   Installation   Cable   wire arrangement   Cable identification   Cable identification   Cable Type   Jacket Color   Type of Certificate   Amount stranding   Stranding   wire arrangement   Cable weigth   Material jacket   Shore hardness jacket   Freedom from ingredients (jacket)   Outer-diameter (jacket)   Tolerance outer diameter (sheath)   Material wire insulation   Amount wires   Outer diameter insulation	Attention: Observe the permissible bending radii when laying cables, as the IP protection class can be endangered by excessive bending forces.   DIN EN 61076-2-101 (M12)   brown, black, blue, white   014   1   yellow   cURus   1   4 wires twisted   brown, black, blue, white   40,7 g/m   PVC   85 ± 5 Shore A   lead-free, cadmium-free, CFC-free, silicone-free   5 mm   ± 5 %   PVC   4   1,25 mm

The information in this Product-PDF has been compiled with the utmost care. Liability for the correctness completeness and topicality of the information is restricted to gross negligence. Version: 2024-05-14



Ingredient freeness wire insulation	lead-free, cadmium-free, CFC-free, silicone-free
Amount strands (wire)	19
Diameter of single wires	0,15 mm
Conductor crosssection (wire)	0,34 mm <sup>2</sup>
Material conductor wire	Stranded copper wire, bare
Conductor type (wire)	Strand class 5
Nominal voltage AC max.	300 V
Current load capacity (standard)	to DIN VDE 0298-4
Current load capacity min. wire	4,8 A
Electrical resistance line constant wire	57 Ω/km @ 20 °C
AC withstand voltage (wire - wire)	2 kV @ 60 s
Power frequency withstand voltage (wire - jacket)	2 kV @ 60 s
Min. operating temperature (static)	-30 °C
Max. operating temperature (fixed)	80 °C
Operating temperature min. (dynamic)	-5 °C
Operating temperature max. (dynamic)	80 °C
Flame resistance	UL 1581 § 1100 FT2   UL 1581 § 1090   IEC 60332-2-2
chemical resistance	Good, application-related testing
Gasoline resistance	Good, application-related testing
Oil resistance	Good, application-related testing   DIN EN 60811-404
Bending radius (fixed)	5 x Outer diameter
Bending radius (dynamic)	10 x Outer diameter

The information in this Product-PDF has been compiled with the utmost care. Liability for the correctness completeness and topicality of the information is restricted to gross negligence. Version: 2024-05-14