


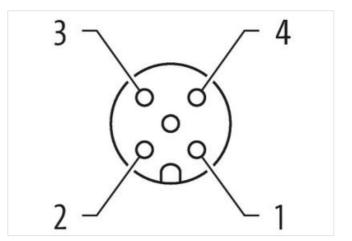
M12 male 0° / M12 female 0° A-cod.

PUR 4x0.34 gy UL/CSA+drag ch. 3.5m

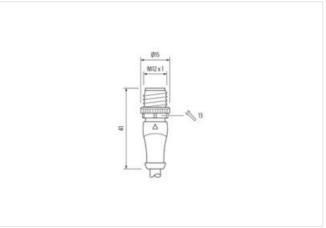
Male straight – female straight M12 – M12, 4-pole Art-No. 7005 - M12 Lite - (plastic hexagonal screw) on request Plastic housings with good resistance against chemicals and oils. The resistance to aggressive media should be individually tested for your application. Further details on request. Further cable lengths on request.

Link to Product



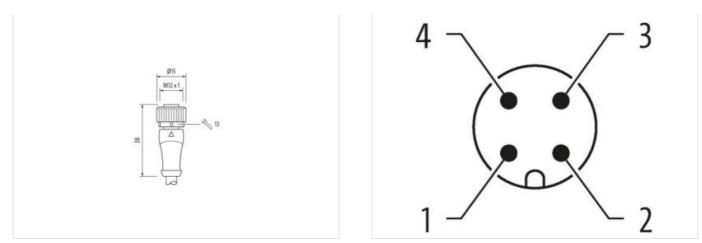






The information in this Product-PDF has been compiled with the utmost care. Liability for the correctness completeness and topicality of the information is restricted to gross negligence. Version: 2024-05-19





Product may differ from Image



Cable length	3,5 m
Side 1	
Tightening torque	0,6 Nm
Mounting method	inserted, screwed
Family construction form	M12
Thread	M12 x 1
suitable for corrugated tube (internal Ø)	10 mm
Coding	A
Material	PUR
Width across flats	SW13
Degree of protection (EN IEC 60529)	IP65, IP66K, IP67
Side 2	
Tightening torque	0,6 Nm
Mounting method	inserted, screwed
Family construction form	M12
Thread	M12 x 1
suitable for corrugated tube (internal Ø)	10 mm
Coding	A
Material	PUR
Width across flats	SW13
Commercial data	
ECLASS-6.0	27279218
ECLASS-7.0	27279218
ECLASS-8.0	27279218
ECLASS-9.0	27060311
ECLASS-10.1	27060311
ECLASS-11.1	27060311
ECLASS-12.0	27060311
ETIM-5.0	EC001855
customs tariff number	85444290
GTIN	4048879184120

The information in this Product-PDF has been compiled with the utmost care. Liability for the correctness completeness and topicality of the information is restricted to gross negligence. Version: 2024-05-19



Electrical data | Supply

Electrical data Supply	
Operating voltage AC max.	250 V
Operating voltage DC max.	250 V
Dperating voltage AC (UL-listed)	30 V
Operating voltage DC (UL-listed)	30 V
Current operating per contact max.	4 A
Installation Connection	
Mounting set	M12 x 1
Device protection Electrical	
Additional condition protection degree	inserted, screwed
Pollution Degree	3
Rated surge voltage	2,5 kV
Material group (IEC 60664-1)	
Mechanical data Material data	
Coating locking	Nickeled
Coating of fitting	nickel plated
Locking material	Zinc die-casting
Aaterial screw connection	Zinc die-casting
Mechanical data Mounting data	• •
·	incontrol exercuted Chalking protection
Nounting method	inserted, screwed, Shaking protection
Environmental characteristics Climatic	
Operating temperature min.	-25 °C
Operating temperature max.	85 °C
additional condition temperature range	depending on cable quality
Important installation notes	
lote on strain relief	Protect the connectors by suitable measures from mechanical loads, e.g. by the usage of cable ties.
Note on bending radius	Attention: Observe the permissible bending radii when laying cables, as the IP protection class can be endangered by excessive bending forces.
Conformity	
Product standard	DIN EN 61076-2-101 (M12)
Installation Cable	
•	
vire arrangement	brown black blue white
-	brown, black, blue, white 234
Cable identification	brown, black, blue, white 234 3
Cable identification Cable Type	234 3
Cable identification Cable Type lacket Color	234 3 gray
Cable identification Cable Type acket Color Type of Certificate	234 3
Cable identification Cable Type acket Color Type of Certificate Amount stranding	234 3 gray cURus
Cable identification Cable Type acket Color Type of Certificate Amount stranding Stranding	234 3 gray cURus 1
Cable identification Cable Type lacket Color Type of Certificate Amount stranding Stranding vire arrangement	234 3 gray cURus 1 4 wires twisted
Cable identification Cable Type lacket Color Type of Certificate Amount stranding Stranding vire arrangement Cable weigth	234 3 gray cURus 1 4 wires twisted brown, black, blue, white
Cable identification Cable Type lacket Color Type of Certificate Amount stranding Stranding vire arrangement Cable weigth Material jacket	234 3 gray cURus 1 4 wires twisted brown, black, blue, white 36,3 g/m
Cable identification Cable Type Cacket Color Type of Certificate Amount stranding Stranding vire arrangement Cable weigth Material jacket Shore hardness jacket	234 3 gray cURus 1 4 wires twisted brown, black, blue, white 36,3 g/m PUR
Cable identification Cable Type lacket Color Type of Certificate Amount stranding Stranding vire arrangement Cable weigth Material jacket Shore hardness jacket Freedom from ingredients (jacket)	234 3 gray cURus 1 4 wires twisted brown, black, blue, white 36,3 g/m PUR 90 ± 5 Shore A lead-free, cadmium-free, CFC-free, halogen-free, silicone-free
Cable identification Cable Type Cacket Color Type of Certificate Amount stranding Stranding vire arrangement Cable weigth Material jacket Shore hardness jacket Freedom from ingredients (jacket) Outer-diameter (jacket)	234 3 gray cURus 1 4 wires twisted brown, black, blue, white 36,3 g/m PUR 90 ± 5 Shore A lead-free, cadmium-free, CFC-free, halogen-free, silicone-free 4,5 mm
Cable identification Cable Type Cacket Color Type of Certificate Amount stranding Stranding vire arrangement Cable weigth Material jacket Shore hardness jacket Freedom from ingredients (jacket) Duter-diameter (jacket) Tolerance outer diameter (sheath)	234 3 gray cURus 1 4 wires twisted brown, black, blue, white 36,3 g/m PUR 90 ± 5 Shore A lead-free, cadmium-free, CFC-free, halogen-free, silicone-free 4,5 mm ± 5 %
Cable identification Cable Type Cable Type Cacket Color Type of Certificate Amount stranding Stranding vire arrangement Cable weigth Material jacket Shore hardness jacket Freedom from ingredients (jacket) Cuter-diameter (jacket) Cuter-diameter (jacket) Colerance outer diameter (sheath) Material wire insulation	234 3 gray cURus 1 4 wires twisted brown, black, blue, white 36,3 g/m PUR 90 ± 5 Shore A lead-free, cadmium-free, CFC-free, halogen-free, silicone-free 4,5 mm ± 5 % PP
wire arrangement Cable identification Cable Type Jacket Color Type of Certificate Amount stranding Stranding wire arrangement Cable weigth Material jacket Shore hardness jacket Freedom from ingredients (jacket) Duter-diameter (jacket) Tolerance outer diameter (sheath) Material wire insulation Amount wires Duter diameter insulation	234 3 gray cURus 1 4 wires twisted brown, black, blue, white 36,3 g/m PUR 90 ± 5 Shore A lead-free, cadmium-free, CFC-free, halogen-free, silicone-free 4,5 mm ± 5 % PP 4
Cable identification Cable Type Jacket Color Type of Certificate Amount stranding Stranding wire arrangement Cable weigth Material jacket Shore hardness jacket Freedom from ingredients (jacket) Duter-diameter (jacket) Folerance outer diameter (sheath) Material wire insulation	234 3 gray cURus 1 4 wires twisted brown, black, blue, white 36,3 g/m PUR 90 ± 5 Shore A lead-free, cadmium-free, CFC-free, halogen-free, silicone-free 4,5 mm ± 5 % PP
Cable identification Cable Type Cable Type Jacket Color Type of Certificate Amount stranding Stranding vire arrangement Cable weigth Material jacket Shore hardness jacket Freedom from ingredients (jacket) Duter-diameter (jacket) Couter-diameter (jacket) Folerance outer diameter (sheath) Material wire insulation Amount wires Duter diameter insulation	234 3 gray cURus 1 4 wires twisted brown, black, blue, white 36,3 g/m PUR 90 ± 5 Shore A lead-free, cadmium-free, CFC-free, halogen-free, silicone-free 4,5 mm ± 5 % PP 4 1,25 mm

The information in this Product-PDF has been compiled with the utmost care. Liability for the correctness completeness and topicality of the information is restricted to gross negligence. Version: 2024-05-19



Amount strands (wire)	42
Diameter of single wires	0,1 mm
Conductor crosssection (wire)	0,34 mm ²
Material conductor wire	Stranded copper wire, bare
Conductor type (wire)	strand class 6
Nominal voltage AC max.	300 V
Current load capacity (standard)	to DIN VDE 0298-4
Current load capacity min. wire	4,8 A
Electrical resistance line constant wire	57 Ω/km @ 20 °C
AC withstand voltage (wire - wire)	2,5 kV @ 60 s
Power frequency withstand voltage (wire - jacket)	2,5 kV @ 60 s
Min. operating temperature (static)	-40 °C
Max. operating temperature (fixed)	80 °C / 90 °C @ 10000 h Operation
Operating temperature min. (dynamic)	-25 °C
Operating temperature max. (dynamic)	80 °C / 90 °C @ 10000 h Operation
Flame resistance	IEC 60332-2-2 UL 1581 § 1090 UL 1581 § 1100 FT2
chemical resistance	Good, application-related testing
Gasoline resistance	Good, application-related testing
Oil resistance	Good, application-related testing DIN EN 60811-404
Bending radius (fixed)	5 x Outer diameter
Bending radius (dynamic)	10 x Outer diameter
No. of bending cycles (C-track)	10 Mio. @ 25 °C
Traversing distance (C-track)	10 m @ 25 °C horizontal
Travel speed (C-track)	3 m/s @ 25 °C
No. of torsion cycles	2 Mio.
Torsion stress	± 180 °/m
Torsion speed	35 cycles/min

The information in this Product-PDF has been compiled with the utmost care. Liability for the correctness completeness and topicality of the information is restricted to gross negligence. Version: 2024-05-19