

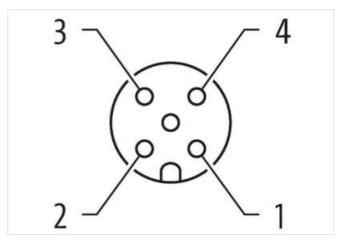
M12 male 0° / M12 female 0° A-cod.

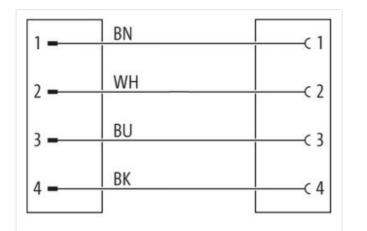
PVC 4x0.34 bk UL/CSA 3.5m

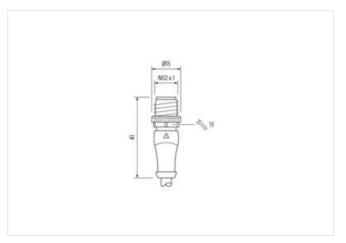
Male straight – female straight M12 – M12, 4-pole Art-No. 7005 - M12 Lite - (plastic hexagonal screw) on request Plastic housings with good resistance against chemicals and oils. The resistance to aggressive media should be individually tested for your application. Further details on request. Further cable lengths on request.

Link to Product



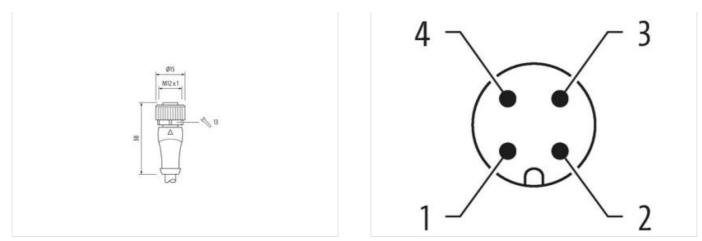






The information in this Product-PDF has been compiled with the utmost care. Liability for the correctness completeness and topicality of the information is restricted to gross negligence. Version: 2024-05-17





Product may differ from Image



Cable length	3,5 m
Side 1	
Tightening torque	0,6 Nm
Mounting method	inserted, screwed
Family construction form	M12
Thread	M12 x 1
suitable for corrugated tube (internal Ø)	10 mm
Coding	A
Material	PUR
Width across flats	SW13
Degree of protection (EN IEC 60529)	IP65, IP66K, IP67
Side 2	
Tightening torque	0,6 Nm
Mounting method	inserted, screwed
Family construction form	M12
Thread	M12 x 1
suitable for corrugated tube (internal Ø)	10 mm
Coding	A
Material	PUR
Width across flats	SW13
Commercial data	
ECLASS-6.0	27279218
ECLASS-7.0	27279218
ECLASS-8.0	27279218
ECLASS-9.0	27060311
ECLASS-10.1	27060311
ECLASS-11.1	27060311
ECLASS-12.0	27060311
ETIM-5.0	EC001855
customs tariff number	85444290
GTIN	4048879183833
Packaging unit	1

The information in this Product-PDF has been compiled with the utmost care. Liability for the correctness completeness and topicality of the information is restricted to gross negligence. Version: 2024-05-17



Electrical data | Supply

250 V
250 V
30 V
30 V
4 A
M12 x 1
inserted, screwed
3
2,5 kV
2,5 KV
1
Nickeled
nickel plated
Zinc die-casting
Zinc die-casting
inserted, screwed, Shaking protection
-25 °C
85 °C
depending on cable quality
Protect the connectors by suitable measures from mechanical loads, e.g. by the usage of cable ties.
Attention: Observe the permissible bending radii when laying cables, as the IP protection class can be endangered by excessive bending forces.
DIN EN 61076-2-101 (M12)
have black black black
brown, black, blue, white
614
614 1
614 1 black
614 1 black cURus
614 1 black cURus 1
614 1 black cURus 1 4 wires twisted
614 1 black cURus 1 4 wires twisted brown, black, blue, white
614 1 black cURus 1 4 wires twisted brown, black, blue, white 40,7 g/m
614 1 black cURus 1 4 wires twisted brown, black, blue, white 40,7 g/m PVC
614 1 black cURus 1 4 wires twisted brown, black, blue, white 40,7 g/m PVC 85 ± 5 Shore A
614 1 black cURus 1 4 wires twisted brown, black, blue, white 40,7 g/m PVC 85 ± 5 Shore A lead-free, cadmium-free, CFC-free, silicone-free
614 1 black cURus 1 4 wires twisted brown, black, blue, white 40,7 g/m PVC 85 ± 5 Shore A lead-free, cadmium-free, CFC-free, silicone-free 5 mm
614 1 black cURus 1 4 wires twisted brown, black, blue, white 40,7 g/m PVC 85 ± 5 Shore A lead-free, cadmium-free, CFC-free, silicone-free 5 mm ± 5 %
614 1 black cURus 1 4 wires twisted brown, black, blue, white 40,7 g/m PVC 85 ± 5 Shore A lead-free, cadmium-free, CFC-free, silicone-free 5 mm ± 5 % PVC
614 1 black cURus 1 4 wires twisted brown, black, blue, white 40,7 g/m PVC 85 ± 5 Shore A lead-free, cadmium-free, CFC-free, silicone-free 5 mm ± 5 % PVC 4
614 1 black cURus 1 4 wires twisted brown, black, blue, white 40,7 g/m PVC 85 ± 5 Shore A lead-free, cadmium-free, CFC-free, silicone-free 5 mm ± 5 % PVC 4 1,25 mm
614 1 black cURus 1 4 wires twisted brown, black, blue, white 40,7 g/m PVC 85 ± 5 Shore A lead-free, cadmium-free, CFC-free, silicone-free 5 mm ± 5 % PVC 4

The information in this Product-PDF has been compiled with the utmost care. Liability for the correctness completeness and topicality of the information is restricted to gross negligence. Version: 2024-05-17



Ingredient freeness wire insulation	lead-free, cadmium-free, CFC-free, silicone-free
Amount strands (wire)	19
Diameter of single wires	0,15 mm
Conductor crosssection (wire)	0,34 mm ²
Material conductor wire	Stranded copper wire, bare
Conductor type (wire)	Strand class 5
Nominal voltage AC max.	300 V
Current load capacity (standard)	to DIN VDE 0298-4
Current load capacity min. wire	4,8 A
Electrical resistance line constant wire	57 Ω/km @ 20 °C
AC withstand voltage (wire - wire)	2 kV @ 60 s
Power frequency withstand voltage (wire - jacket)	2 kV @ 60 s
Min. operating temperature (static)	-30 °C
Max. operating temperature (fixed)	0° C
Operating temperature min. (dynamic)	-5 °C
Operating temperature max. (dynamic)	80 °C
UV resistance	DIN EN ISO 4892-2 A
Flame resistance	IEC 60332-2-2 UL 1581 § 1090 UL 1581 § 1100 FT2
chemical resistance	Good, application-related testing
Gasoline resistance	Good, application-related testing
Oil resistance	DIN EN 60811-404 Good, application-related testing
Bending radius (fixed)	5 x Outer diameter
Bending radius (dynamic)	10 x Outer diameter

The information in this Product-PDF has been compiled with the utmost care. Liability for the correctness completeness and topicality of the information is restricted to gross negligence. Version: 2024-05-17