


M12 male 0° / M12 female 0° A-cod.

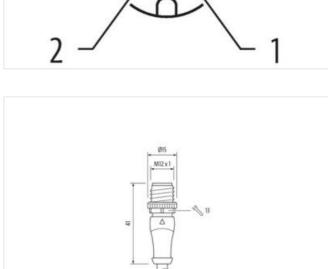
PVC 5x0.34 gy UL/CSA 4m

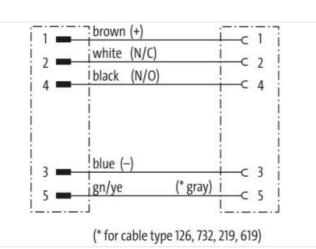
Male straight – female straight M12 – M12, 5-pole A-coded Art-No. 7005 - M12 Lite - (plastic hexagonal screw) on request Plastic housings with good resistance against chemicals and oils. The resistance to aggressive media should be individually tested for your application. Further details on request. Further cable lengths on request.

Link to Product

Illustration

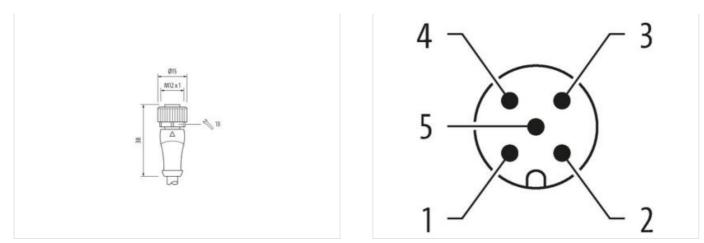






The information in this Product-PDF has been compiled with the utmost care. Liability for the correctness completeness and topicality of the information is restricted to gross negligence. Version: 2024-05-20





Product may differ from Image



Cable length	4 m
Side 1	
Tightening torque	0,6 Nm
Mounting method	inserted, screwed
Family construction form	M12
Thread	M12 x 1
suitable for corrugated tube (internal Ø)	10 mm
Cable outlet	straight
Coding	A
Material	PUR
No. of poles	5
Width across flats	SW13
Degree of protection (EN IEC 60529)	IP65, IP66K, IP67
Side 2	
Tightening torque	0,6 Nm
Mounting method	inserted, screwed
Family construction form	M12
Thread	M12 x 1
suitable for corrugated tube (internal Ø)	10 mm
Cable outlet	straight
Coding	A
Material	PUR
No. of poles	5
Width across flats	SW13
Degree of protection (EN IEC 60529)	IP65, IP66K, IP67
Commercial data	
ECLASS-6.0	27279218
ECLASS-7.0	27279218
ECLASS-8.0	27279218
ECLASS-9.0	27060311
EGLASS-9.0	
ECLASS-9.0 ECLASS-10.1	27060311

The information in this Product-PDF has been compiled with the utmost care. Liability for the correctness completeness and topicality of the information is restricted to gross negligence. Version: 2024-05-20



ECLASS-12.0	27060311
ETIM-5.0	EC001855
customs tariff number	85444290
GTIN	4048879182492
Packaging unit	1
Electrical data Supply	
Operating voltage AC max.	125 V
Operating voltage DC max.	125 V
Operating voltage AC (UL-listed)	30 V
Operating voltage DC (UL-listed)	30 V
Current operating per contact max.	4 A
Installation Connection	
Mounting set	M12 x 1
Device protection Electrical	
Degree of protection (EN IEC 60529)	IP65, IP67, IP66K
Additional condition protection degree	inserted, screwed
Pollution Degree	3
Rated surge voltage	1,5 kV
Material group (IEC 60664-1)	
Mechanical data Material data	Nicholard
Coating locking	Nickeled
Coating of fitting	nickel plated
Locking material	Zinc die-casting
Material screw connection	Zinc die-casting
Mechanical data Mounting data	
Mounting method	inserted, screwed, Shaking protection
Environmental characteristics Climatic	c
Operating temperature min.	-25 °C
Operating temperature max.	85 °C
Additional condition temperature range	depending on cable quality
Important installation notes	
Note on strain relief	Protect the connectors by suitable measures from mechanical loads, e.g. by the usage of cable ties.
Note on bending radius	Attention: Observe the permissible bending radii when laving caples, as the IP protection class can be
ő	Attention: Observe the permissible bending radii when laying cables, as the IP protection class can be endangered by excessive bending forces.
Conformity	
Conformity	endangered by excessive bending forces.
Conformity Product standard	endangered by excessive bending forces.
Conformity Product standard Installation Cable	endangered by excessive bending forces. DIN EN 61076-2-101 (M12)
Conformity Product standard Installation Cable Cable identification	endangered by excessive bending forces. DIN EN 61076-2-101 (M12) 215
Conformity Product standard Installation Cable Cable identification Cable Type	endangered by excessive bending forces. DIN EN 61076-2-101 (M12) 215 1
Conformity Product standard Installation Cable Cable identification Cable Type Jacket Color	endangered by excessive bending forces. DIN EN 61076-2-101 (M12) 215 1 gray
Conformity Product standard Installation Cable Cable identification Cable Type Jacket Color Type of Certificate	endangered by excessive bending forces. DIN EN 61076-2-101 (M12) 215 1 gray cURus
Conformity Product standard Installation Cable Cable identification Cable Type Jacket Color Type of Certificate Amount stranding	endangered by excessive bending forces. DIN EN 61076-2-101 (M12) 215 1 gray cURus 1
Conformity Product standard Installation Cable Cable identification Cable Type Jacket Color Type of Certificate Amount stranding Stranding	endangered by excessive bending forces. DIN EN 61076-2-101 (M12) 215 1 gray cURus 1 5 wires around Core filler twisted
Conformity Product standard Installation Cable Cable identification Cable Type Jacket Color Type of Certificate Amount stranding Stranding Filler	endangered by excessive bending forces. DIN EN 61076-2-101 (M12) 215 1 gray cURus 1 5 wires around Core filler twisted yes
Conformity Product standard Installation Cable Cable identification Cable Type Jacket Color Type of Certificate Amount stranding Stranding Filler wire arrangement	endangered by excessive bending forces. DIN EN 61076-2-101 (M12) 215 1 gray cURus 1 5 wires around Core filler twisted yes brown, black, blue, white, green-yellow
Conformity Product standard Installation Cable Cable identification Cable Type Jacket Color Type of Certificate Amount stranding Stranding Filler wire arrangement Cable weigth	endangered by excessive bending forces. DIN EN 61076-2-101 (M12) 215 1 gray cURus 1 5 wires around Core filler twisted yes brown, black, blue, white, green-yellow 48,4 g/m
Conformity Product standard Installation Cable Cable identification Cable Type Jacket Color Type of Certificate Amount stranding Stranding Filler wire arrangement Cable weigth Material jacket	endangered by excessive bending forces. DIN EN 61076-2-101 (M12) 215 1 gray cURus 1 5 wires around Core filler twisted yes brown, black, blue, white, green-yellow 48,4 g/m PVC
Conformity Product standard Installation Cable Cable identification Cable Type Jacket Color Type of Certificate Amount stranding Stranding Filler wire arrangement Cable weigth Material jacket Shore hardness jacket	endangered by excessive bending forces. DIN EN 61076-2-101 (M12) 215 1 gray cURus 1 5 wires around Core filler twisted yes brown, black, blue, white, green-yellow 48,4 g/m PVC 85 ± 5 Shore A

The information in this Product-PDF has been compiled with the utmost care. Liability for the correctness completeness and topicality of the information is restricted to gross negligence. Version: 2024-05-20



Material wire insulation	PVC
Amount wires	5
Outer diameter insulation	1,25 mm
Outer diameter tolerance core insulation	± 5 %
Shore hardness wire insulation	45 ± 5 Shore D
Material properties wire insulation	good machinability
Ingredient freeness wire insulation	lead-free, cadmium-free, CFC-free, silicone-free
Amount strands (wire)	19
Diameter of single wires	0,15 mm
Conductor crosssection (wire)	0,34 mm ²
Material conductor wire	Stranded copper wire, bare
Conductor type (wire)	Strand class 5
Nominal voltage AC max.	300 V
Current load capacity (standard)	to DIN VDE 0298-4
Current load capacity min. wire	4,5 A
Electrical resistance line constant wire	57 Ω/km @ 20 °C
AC withstand voltage (wire - wire)	2 kV @ 60 s
Power frequency withstand voltage (wire - jacket)	2 kV @ 60 s
Min. operating temperature (static)	-30 °C
Max. operating temperature (fixed)	0° ℃
Operating temperature min. (dynamic)	-5 °C
Operating temperature max. (dynamic)	0° 08
Flame resistance	IEC 60332-2-2 UL 1581 § 1100 FT2 UL 1581 § 1090
chemical resistance	Good, application-related testing
Gasoline resistance	Good, application-related testing
Oil resistance	Good, application-related testing DIN EN 60811-404
Bending radius (fixed)	5 x Outer diameter
Bending radius (dynamic)	10 x Outer diameter

The information in this Product-PDF has been compiled with the utmost care. Liability for the correctness completeness and topicality of the information is restricted to gross negligence. Version: 2024-05-20