

## M12 male 0° / M12 female 90° A-cod.

PUR 3x0.34 gy UL/CSA+robot+drag ch. 1m

Male straight – female 90° M12 – M12, 3-pole bridged

Art-No. 7005 - M12 Lite - (plastic hexagonal screw) on request

Plastic housings with good resistance against chemicals and oils.

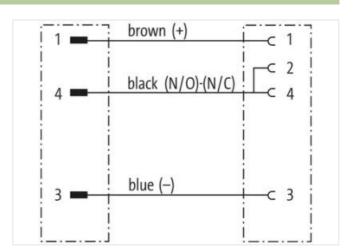
The resistance to aggressive media should be individually tested for your application. Further details on request.

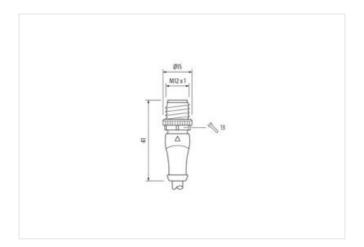
Further cable lengths on request.

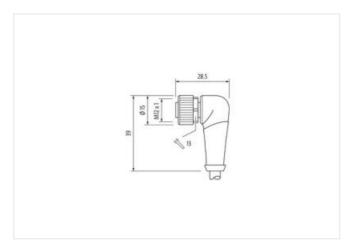
## **Link to Product**

## Illustration

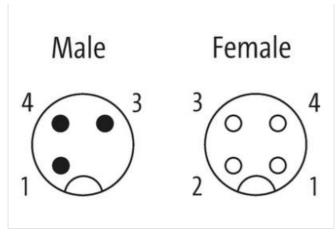












Product may differ from Image













Cable length	1 m
Side 1	
Tightening torque	0,6 Nm
Mounting method	inserted, screwed
Coating contact	gold plated
Family construction form	M12
Thread	M12 x 1
suitable for corrugated tube (internal Ø)	10 mm
Coding	A
Material contact	Copper alloy
Material	PUR
No. of poles	3
Width across flats	SW13
Degree of protection (EN IEC 60529)	IP65, IP66K, IP67
Side 2	
Tightening torque	0,6 Nm
Mounting method	inserted, screwed
Coating contact	gold plated
Family construction form	M12
Thread	M12 x 1
suitable for corrugated tube (internal Ø)	10 mm
Coding	A
Material contact	Copper alloy
Material	PUR
No. of poles	4
Width across flats	SW13
Commercial data	
ECLASS-6.0	27061801
customs tariff number	85444290
Packaging unit	1
Electrical data   Supply	
Operating voltage AC max.	250 V



stay connected

Operating voltage DC max.	250 V
Operating voltage AC (UL-listed)	30 V
Operating voltage DC (UL-listed)	30 V
Current operating per contact max.	4 A
Diagnostics	
Status indication LED	no
Installation   Connection	
Mounting set	M12 x 1
Device protection   Electrical	
Additional condition protection degree	inserted, screwed
Pollution Degree	3
Rated surge voltage	2,5 kV
Material group (IEC 60664-1)	I
Mechanical data   Material data	
Coating locking	safe-cover coated
Coating of fitting	nickel plated
Material gasket	FKM
Locking material	Zinc die-casting
Material screw connection	Zinc die-casting
Mechanical data   Mounting data	•
•	incented asympted Challing protection
Mounting method	inserted, screwed, Shaking protection
Environmental characteristics   Climatic	
Operating temperature min.	-25 °C
Operating temperature max.	85 °C
Additional condition temperature range	depending on cable quality
Important installation notes	
Note on strain relief	Protect the connectors by suitable measures from mechanical loads, e.g. by the usage of cable ties.
Note on bending radius	<b>Attention:</b> Observe the permissible bending radii when laying cables, as the IP protection class can be endangered by excessive bending forces.
Conformity	
Product standard	DIN EN 61076-2-101 (M12)
Product standard	DIN EN 61076-2-101 (M12)
Product standard  Installation   Cable	
Product standard  Installation   Cable  Cable identification	253
Product standard  Installation   Cable  Cable identification  Cable Type	253 5
Product standard  Installation   Cable  Cable identification  Cable Type  Jacket Color	253 5 gray
Product standard  Installation   Cable  Cable identification  Cable Type  Jacket Color  Type of Certificate	253 5 gray cURus
Product standard  Installation   Cable  Cable identification  Cable Type  Jacket Color  Type of Certificate  Amount stranding	253 5 gray cURus 1
Product standard  Installation   Cable  Cable identification  Cable Type  Jacket Color  Type of Certificate  Amount stranding  Stranding	253 5 gray cURus 1 3 wires twisted
Product standard  Installation   Cable  Cable identification  Cable Type  Jacket Color  Type of Certificate  Amount stranding  Stranding  wire arrangement	253 5 gray cURus 1 3 wires twisted brown, black, blue
Product standard  Installation   Cable  Cable identification  Cable Type  Jacket Color  Type of Certificate  Amount stranding  Stranding  wire arrangement  Traversing distance (C-track)	253 5 gray cURus 1 3 wires twisted brown, black, blue 5 m @ 25 °C   horizontal
Product standard  Installation   Cable  Cable identification  Cable Type  Jacket Color  Type of Certificate  Amount stranding  Stranding  wire arrangement  Traversing distance (C-track)  Cable weigth	253 5 gray cURus 1 3 wires twisted brown, black, blue 5 m @ 25 °C   horizontal 29,7 g/m
Product standard  Installation   Cable  Cable identification  Cable Type  Jacket Color  Type of Certificate  Amount stranding  Stranding wire arrangement  Traversing distance (C-track)  Cable weigth  Material jacket	253 5 gray cURus 1 3 wires twisted brown, black, blue 5 m @ 25 °C   horizontal 29,7 g/m PUR
Product standard  Installation   Cable  Cable identification  Cable Type  Jacket Color  Type of Certificate  Amount stranding  Stranding  wire arrangement  Traversing distance (C-track)  Cable weigth  Material jacket  Shore hardness jacket	253 5 gray cURus 1 3 wires twisted brown, black, blue 5 m @ 25 °C   horizontal 29,7 g/m PUR 58 ± 3 Shore D
Product standard  Installation   Cable  Cable identification  Cable Type  Jacket Color  Type of Certificate  Amount stranding  Stranding wire arrangement  Traversing distance (C-track)  Cable weigth  Material jacket  Shore hardness jacket  Freedom from ingredients (jacket)	253 5 gray cURus 1 3 wires twisted brown, black, blue 5 m @ 25 °C   horizontal 29,7 g/m PUR 58 ± 3 Shore D lead-free, cadmium-free, CFC-free, halogen-free, silicone-free
Installation   Cable Cable identification Cable Type Jacket Color Type of Certificate Amount stranding Stranding wire arrangement Traversing distance (C-track) Cable weigth Material jacket Shore hardness jacket Freedom from ingredients (jacket) Outer-diameter (jacket)	253 5 gray cURus 1 3 wires twisted brown, black, blue 5 m @ 25 °C   horizontal 29,7 g/m PUR 58 ± 3 Shore D lead-free, cadmium-free, CFC-free, halogen-free, silicone-free 4,3 mm
Product standard  Installation   Cable  Cable identification  Cable Type  Jacket Color  Type of Certificate  Amount stranding  Stranding wire arrangement  Traversing distance (C-track)  Cable weigth  Material jacket  Shore hardness jacket  Freedom from ingredients (jacket)  Outer-diameter (jacket)  Tolerance outer diameter (sheath)	253 5 gray cURus 1 3 wires twisted brown, black, blue 5 m @ 25 °C   horizontal 29,7 g/m PUR 58 ± 3 Shore D lead-free, cadmium-free, CFC-free, halogen-free 4,3 mm ± 5 %
Installation   Cable Cable identification Cable Type Jacket Color Type of Certificate Amount stranding Stranding wire arrangement Traversing distance (C-track) Cable weigth Material jacket Shore hardness jacket Freedom from ingredients (jacket) Outer-diameter (jacket) Tolerance outer diameter (sheath) Material wire insulation	253 5 gray cURus 1 3 wires twisted brown, black, blue 5 m @ 25 °C   horizontal 29,7 g/m PUR 58 ± 3 Shore D lead-free, cadmium-free, CFC-free, halogen-free, silicone-free 4,3 mm ± 5 % PP
Product standard  Installation   Cable  Cable identification  Cable Type  Jacket Color  Type of Certificate  Amount stranding  Stranding  wire arrangement  Traversing distance (C-track)  Cable weigth  Material jacket  Shore hardness jacket  Freedom from ingredients (jacket)  Outer-diameter (jacket)  Tolerance outer diameter (sheath)  Material wire insulation  Amount wires	253  5 gray cURus  1 3 wires twisted brown, black, blue 5 m @ 25 °C   horizontal 29,7 g/m PUR 58 ± 3 Shore D lead-free, cadmium-free, CFC-free, halogen-free, silicone-free 4,3 mm ± 5 % PP
Installation   Cable Cable identification Cable Type Jacket Color Type of Certificate Amount stranding Stranding wire arrangement Traversing distance (C-track) Cable weigth Material jacket Shore hardness jacket Freedom from ingredients (jacket) Outer-diameter (jacket) Tolerance outer diameter (sheath) Material wire insulation	253 5 gray cURus 1 3 wires twisted brown, black, blue 5 m @ 25 °C   horizontal 29,7 g/m PUR 58 ± 3 Shore D lead-free, cadmium-free, CFC-free, halogen-free, silicone-free 4,3 mm ± 5 % PP



stay connected

Ingredient freeness wire insulation	lead-free, cadmium-free, CFC-free, halogen-free, silicone-free
Amount strands (wire)	42
Diameter of single wires	0,1 mm
Conductor crosssection (wire)	0,34 mm²
Material conductor wire	Stranded copper wire, bare
Conductor type (wire)	strand class 6
Nominal voltage AC max.	300 V
Current load capacity (standard)	to DIN VDE 0298-4
Current load capacity min. wire	6 A
Electrical resistance line constant wire	60 Ω/km @ 20 °C
AC withstand voltage (wire - wire)	2,5 kV @ 60 s
Power frequency withstand voltage (wire - jacket)	2,5 kV @ 60 s
Min. operating temperature (static)	-40 °C
Max. operating temperature (fixed)	80 °C / 90 °C @ 10000 h Operation
Operating temperature min. (dynamic)	-25 °C
Operating temperature max. (dynamic)	80 °C / 90 °C @ 10000 h Operation
Flame resistance	UL 1581 § 1090   IEC 60332-2-2   UL 1581 § 1100 FT2
chemical resistance	Good, application-related testing
Gasoline resistance	Good, application-related testing
Oil resistance	DIN EN 60811-404   Good, application-related testing
Bending radius (fixed)	5 x Outer diameter
Bending radius (dynamic)	10 x Outer diameter
Travel speed (C-track)	10 Mio. @ 25 °C
No. of torsion cycles	1 Mio.
Torsion stress	± 360 °/m
Torsion speed	35 cycles/min