

Adaptor M12 male / M12 female A-cod. shielded

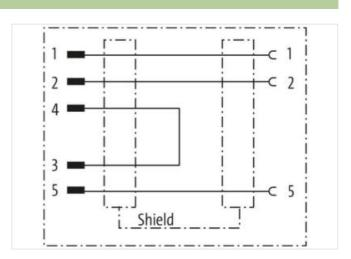
5-pol. / 3-pol., for analog sensors

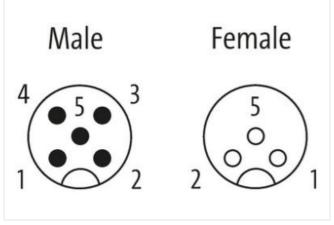
Adapter Male - female M12 - M12, 5-pole shielded

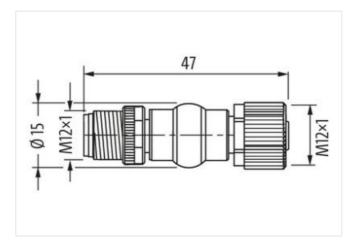
Link to Product

Illustration









Product may differ from Image



Commercial data		
ECLASS-6.0	27143423	
ECLASS-6.1	27260702	
ECLASS-7.0	27440102	
ECLASS-8.0	27440102	
ECLASS-9.0	27440106	
ECLASS-10.1	27440102	

Environmental characteristics | Climatic

Operating temperature min.

Operating temperature max.

Important installation notes

Note on strain relief

Note on bending radius



ECLASS-11.1	27440102	
ECLASS-12.0	27440106	
ETIM-5.0	EC001855	
customs tariff number	85366990	
GTIN	4048879332767	
Packaging unit	1	
Electrical data Supply		
Operating voltage AC max.	60 V	
Operating voltage DC max.	60 V	
Operating voltage AC max. (UL-listed)	30 V	
Operating voltage DC max. (UL-listed)	30 V	
Current operating per contact max.	4 A	
Installation Connection		
Tightening torque	0,6 Nm	
Mounting set	M12 x 1	
Device protection Electrical		
Degree of protection (EN IEC 60529)	IP67	
Additional condition protection degree	inserted, screwed	
Rated insulation voltage	800 V	
Mechanical data Material data		
Coating locking	Nickeled	
Material housing	PUR	
Locking material	Zinc die-casting	
Mechanical data Mounting data		
Mounting method	inserted, screwed, Shaking protection	

Protect the connectors by suitable measures from mechanical loads, e.g. by the usage of cable ties.

Attention: Observe the permissible bending radii when laying cables, as the IP protection class can be

-25 °C

85 °C

endangered by excessive bending forces.