

M12 male 0° / M12 female 0° A-cod. shielded

PUR 4x0.5+2x0.25 shielded gn UL/CSA+drag ch. 0.45m

Cube67
Male straight – female straight
M12 – M12, 6-pole
shielded
A-coded
Hybrid cable


Plastic housings with good resistance against chemicals and oils.

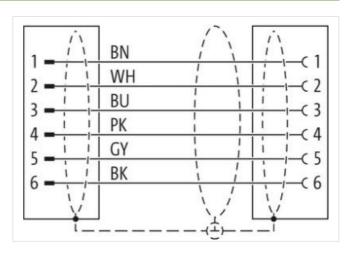
The resistance to aggressive media should be individually tested for your application. Further details on request.

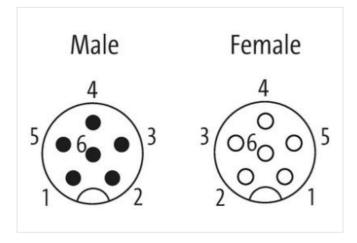
Further cable lengths on request.

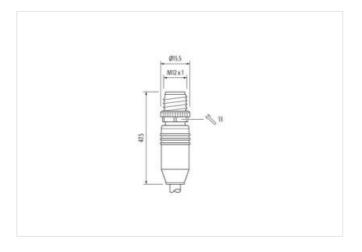
Link to Product

Illustration



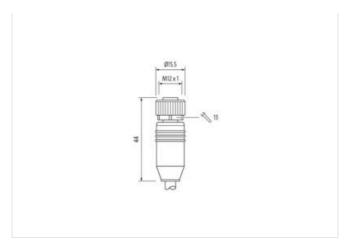








stay connected



Product may differ from Image





Coating contact gold plated Family construction form M12 Thread M12 x 1 Coding A Material contact Copper alloy Material PUR No. of poles 6 Width across flats SW13 Side 2 Tightening torque 0,6 Nm Mounting method inserted, screwed Coating contact gold plated Family construction form M12 Thread M12 x 1	Cable length	0,45 m
Mounting method inserted, screwed Coating contact gold paleed Family construction form M12 Thread M12 x 1 Coding A Material contact Copper alloy Material PUR No. of poles 6 Width across flats SW13 Side 2 Tightening torque 0,6 Nm Mounting method inserted, screwed Coating contact gold plated Family construction form M12 Thread M12 x 1 Coding A Material PUR No. of poles 6 Commercial data PUR No. of poles 6 ECLASS-6.0 27061801 ECLASS-6.1 27060307 ECLASS-7.0 27060307 ECLASS-9.0 27060307 ECLASS-10.1 27060307 ECLASS-11.1 27060307 ECLASS-12.0 27060307	Side 1	
Coating contact gold plated Family construction form M12 Thread M12 x 1 Coding A Material contact Copper alloy Material PUR No. of poles 6 Width across flats SW13 Side 2 Tightening torque Mounting method inserted, screwed Coating contact gold plated Family construction form M12 Thread M12 x 1 Coding A Material contact Copper alloy Material contact Copper alloy Material plus PUR No. of poles 6 Commercial data ECLASS-6.0 ECLASS-6.1 27060307 ECLASS-8.0 27060307 ECLASS-9.0 27060307 ECLASS-9.0.1 27060307 ECLASS-11.1 27060307 ECLASS-12.0 27060307	Tightening torque	0,6 Nm
Family construction form M12 Thread M12 x 1 Coding A Material contact Copper alloy Material PUR No. of poles 6 Width across flats SW13 Side 2 Tightening torque 0,6 Nm Mounting method inserted, screwed Coating contact gold plated Family construction form M12 Thread M12 x 1 Coding A Material contact Copper alloy Material contact Copper alloy Material PUR No. of poles 6 Commercial data ECLASS-6.0 ECLASS-6.0 27061801 ECLASS-7.0 27060307 ECLASS-9.0 27060307 ECLASS-9.0 27060307 ECLASS-10.1 27060307 ECLASS-11.1 27060307 ECLASS-12.0 27060307	Mounting method	inserted, screwed
Thread M12 x 1 Coding A Material contact Copper alloy Material PUR No. of poles 6 Width across flats SW13 Side 2 Tightening torque Mounting method inserted, screwed Coating contact gold plated Family construction form M12 Thread M12 x 1 Coding A Material contact Copper alloy Material PUR No. of poles 6 Commercial data ECLASS-6.0 ECLASS-6.0 27061801 ECLASS-7.0 27060307 ECLASS-9.0 27060307 ECLASS-9.0 27060307 ECLASS-10.1 27060307 ECLASS-11.1 27060307 ECLASS-12.0 27060307	Coating contact	gold plated
Coding A Material contact Copper alloy Material PUR No. of poles 6 Width across flats SW13 Side 2 Tightening torque 0.6 Nm Mounting method inserted, screwed Coating contact gold plated Family construction form M12 Thread M12 x 1 Coding A Material contact Copper alloy Material contact Copper alloy Material PUR No. of poles 6 Commercial data ECLASS-6.0 27061801 ECLASS-7.0 27060307 ECLASS-8.0 27060307 ECLASS-9.0 27060307 ECLASS-10.1 27060307 ECLASS-11.1 27060307 ECLASS-12.0 27060307 ECLASS-12.0 27060307	Family construction form	M12
Material contact Copper alloy No. of poles 6 Width across flats SW13 Side 2 Tightening torque 0,6 Nm Mounting method inserted, screwed Coating contact gold plated Family construction form M12 Thread M12 x 1 Coding A Material contact Copper alloy Material contact Copper alloy Material by PUR No. of poles Commercial data PUR ECLASS-6.0 27061801 ECLASS-7.0 27060307 ECLASS-8.0 27060307 ECLASS-9.0 27060307 ECLASS-9.0 27060307 ECLASS-10.1 27060307 ECLASS-11.1 27060307 ECLASS-11.1 27060307 ECLASS-12.0 27060307	Thread	M12 x 1
Material PUR No. of poles 6 Width across flats SW13 Side 2 Tightening torque 0,6 Nm Mounting method inserted, screwed Coating contact gold plated Family construction form M12 Thread M12 x 1 Coding A Material contact Copper alloy Material PUR No. of poles 6 Commercial data ECLASS-6.0 27061801 ECLASS-6.1 27060307 ECLASS-8.0 27060307 ECLASS-8.0 27060307 ECLASS-9.0 27060307 ECLASS-10.1 27060307 ECLASS-11.1 27060307 ECLASS-11.1 27060307	Coding	A
No. of poles 6 Width across flats SW13 Side 2 Tightening torque 0,6 Nm Mounting method inserted, screwed Coating contact gold plated Family construction form M12 Thread M12 x 1 Coding A Material contact Copper alloy Material PUR No. of poles 6 Commercial data ECLASS-6.0 27061801 ECLASS-6.1 27060307 ECLASS-7.0 27060307 ECLASS-8.0 27060307 ECLASS-9.0 27060307 ECLASS-10.1 27060307 ECLASS-11.1 27060307 ECLASS-11.1 27060307	Material contact	Copper alloy
Width across flats SW13 Side 2 Tightening torque 0,6 Nm Mounting method inserted, screwed Coating contact gold plated Family construction form M12 Thread M12 x 1 Coding A Material contact Copper alloy Material PUR No. of poles 6 Commercial data ECLASS-6.0 27061801 ECLASS-6.1 27060307 ECLASS-7.0 27060307 ECLASS-9.0 27060307 ECLASS-9.0 27060307 ECLASS-11.1 27060307 ECLASS-12.0 27060307	Material	PUR
Side 2 Tightening torque 0,6 Nm Mounting method inserted, screwed Coating contact gold plated Family construction form M12 Thread M12 x 1 Coding A Material contact Copper alloy Material PUR No. of poles 6 Commercial data ECLASS-6.0 27061801 ECLASS-6.1 27060307 ECLASS-7.0 27060307 ECLASS-8.0 27060307 ECLASS-9.0 27060307 ECLASS-10.1 27060307 ECLASS-11.1 27060307 ECLASS-11.2 27060307	No. of poles	6
Tightening torque 0,6 Nm Mounting method inserted, screwed Coating contact gold plated Family construction form M12 Thread M12 x 1 Coding A Material contact Copper alloy Material PUR No. of poles 6 Commercial data ECLASS-6.0 27061801 ECLASS-7.0 27060307 ECLASS-9.0 27060307 ECLASS-9.0 27060307 ECLASS-1.1 27060307	Width across flats	SW13
Mounting method inserted, screwed Coating contact gold plated Family construction form M12 Thread M12 x 1 Coding A Material contact Copper alloy Material PUR No. of poles 6 Commercial data ECLASS-6.0 27061801 ECLASS-6.1 27060307 ECLASS-7.0 27060307 ECLASS-8.0 27060307 ECLASS-9.0 27060307 ECLASS-10.1 27060307 ECLASS-11.1 27060307 ECLASS-11.1 27060307	Side 2	
Coating contact gold plated Family construction form M12 Thread M12 x 1 Coding A Material contact Copper alloy Material PUR No. of poles 6 Commercial data ECLASS-6.0 27061801 ECLASS-6.1 27060307 ECLASS-7.0 27060307 ECLASS-8.0 27060307 ECLASS-9.0 27060307 ECLASS-10.1 27060307 ECLASS-11.1 27060307 ECLASS-12.0 27060307	Tightening torque	0,6 Nm
Family construction form M12 Thread M12 x 1 Coding A Material contact Copper alloy Material PUR No. of poles 6 Commercial data ECLASS-6.0 27061801 ECLASS-6.1 27060307 ECLASS-7.0 27060307 ECLASS-8.0 27060307 ECLASS-9.0 27060307 ECLASS-10.1 27060307 ECLASS-11.1 27060307 ECLASS-12.0 27060307	Mounting method	inserted, screwed
Thread M12 x 1 Coding A Material contact Copper alloy Material PUR No. of poles 6 Commercial data ECLASS-6.0 27061801 ECLASS-6.1 27060307 ECLASS-7.0 27060307 ECLASS-8.0 27060307 ECLASS-9.0 27060307 ECLASS-10.1 27060307 ECLASS-11.1 27060307 ECLASS-11.1 27060307 ECLASS-12.0 27060307	Coating contact	gold plated
Coding A Material contact Copper alloy Material PUR No. of poles 6 Commercial data ECLASS-6.0 27061801 ECLASS-6.1 27060307 ECLASS-7.0 27060307 ECLASS-8.0 27060307 ECLASS-9.0 27060307 ECLASS-10.1 27060307 ECLASS-11.1 27060307 ECLASS-12.0 27060307	Family construction form	M12
Material contact Copper alloy Material PUR No. of poles 6 Commercial data ECLASS-6.0 27061801 ECLASS-6.1 27060307 ECLASS-7.0 27060307 ECLASS-8.0 27060307 ECLASS-9.0 27060307 ECLASS-10.1 27060307 ECLASS-11.1 27060307 ECLASS-12.0 27060307	Thread	M12 x 1
Material PUR No. of poles 6 Commercial data ECLASS-6.0 27061801 ECLASS-6.1 27060307 ECLASS-7.0 27060307 ECLASS-8.0 27060307 ECLASS-9.0 27060307 ECLASS-10.1 27060307 ECLASS-11.1 27060307 ECLASS-12.0 27060307	Coding	A
No. of poles 6 Commercial data ECLASS-6.0 27061801 ECLASS-6.1 27060307 ECLASS-7.0 27060307 ECLASS-8.0 27060307 ECLASS-9.0 27060307 ECLASS-10.1 27060307 ECLASS-11.1 27060307 ECLASS-12.0 27060307	Material contact	Copper alloy
Commercial data ECLASS-6.0 27061801 ECLASS-6.1 27060307 ECLASS-7.0 27060307 ECLASS-8.0 27060307 ECLASS-9.0 27060307 ECLASS-10.1 27060307 ECLASS-11.1 27060307 ECLASS-12.0 27060307	Material	PUR
ECLASS-6.0 27061801 ECLASS-6.1 27060307 ECLASS-7.0 27060307 ECLASS-8.0 27060307 ECLASS-9.0 27060307 ECLASS-10.1 27060307 ECLASS-11.1 27060307 ECLASS-12.0 27060307	No. of poles	6
ECLASS-6.1 27060307 ECLASS-7.0 27060307 ECLASS-8.0 27060307 ECLASS-9.0 27060307 ECLASS-10.1 27060307 ECLASS-11.1 27060307 ECLASS-12.0 27060307	Commercial data	
ECLASS-7.0 27060307 ECLASS-8.0 27060307 ECLASS-9.0 27060307 ECLASS-10.1 27060307 ECLASS-11.1 27060307 ECLASS-12.0 27060307	ECLASS-6.0	27061801
ECLASS-8.0 27060307 ECLASS-9.0 27060307 ECLASS-10.1 27060307 ECLASS-11.1 27060307 ECLASS-12.0 27060307	ECLASS-6.1	27060307
ECLASS-9.0 27060307 ECLASS-10.1 27060307 ECLASS-11.1 27060307 ECLASS-12.0 27060307	ECLASS-7.0	27060307
ECLASS-10.1 27060307 ECLASS-11.1 27060307 ECLASS-12.0 27060307	ECLASS-8.0	27060307
ECLASS-11.1 27060307 ECLASS-12.0 27060307	ECLASS-9.0	27060307
ECLASS-12.0 27060307	ECLASS-10.1	27060307
	ECLASS-11.1	27060307
ETIM-5.0 EC001855	ECLASS-12.0	27060307
	ETIM-5.0	EC001855



stay connected

customs tariff number	85444290
GTIN	4048879140522
Packaging unit	1
Electrical data Supply	
Operating voltage AC max.	30 V
Operating voltage DC max.	30 V
Operating voltage AC (UL-listed)	30 V
Operating voltage DC (UL-listed)	30 V
Current operating per contact max.	4 A
Diagnostics	
Status indication LED	no
Device protection Electrical	
Degree of protection (EN IEC 60529)	IP65, IP67
Additional condition protection degree	inserted, screwed
Pollution Degree	3
Rated surge voltage	0.8 kV
Material group (IEC 60664-1)	U,O KV
Mechanical data Material data	
Coating locking	Nickeled
	FKM
Material gasket	
Locking material	Zinc die-casting
Mechanical data Mounting data	
Mounting method	inserted, screwed, Shaking protection
Environmental characteristics Climatic	
Operating temperature min.	-25 °C
Operating temperature max.	85 °C
Additional condition temperature range	depending on cable quality
Important installation notes	
Note on strain relief	Protect the connectors by suitable measures from mechanical loads, e.g. by the usage of cable ties.
Note on bending radius	Attention: Observe the permissible bending radii when laying cables, as the IP protection class can be endangered by excessive bending forces.
Installation Cable	
STOOW style jacket	Hybrid, Signal, Data
Cable identification	802
Jacket Color	green
Type of Certificate	cURus
Amount stranding	1
Stranding	2 wires twisted
Amount stranding (type 2)	1
Stranding (type 2)	4 wires with Stranding combination with 3 Filler twisted
Cable shielding (type)	copper braid, tinned
Cable shielding (coverage)	80 %
Banding	Fleece
Filler	yes
wire arrangement	(gray, pink), blue, white, brown, black
Traversing distance (C-track)	10 m @ 25 °C
Cable weigth	77 g/m
Material jacket	PUR
Freedom from ingredients (jacket)	lead-free, CFC-free, halogen-free
Outer-diameter (jacket)	6,6 mm
Tolerance outer diameter (sheath)	±5%



stay connected

Material wire insulation	PP
Amount wires	4
Outer diameter insulation	1,4 mm
Outer diameter tolerance core insulation	±5%
Ingredient freeness wire insulation	lead-free, cadmium-free, CFC-free, halogen-free, silicone-free
Amount strands (wire)	64
Diameter of single wires	0,1 mm
Conductor crosssection (wire)	0,5 mm ²
Material conductor wire	Stranded copper wire, bare
Conductor type (wire)	strand class 6
Material wire insulation (Data)	PP
Outer diameter wire insulation (Data)	1,1 mm
Tolerance outer diameter wire insulation (data)	±5%
Ingredient freeness wire insulation (Data)	lead-free, cadmium-free, CFC-free, halogen-free, silicone-free
Amount wires (Data)	2
Amount strands wire (Data)	32
Diameter of single wires (Data)	0,1 mm
Conductor crosssection wire (Data)	0,25 mm²
Material conductor wire (Data)	Stranded copper wire, bare
Wire conductor type (Data)	strand class 6
Loop resistance	2000 MΩ × km
Nominal voltage AC max.	300 V
Current load capacity (standard)	to DIN VDE 0298-4
Current load capacity min. wire	6,3 A
Current load capacity min. Wire (Data)	3,2 A
Electrical resistance line constant wire	39 Ω/km @ 20 °C
Electrical resistance coating wire (Data)	79 Ω/km @ 20 °C
AC withstand voltage (wire - wire)	1,5 kV @ 60 s
Electric inductivity line constant	0,65 mH/km
Electrical capacity line constant (wire - wire)	63000 pF/km
Power frequency withstand voltage (wire - jacket)	1,5 kV @ 60 s
AC withstand voltage (wire - shield)	1,2 kV @ 60 s
Min. operating temperature (static)	-50 °C
Max. operating temperature (fixed)	90 °C
Operating temperature min. (dynamic)	-30 °C
Operating temperature max. (dynamic)	70 °C
Flame resistance	IEC 60332-2-2 UL 1581 § 1100 FT2 UL 1581 § 1090
chemical resistance	Good, application-related testing
Gasoline resistance	Good, application-related testing
Oil resistance	DIN EN 60811-404 Good, application-related testing
Bending radius (fixed)	5 x Outer diameter
Bending radius (dynamic)	10 x Outer diameter
Travel speed (C-track)	5 Mio. @ 25 °C
Torsion stress	± 180 °/m