

M12 male 0° / M12 female 0° A-cod. shielded

PUR 4x0.5+2x0.25 shielded gn UL/CSA+drag ch. 28m

Cube67
Male straight – female straight
M12 – M12, 6-pole
shielded
A-coded
Hybrid cable


Plastic housings with good resistance against chemicals and oils.

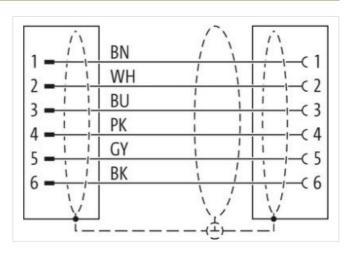
The resistance to aggressive media should be individually tested for your application. Further details on request.

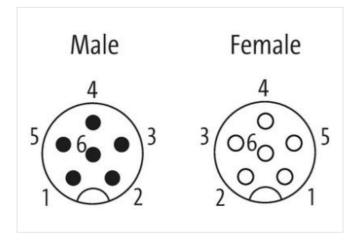
Further cable lengths on request.

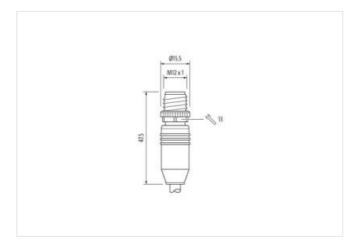
Link to Product

Illustration

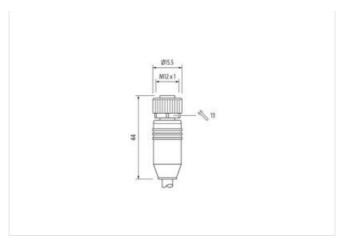












Product may differ from Image





Side 1 Tightening torque 0.6 Nm Mounting method inserted, screwed Coating construction form M12 Timead M12 x 1 Codding A Material contact Copper alloy Material on PUR PUR No. of poles 6 Width across flats SW13 Side 2 Tightening torque 0,6 Nm Mounting method inserted, screwed Coating contact gold plated Family construction form M12 Thread M12 x 1 Coding A Material contact Copper alloy Material contact Copper alloy Material on plate PUR No. of poles 6 Commercial date ECLASS-6.0 27061801 ECLASS-7.0 27060307 ECLASS-8.0 27060307 ECLASS-1.1 27060307 ECLASS-1.1 27060307 ECLASS-1.2.0 27060307 <tr< th=""><th>Cable length</th><th>28 m</th></tr<>	Cable length	28 m
Mounting method inserted, screwed Coating contact gold plated Family construction form M12 Thread M12 x 1 Coding A Material contact Copper alloy Material PUR No. of poles 6 Width across flats SW13 Side 2 Tightening torque 0.8 Nm Mounting method inserted, screwed Coating contact gold plated Family construction form M12 Thread M12 x 1 Coding A Material contact Copper alloy Material contact Copper alloy Material PUR No. of poles 6 Commercial date ECLASS-6.0 27061801 ECLASS-6.1 27060307 ECLASS-7.0 27060307 ECLASS-9.0 27060307 ECLASS-9.0 27060307 ECLASS-11.1 27060307 ECLASS-12.0 2706	Side 1	
Coating contact gold plated Family construction form M12 Thread M12 x 1 Coding A Material contact Copper alloy Material PUR No. of poles 6 Width across fits SW13 Side 2 Stide 2 Tightening torque 0,6 Nm Mounting method inserted, screwed Coating contact gold plated Family construction form M12 Thread M12 x 1 Coding A Material contact Copper alloy Material PUR No. of poles 6 Commercial data ECLASS-6.0 ECLASS-6.1 27060307 ECLASS-7.0 27060307 ECLASS-9.0 27060307 ECLASS-9.0 27060307 ECLASS-10.1 27060307 ECLASS-11.1 27060307 ECLASS-12.0 27060307	Tightening torque	0,6 Nm
Family construction form M12 Thread M12 x 1 Coding A Material contact Copper alloy Material PUR No. of poles 6 Width across flats SW13 Side 2 Tightening torque Mounting method inserted, screwed Coating contact gold plated Family construction form M12 Thread M12 x 1 Coding A Material contact Copper alloy Material contact Copper alloy Material PUR No. of poles 6 Commercial data ECLASS-6.0 ECLASS-6.0 27061801 ECLASS-7.0 27060307 ECLASS-9.0 27060307 ECLASS-9.0 27060307 ECLASS-10.1 27060307 ECLASS-11.1 27060307 ECLASS-12.0 27060307	Mounting method	inserted, screwed
Thread M12 x 1 Coding A Material contact Copper alloy Material PUR No. of poles 6 Width across flats SW13 Side 2 Tightening torque 0,6 Nm Mounting method inserted, screwed Coating contact gold plated Family construction form M12 Thread M12 x 1 Coding A Material contact Copper alloy Material and PUR PUR No. of poles 6 Commercial data ECLASS-6.0 ECLASS-6.0 27061801 ECLASS-7.0 27060307 ECLASS-8.0 27060307 ECLASS-10.1 27060307 ECLASS-11.1 27060307 ECLASS-12.0 27060307 ECLASS-11.1 27060307 ECLASS-12.0 27060307	Coating contact	gold plated
Coding A Material contact Copper alloy Material PUR No. of poles 6 Width across flats SW13 Side 2 Tightening torque 0,6 Nm Mounting method inserted, screwed Coating contact gold plated Family construction form M12 Thread M12 x 1 Coding A Material contact Copper alloy Material PUR No. of poles 6 Commercial data ECLASS-6.0 ECLASS-6.1 27060307 ECLASS-7.0 27060307 ECLASS-9.0 27060307 ECLASS-9.0 27060307 ECLASS-10.1 27060307 ECLASS-11.1 27060307 ECLASS-11.1 27060307 ECLASS-12.0 27060307	Family construction form	M12
Material contact Copper alloy No. of poles 6 Width across flats SW13 Side 2 Tightening torque 0,6 Nm Mounting method inserted, screwed Coating contact gold plated Family construction form M12 Thread M12 x 1 Coding A Material contact Copper alloy Material contact Copper alloy No. of poles 6 Commercial data ECLASS-6.0 27061801 ECLASS-7.0 27060307 ECLASS-8.0 27060307 ECLASS-9.0 27060307 ECLASS-10.1 27060307 ECLASS-11.1 27060307 ECLASS-11.1 27060307 ECLASS-11.1 27060307 ECLASS-12.0 27060307	Thread	M12 x 1
Material PUR No. of poles 6 Width across flats SW13 Side 2 Tightening torque 0,6 Nm Mounting method inserted, screwed Coating contact gold plated Family construction form M12 Thread M12 x 1 Coding A Material contact Copper alloy Material PUR No. of poles 6 Commercial data ECLASS-6.0 27061801 ECLASS-6.1 27060307 ECLASS-8.0 27060307 ECLASS-9.0 27060307 ECLASS-10.1 27060307 ECLASS-10.1 27060307 ECLASS-11.1 27060307 ECLASS-11.1 27060307	Coding	A
No. of poles 6 Width across flats SW13 Side 2 Tightening torque 0,6 Nm Mounting method inserted, screwed Coating contact gold plated Family construction form M12 Thread M12 x 1 Coding A Material contact Copper alloy Material PUR No. of poles 6 Commercial data ECLASS-6.0 27061801 ECLASS-7.0 27060307 ECLASS-8.0 27060307 ECLASS-9.0 27060307 ECLASS-9.0 27060307 ECLASS-10.1 27060307 ECLASS-11.1 27060307 ECLASS-11.1 27060307	Material contact	Copper alloy
Width across flats SW13 Side 2 Tightening torque 0,6 Nm Mounting method inserted, screwed Coating contact gold plated Family construction form M12 Thread M12 x 1 Coding A Material contact Copper alloy Material PUR No. of poles 6 Commercial data ECLASS-6.0 27061801 ECLASS-6.1 27060307 ECLASS-7.0 27060307 ECLASS-8.0 27060307 ECLASS-9.0 27060307 ECLASS-10.1 27060307 ECLASS-11.1 27060307 ECLASS-11.1 27060307	Material	PUR
Side 2 Tightening torque 0,6 Nm Mounting method inserted, screwed Coating contact gold plated Family construction form M12 Thread M12 x 1 Coding A Material contact Copper alloy Material PUR No. of poles 6 Commercial data ECLASS-6.0 27061801 ECLASS-6.1 27060307 ECLASS-7.0 27060307 ECLASS-8.0 27060307 ECLASS-9.0 27060307 ECLASS-10.1 27060307 ECLASS-11.1 27060307 ECLASS-11.1 27060307	No. of poles	6
Tightening torque 0,6 Nm Mounting method inserted, screwed Coating contact gold plated Family construction form M12 Thread M12 x 1 Coding A Material contact Copper alloy Material PUR No. of poles 6 Commercial data ECLASS-6.0 27061801 ECLASS-6.1 27060307 ECLASS-7.0 27060307 ECLASS-8.0 27060307 ECLASS-9.0 27060307 ECLASS-10.1 27060307 ECLASS-11.1 27060307 ECLASS-11.1 27060307	Width across flats	SW13
Mounting method inserted, screwed Coating contact gold plated Family construction form M12 Thread M12 x 1 Coding A Material contact Copper alloy Material PUR No. of poles 6 Commercial data ECLASS-6.0 27061801 ECLASS-6.1 27060307 ECLASS-7.0 27060307 ECLASS-8.0 27060307 ECLASS-9.0 27060307 ECLASS-10.1 27060307 ECLASS-11.1 27060307 ECLASS-11.1 27060307	Side 2	
Coating contact gold plated Family construction form M12 Thread M12 x 1 Coding A Material contact Copper alloy Material PUR No. of poles 6 Commercial data ECLASS-6.0 27061801 ECLASS-6.1 27060307 ECLASS-7.0 27060307 ECLASS-8.0 27060307 ECLASS-9.0 27060307 ECLASS-10.1 27060307 ECLASS-11.1 27060307 ECLASS-12.0 27060307	Tightening torque	0,6 Nm
Family construction form M12 Thread M12 x 1 Coding A Material contact Copper alloy Material PUR No. of poles 6 Commercial data ECLASS-6.0 27061801 ECLASS-6.1 27060307 ECLASS-7.0 27060307 ECLASS-8.0 27060307 ECLASS-9.0 27060307 ECLASS-10.1 27060307 ECLASS-11.1 27060307 ECLASS-12.0 27060307	Mounting method	inserted, screwed
Thread M12 x 1 Coding A Material contact Copper alloy Material PUR No. of poles 6 Commercial data ECLASS-6.0 27061801 ECLASS-7.0 27060307 ECLASS-8.0 27060307 ECLASS-9.0 27060307 ECLASS-9.0 27060307 ECLASS-9.0 27060307 ECLASS-10.1 27060307 ECLASS-11.1 27060307 ECLASS-11.1 27060307	Coating contact	gold plated
Coding A Material contact Copper alloy Material PUR No. of poles 6 Commercial data ECLASS-6.0 27061801 ECLASS-6.1 27060307 ECLASS-7.0 27060307 ECLASS-8.0 27060307 ECLASS-9.0 27060307 ECLASS-10.1 27060307 ECLASS-11.1 27060307 ECLASS-12.0 27060307	Family construction form	M12
Material contact Copper alloy Material PUR No. of poles 6 Commercial data ECLASS-6.0 27061801 ECLASS-6.1 27060307 ECLASS-7.0 27060307 ECLASS-8.0 27060307 ECLASS-9.0 27060307 ECLASS-10.1 27060307 ECLASS-11.1 27060307 ECLASS-12.0 27060307	Thread	M12 x 1
Material PUR No. of poles 6 Commercial data ECLASS-6.0 27061801 ECLASS-6.1 27060307 ECLASS-7.0 27060307 ECLASS-8.0 27060307 ECLASS-9.0 27060307 ECLASS-10.1 27060307 ECLASS-11.1 27060307 ECLASS-12.0 27060307	Coding	A
No. of poles 6 Commercial data ECLASS-6.0 27061801 ECLASS-6.1 27060307 ECLASS-7.0 27060307 ECLASS-8.0 27060307 ECLASS-9.0 27060307 ECLASS-10.1 27060307 ECLASS-11.1 27060307 ECLASS-12.0 27060307	Material contact	Copper alloy
Commercial data ECLASS-6.0 27061801 ECLASS-6.1 27060307 ECLASS-7.0 27060307 ECLASS-8.0 27060307 ECLASS-9.0 27060307 ECLASS-10.1 27060307 ECLASS-11.1 27060307 ECLASS-12.0 27060307	Material	PUR
ECLASS-6.0 27061801 ECLASS-6.1 27060307 ECLASS-7.0 27060307 ECLASS-8.0 27060307 ECLASS-9.0 27060307 ECLASS-10.1 27060307 ECLASS-11.1 27060307 ECLASS-12.0 27060307	No. of poles	6
ECLASS-6.1 27060307 ECLASS-7.0 27060307 ECLASS-8.0 27060307 ECLASS-9.0 27060307 ECLASS-10.1 27060307 ECLASS-11.1 27060307 ECLASS-12.0 27060307	Commercial data	
ECLASS-7.0 27060307 ECLASS-8.0 27060307 ECLASS-9.0 27060307 ECLASS-10.1 27060307 ECLASS-11.1 27060307 ECLASS-12.0 27060307	ECLASS-6.0	27061801
ECLASS-8.0 27060307 ECLASS-9.0 27060307 ECLASS-10.1 27060307 ECLASS-11.1 27060307 ECLASS-12.0 27060307	ECLASS-6.1	27060307
ECLASS-9.0 27060307 ECLASS-10.1 27060307 ECLASS-11.1 27060307 ECLASS-12.0 27060307	ECLASS-7.0	27060307
ECLASS-10.1 27060307 ECLASS-11.1 27060307 ECLASS-12.0 27060307	ECLASS-8.0	27060307
ECLASS-11.1 27060307 ECLASS-12.0 27060307	ECLASS-9.0	27060307
ECLASS-12.0 27060307	ECLASS-10.1	27060307
	ECLASS-11.1	27060307
ETIM-5.0 EC001855	ECLASS-12.0	27060307
	ETIM-5.0	EC001855



customs tariff number	85444290
GTIN	4048879337038
Packaging unit	1
Electrical data Supply	
Operating voltage AC max.	30 V
Operating voltage DC max.	30 V
Operating voltage AC (UL-listed)	30 V
Operating voltage DC (UL-listed)	30 V
Current operating per contact max.	4 A
Diagnostics	
Status indication LED	no
Device protection Electrical	
Degree of protection (EN IEC 60529)	IP65, IP67
Additional condition protection degree	inserted, screwed
Pollution Degree	3
Rated surge voltage	0,8 kV
Material group (IEC 60664-1)	T
Mechanical data Material data	
Coating locking	Nickeled
Material gasket	FKM
Locking material	Zinc die-casting
Mechanical data Mounting data	Zino dio casting
Mounting method	inserted, screwed, Shaking protection
-	inserted, screwed, Snaking protection
Environmental characteristics Climatic	
Operating temperature min.	-25 °C
Operating temperature max.	85 °C
Additional condition temperature range	depending on cable quality
Important installation notes	
Note on strain relief	Protect the connectors by suitable measures from mechanical loads, e.g. by the usage of cable ties.
Note on bending radius	Attention: Observe the permissible bending radii when laying cables, as the IP protection class can be endangered by excessive bending forces.
Installation Cable	
wire arrangement	(gray, pink), blue, white, brown, black
Cable identification	802
Function cable	Hybrid, Signal, Data
Jacket Color	green
Type of Certificate	cURus
Amount stranding	1
Stranding	2 wires twisted
Amount stranding (type 2)	1
Stranding (type 2)	4 wires with Stranding combination with 3 Filler twisted
Cable shielding (type)	copper braid, tinned
Cable shielding (coverage)	80 %
Banding	Fleece
Filler	yes
wire arrangement	(gray, pink), blue, white, brown, black
Cable weigth	77 g/m
Material jacket	PUR
Freedom from ingredients (jacket)	lead-free, CFC-free, halogen-free
Outer-diameter (jacket)	6,6 mm
Tolerance outer diameter (sheath)	±5%

The information in this Product-PDF has been compiled with the utmost care. Liability for the correctness completeness and topicality of the information is restricted to gross negligence. Version: 2024-05-19



Outer disameter insulation Outer disameter foliarance core insulation I	Material wire insulation	PP
Outer dismeter tolerance core insulation ± 5 % Ingredient Treeness were insulation laad-free, cadmium-free, CFC-free, halogen-free, allicone-free Amounts strands (virie) 0.4 Diameter of single wikes 0.1 mm Conductor crosssection (vivie) 0.5 mm² Material conductor wire Stranded copper wire, bare Conductor type (wire) strand class 6 Material wire insulation (Data) PP Outer diameter wire insulation (Data) 1.1 mm Tolerance outer clameter wire insulation (Data) 1.5 mm Impedient freeness wire insulation (Data) 2.8 Amount strands wire (Data) 3.2 Diameter of single wires (Data) 3.2 Amount strands wire (Data) 0.5 mm² Material conductor were (Data) 0.25 mm² Wire conductor type (Data) strand class 6 Wire conductor type (Data) strand class 6 Worrent load capacity (walneam) to DIN VEC 6298-4 Current load capacity (walneam) to DIN VEC 6298-4 Current load capacity (walneam) to DIN VEC 6298-4 Current load capacity (walneam) 50 Pc Mm @ 20 °C	Amount wires	4
Ingredient freeness wire insulation Amount strands (wire) 64 Diameter of single wies 0, 1 mm Conductor or crosssection (wire) 0,5 mm² Material conductor wire Conductor by (wire) Stranded copper wire, barre Conductor by (wire) Strand class 6 Material wire insulation (Data) PP Outer diameter wire insulation (Data) 1,1 mm Tolerance outer diameter wire insulation (Data) 1,1 mm Tolerance outer diameter wire insulation (Data) 2,2 mnount wires (Data) 2,2 mnount strands wire (Data) 3,2 mnount strands wire (Data) 3,3 mnount strands wire (Data) 3,4 mnount strands wire (Data) 3,5 mnount strands wire (Data) 3,5 mnount strands wire (Data) 4,5 mnount strands wire (Data) 5,7 mnount strands wire (Data) 5,8 mnount strands wire (Data) 5,9 mnount strands wire (Data) 5,0 mnount strand	Outer diameter insulation	1,4 mm
Annount strands (wire) 64 Diameter of single wires On thurch of single wires Conductor or sessection (wire) 0,5 mm² Material conductor wire Stranded copper wire, bare Conductor type (wire) strand class 6 Material wire insulation (Data) PP Outer diameter wire insulation (Data) 1,1 mm Tolerance outer clameter wire insulation (Data) 55 % Impredient freeness wire insulation (Data) 22 Amount strands wire (Data) 32 Amount strands wire (Data) 32 Amount strands wire (Data) 42 Amount strands wire (Data) 52 Amount strands wire (Data) 9,25 mm² Material conductor wire (Data) 9,25 mm² Material conduc	Outer diameter tolerance core insulation	±5%
Diameter of single wires 0,1 mm Conductor crossection (wire) 0,5 mm² Material conductor wire Stranded copper wire, bare Conductor type (wire) strand class 6 Material wire insulation (Data) PP Corduct diameter wire insulation (Data) 1,1 mm Tolerance outer diameter wire insulation (Data) 1,5 % Impredient freeness wire insulation (Data) 2 Amount wires (Cata) 2 Amount strands wire (Data) 32 Diameter of single wire south (Sata) 2 Amount strands wire (Data) 32 Diameter of single wires (Data) 0,25 mm² Material conductor wire (Data) Stranded copper wire, bare Wire conductor type (Data) Stranded copper wire, bare Multificat conductor wire (Data) Stranded copper wire, bare Multificat conductor wire (Data) Strand datas 6 Nominal voltage AC max 300 V Current load capacity min. Wire (Data) 3,2 A Current load capacity min. Wire (Data) 3,2 A Electrical resistance losing wire (wire wire) 1,5 kV @ 60 s Electrica	Ingredient freeness wire insulation	lead-free, cadmium-free, CFC-free, halogen-free, silicone-free
Conductor crossection (wire) 0.5 mm² Material conductor wire Stranded copper wire, bare Conductor type (wire) stranded copper wire, bare Material wire insulation (Data) PP Outer diameter wire insulation (Data) 1,1 mm Tolerance outer diameter wire insulation (Data) lead free, cadmium free, CFC free, halogen-free, silicone-free Ingredient freeness wire insulation (Data) lead free, cadmium free, CFC free, halogen-free, silicone-free Amount wires (Data) 2 Amount strands wire (Data) 32 Diameter of single wires (Data) 0.1 mm Conductor rosssection wire (Data) 0.25 mm² Wire conductor type (Data) strand class 6 Wire conductor type (Data) strand class 6 Wominal voltage AC max. 300 V Current load capacity situation wire 6,3 A Current load capacity (Standard) to DIN VDE 0298-4 Current load capacity min. wire 6,3 A Current load capacity wire (Data) 3.2 A Electrical resistance coating wire (Data) 3.2 A Electrical capacity ine constant (wire - wire) 1,5 kV @ 60 s <t< td=""><td>Amount strands (wire)</td><td>64</td></t<>	Amount strands (wire)	64
Material conductor wire Stranded copper wire, bare	Diameter of single wires	0,1 mm
Conductor type (wire) strand class 6 Material wire insulation (Data) PP Outer diameter wire insulation (Data) 1.1 mm Tolerance outer diameter wire insulation (Data) ± 5 % Ingredient freeness wire insulation (Data) Lead-free, cadmium-free, CFC-free, halogen-free, silicone-free Amount wires (Data) 2 Amount strands wire (Data) 32 Diameter of single wires (Data) 0.1 mm Conductor crosssection wire (Data) 5 mm Material conductor wire (Data) 5 stranded copper wire, bare Wire conductor type (Data) 5 stranded copper wire, bare Wire conductor type (Data) 5 stranded copper wire, bare Wire conductor type (Data) 5 stranded copper wire, bare Wire conductor type (Data) 5 stranded copper wire, bare Wire conductor type (Data) 5 stranded copper wire, bare Wire conductor type (Data) 5 stranded copper wire, bare Wire conductor type (Data) 5 stranded copper wire, bare Wire conductor type (Data) 5 stranded copper wire, bare Current load capacity (insurance) 6 stranded copper wire, bare Current load capacity (insurance) <td>Conductor crosssection (wire)</td> <td>0,5 mm²</td>	Conductor crosssection (wire)	0,5 mm ²
Material wire insulation (Data) PP Outer diameter wire insulation (Data) 1,1 mm Tolerance outer diameter wire insulation (Data) ± 5 % Ingredient freeness wire insulation (Data) aead-free, cadmium-free, CFC-free, halogen-free, silicone-free Amount wires (Data) 2 Amount strands wire (Data) 32 Diameter of single wires (Data) 0,1 mm Conductor crosssection wire (Data) 5 randed copper wire, bare Wire conductor type (Data) Stranded copper wire, bare Wire conductor type (Data) Stranded copper wire, bare Nominal voltage AC max. 300 V Current load capacity (standard) 10 DIN VDE 0298-4 Current load capacity min. Wire (Data) 3.2 A Electrical resistance line constant wire 30 D/km @ 20 °C Electrical resistance line constant wire 30 D/km @ 20 °C AC withstand voltage (wire - wire) 1,5 kV @ 60 s Electrical capacity line constant (wire - wire) 6500 P/km Power frequency withstand voltage (wire - shield) 1,5 kV @ 60 s Islectrical capacity line constant (wire - wire) 600 P/km Powerating temperature (static)	Material conductor wire	Stranded copper wire, bare
Outer diameter wire insulation (Data) 1,1 mm Tolerace outer diameter wire insulation (data) ± 5 % Ingredient freeness wire insulation (Data) ± 5 % Amount wires (Data) 2 Amount strands wire (Data) 32 Diameter of single wires (Data) 0.1 mm Conductor crosssection wire (Data) 0.25 mm² Material conductor vire (Data) Stranded copper wire, bare Wire conductor type (Data) strand class 6 Nominal voltage AC max. 300 V Current load capacity (standard) to DIN VDE 0298-4 Current load capacity min. wire 6.3 A Current load capacity min. Wire (Data) 3.2 A Electrical resistance line constant wire 39 Ωkm @ 20 °C Electrical resistance coating wire (Data) 79 Ωkm @ 20 °C AC withstand voltage (wire - wire) 1,5 kV @ 60 s Electrical capacity line constant (wire - wire) 1,5 kV @ 60 s Electrical capacity line constant (wire - wire) 1,5 kV @ 60 s Bodalian resistance 2000 MΩ × km Min. operating temperature (static) 70 °C Min. operating temperature (static) 70	Conductor type (wire)	strand class 6
Tolerance outer diameter wire insulation (data) ± 5 % Ingredient freeness wire insulation (Data) lead-free, cadmium-free, CFC-free, halogen-free, silicone-free Amount wires (Data) 2 Amount strands wire (Data) 32 Diameter of single wires (Data) 0.1 mm Conductor crosssection wire (Data) Stranded copper wire, barre Wire conductor type (Data) stranded capes Wire conductor type (Data) strand class 6 Nominal voltage AC max. 300 V Current load capacity (standard) to DIN VDE 0298-4 Current load capacity min. wire 6,3 A Current load capacity min. Wire (Data) 3.2 A Electrical resistance line constant wire 39 Ω/km @ 20 °C Electrical resistance coating wire (Data) 79 Ω/km @ 20 °C AC withstand voltage (wire - wire) 1,5 kV @ 60 s Electrical resistance vire wire 1,5 kV @ 60 s Electrical capacity line constant (wire - wire) 3,6 mHz/km Power frequency withstand voltage (wire - shield) 1,2 kV @ 60 s Isolation resistance 2000 MΩ × km Min. operating temperature (static) -50 °C	Material wire insulation (Data)	PP
Ingredient freeness wire insulation (Data) lead-free, cadmium-free, CFC-free, halogen-free, silicone-free	Outer diameter wire insulation (Data)	1,1 mm
Amount wires (Data) 2 Amount strands wire (Data) 32 Diameter of single wires (Data) 0,1 mm Conductor crosssection wire (Data) 0,25 mm² Material conductor wire (Data) Stranded copper wire, bare Wire conductor type (Data) strand class 6 Wire conductor type (Data) strand class 6 Wire conductor type (Data) to DIN VDE 0298-4 Current load capacity (standard) to DIN VDE 0298-4 Current load capacity min. wire 6.3 A Current load capacity min. wire 6.3 A Current load capacity min. wire 6.3 A Current load capacity min. wire (Data) 3,2 A Electrical resistance line constant wire 39 Ω/km @ 20 °C Electrical resistance coating wire (Data) 79 Ω/km @ 20 °C Electrical resistance coating wire (Data) 79 Ω/km @ 20 °C AC withstand voltage (wire - wire) 1,5 kV @ 60 s Electrical capacity line constant (wire - wire) 63000 pF/km Power frequency withstand voltage (wire - sheld) 1,2 kV @ 60 s AC withstand voltage (wire - sheld) 1,2 kV @ 60 s Solation resistance 2000 MΩ × km Min. operating temperature (static) 50 °C Max. operating temperature (static) 50 °C Max. operating temperature max. (dynamic) 70 °C Operating temperature max. (dynamic) 70 °C Operating temperature min. (dynamic) 5 × Outer diameter Bending radius (fixed) 5 × Outer diameter Bending radius (dynamic) 10 × Outer diameter	Tolerance outer diameter wire insulation (data)	±5%
Amount strands wire (Data) 32 Diameter of single wires (Data) 0,1 mm Conductor crosssection wire (Data) 0,25 mm² Material conductor wire (Data) Stranded copper wire, bare Wire conductor type (Data) strand class 6 Nominal voltage AC max. 300 V Current load capacity (standard) to DIN VDE 0298-4 Current load capacity min. Wire (Data) 3,2 A Electrical resistance line constant wire 39 Ω/km @ 20 °C Electrical resistance line constant wire 39 Ω/km @ 20 °C AC withstand voltage (wire - wire) 1,5 kV @ 60 s Electric inductivity line constant (wire - wire) 63000 pF/km Electric inductivity line constant (wire - wire) 30000 pF/km Electric inductivity line constant voltage (wire - wire) 1,5 kV @ 60 s Electrical resistance voltage (wire - shield) 1,2 kV @ 60 s Stoalion resistance 2000 MΩ × km Min. operating temperature (sitatic) 50 °C Max. operating temperature (min. dynamic) 30 °C Operating temperature min. (dynamic) 70 °C Flame resistance EC 60332-2-2 UL 1581 § 1100 FT2 UL 1581 § 1090	Ingredient freeness wire insulation (Data)	lead-free, cadmium-free, CFC-free, halogen-free, silicone-free
Diameter of single wires (Data) 0,1 mm Conductor crosssection wire (Data) 0,25 mm² Material conductor wire (Data) Stranded copper wire, bare Wire conductor type (Data) strand class 6 Nominal voltage AC max. 300 V Current load capacity (standard) to DIN VDE 0298-4 Current load capacity min. Wire (Data) 3,2 A Electrical resistance line constant wire 39 Ω/km @ 20 °C Electrical resistance coating wire (Data) 79 Ω/km @ 20 °C AC withstand voltage (wire - wire) 1,5 kV @ 60 s Electric inductivity line constant (wire - wire) 63000 pF/km Electric inductivity line constant (wire - wire) 1,5 kV @ 60 s Electrical capacity line constant (wire - wire) 1,5 kV @ 60 s Electrical resistand voltage (wire - shield) 1,2 kV @ 60 s Isolation resistance 2000 MΩ × km Min. operating temperature (static) 50 °C Max. operating temperature (static) 50 °C Max. operating temperature (min. (dynamic) 70 °C Flame resistance IEC 60332-2-2 UL 1581 § 1100 FT2 UL 1581 § 1090 Chemical resistance Good, application-relat	Amount wires (Data)	2
Conductor crosssection wire (Data) 0,25 mm² Material conductor wire (Data) Stranded copper wire, bare Wire conductor type (Data) strand class 6 Wire conductor type (Data) strand class 6 Nominal voltage AC max. 300 V Current load capacity (standard) to DIN VDE 0298-4 Current load capacity min. Wire (Data) 3,2 A Current load capacity min. Wire (Data) 3,2 A Electrical resistance coating wire (Data) 79 Ω/km @ 20 °C Electrical resistance coating wire (Data) 79 Ω/km @ 20 °C Electrical resistance coating wire (Data) 79 Ω/km @ 20 °C AC withstand voltage (wire - wire) 1,5 kV @ 60 s Electrical capacity line constant (wire - wire) 63000 pF/km Power frequency withstand voltage (wire - shield) 1,5 kV @ 60 s Isolation resistance 2000 MΩ × km Min. operating temperature (static) -50 °C Max. operating temperature (fixed) 90 °C Operating temperature max. (dynamic) 70 °C Flame resistance IEC 60332-2-2 UL 1581 § 1100 FT2 UL 1581 § 1090 chemical resistance Good. application-related testing	Amount strands wire (Data)	32
Material conductor wire (Data) Stranded copper wire, bare Wire conductor type (Data) strand class 6 Nominal voltage AC max. 300 V Current load capacity (standard) to DIN VDE 0298-4 Current load capacity min. wire 6,3 A Current load capacity min. wire (Data) 3,2 A Electrical resistance line constant wire 39 Ω/km @ 20 °C Electrical resistance coating wire (Data) 79 Ω/km @ 20 °C AC withstand voltage (wire - wire) 1,5 kV @ 60 s Electrical capacity line constant (wire - wire) 63000 pF/km Electrical capacity line constant (wire - wire) 63000 pF/km Power frequency withstand voltage (wire - shield) 1,5 kV @ 60 s Isolation resistance 2000 MΩ × km Min. operating temperature (static) -50 °C Max. operating temperature (fixed) 90 °C Operating temperature max. (dynamic) 70 °C Flame resistance IEC 60332-2-2 UL 1581 § 1100 FT2 UL 1581 § 1090 chemical resistance Good, application-related testing Gasoline resistance Good, application-related testing Gli resistance DIN EN 60811-404 Good, applica	Diameter of single wires (Data)	0,1 mm
Wire conductor type (Data) strand class 6 Nominal voltage AC max. 300 V Current load capacity (standard) to DIN VDE 0298-4 Current load capacity min. Wire (Data) 3,2 A Electrical resistance line constant wire 39 Ω/km @ 20 °C Electrical resistance coating wire (Data) 79 Ω/km @ 20 °C AC withstand voltage (wire - wire) 1,5 kV @ 60 s Electrical capacity line constant (wire - wire) 63000 pF/km Power frequency withstand voltage (wire - wire) 1,5 kV @ 60 s AC withstand voltage (wire - shield) 1,2 kV @ 60 s Isolation resistance 2000 MΩ × km Min. operating temperature (static) -50 °C Max. operating temperature (fixed) 90 °C Operating temperature min. (dynamic) -30 °C Operating temperature max. (dynamic) 70 °C Flame resistance Good, application-related testing Gasoline resistance Good, application-related testing Oil resistance Good, application-related testing Garding radius (fixed) 5 × Outer diameter Bending radius (fixed) 5 × Outer diameter Bending radiu	Conductor crosssection wire (Data)	0,25 mm ²
Nominal voltage AC max. 300 V Current load capacity (standard) to DIN VDE 0298-4 Current load capacity min. Wire 6.3 A Current load capacity min. Wire (Data) 3,2 A Electrical resistance line constant wire 39 Ω/km @ 20 °C Electrical resistance coating wire (Data) 79 Ω/km @ 20 °C AC withstand voltage (wire - wire) 1,5 kV @ 60 s Electric inductivity line constant 0,65 mH/km Electrical capacity line constant (wire - wire) 63000 pF/km Power frequency withstand voltage (wire - shield) 1,5 kV @ 60 s Isolation resistance 2000 MΩ x km Min. operating temperature (static) 50 °C Max. operating temperature (fixed) 90 °C Operating temperature min. (dynamic) -30 °C Operating temperature max. (dynamic) 70 °C Flame resistance IEC 60332-2-2 UL 1581 § 1100 FT2 UL 1581 § 1090 chemical resistance Good, application-related testing Gasoline resistance Good, application-related testing Gil resistance DIN EN 60811-404 Good, application-related testing Bending radius (fixed) 5 x Outer diameter	Material conductor wire (Data)	Stranded copper wire, bare
Current load capacity (standard) to DIN VDE 0298-4 Current load capacity min. wire 6,3 A Current load capacity min. wire (Data) 3.2 A Electrical resistance line constant wire 39 Ω/km @ 20 °C Electrical resistance coating wire (Data) 79 Ω/km @ 20 °C AC withstand voltage (wire - wire) 1,5 kV @ 60 s Electrical capacity line constant 0,65 mH/km Electrical capacity line constant (wire - wire) 63000 pF/km Power frequency withstand voltage (wire - inscket) 1,5 kV @ 60 s Isolation resistance 2000 MΩ × km Min. operating temperature (static) -50 °C Max. operating temperature (fixed) 90 °C Operating temperature min. (dynamic) -30 °C Operating temperature max. (dynamic) 70 °C Flame resistance IEC 60332-2-2 UL 1581 § 1100 FT2 UL 1581 § 1090 chemical resistance Good, application-related testing Gasoline resistance Good, application-related testing Oil resistance DIN EN 60811-404 Good, application-related testing Bending radius (fixed) 5 × Outer diameter Bending radius (dynamic) 10 × Outer di	Wire conductor type (Data)	strand class 6
Current load capacity min. wire 6,3 A Current load capacity min. Wire (Data) 3,2 A Electrical resistance line constant wire 39 Ω/km @ 20 °C Electrical resistance coating wire (Data) 79 Ω/km @ 20 °C AC withstand voltage (wire - wire) 1,5 kV @ 60 s Electric inductivity line constant 0,65 mH/km Electrical capacity line constant (wire - wire) 63000 pF/km Power frequency withstand voltage (wire - shield) 1,5 kV @ 60 s Isolation resistance 2000 MΩ × km Min. operating temperature (static) -50 °C Max. operating temperature (fixed) 90 °C Operating temperature min. (dynamic) -30 °C Operating temperature max. (dynamic) 70 °C Flame resistance Good, application-related testing Gasoline resistance Good, application-related testing Gasoline resistance DIN EN 60811-404 Good, application-related testing Bending radius (fixed) 5 × Outer diameter Bending radius (fixed) 5 × Outer diameter Bending radius (dynamic) 10 × Outer diameter Bending radius (dynamic) 5 Mio. @ 25 °C	Nominal voltage AC max.	300 V
Current load capacity min. wire 6,3 A Current load capacity min. Wire (Data) 3,2 A Electrical resistance line constant wire 39 Ω/km @ 20 °C Electrical resistance coating wire (Data) 79 Ω/km @ 20 °C AC withstand voltage (wire - wire) 1,5 kV @ 60 s Electric inductivity line constant 0,65 mH/km Electrical capacity line constant (wire - wire) 63000 pF/km Power frequency withstand voltage (wire - shield) 1,5 kV @ 60 s Isolation resistance 2000 MΩ × km Min. operating temperature (static) -50 °C Max. operating temperature (fixed) 90 °C Operating temperature min. (dynamic) -30 °C Operating temperature max. (dynamic) 70 °C Flame resistance Good, application-related testing Gasoline resistance Good, application-related testing Gasoline resistance DIN EN 60811-404 Good, application-related testing Bending radius (fixed) 5 × Outer diameter Bending radius (fixed) 5 × Outer diameter Bending radius (dynamic) 10 × Outer diameter Bending radius (dynamic) 5 Mio. @ 25 °C	Current load capacity (standard)	to DIN VDE 0298-4
Electrical resistance line constant wire 39 Ω/km @ 20 °C Electrical resistance coating wire (Data) 79 Ω/km @ 20 °C AC withstand voltage (wire - wire) 1,5 kV @ 60 s Electric inductivity line constant 0,65 mH/km Electrical capacity line constant (wire - wire) 63000 pF/km Power frequency withstand voltage (wire - insk kV @ 60 s AC withstand voltage (wire - shield) 1,2 kV @ 60 s Isolation resistance 2000 MΩ × km Min. operating temperature (static) -50 °C Max. operating temperature (fixed) 90 °C Operating temperature min. (dynamic) -30 °C Operating temperature max. (dynamic) 70 °C Flame resistance EC 60332-2-2 UL 1581 § 1100 FT2 UL 1581 § 1090 chemical resistance Good, application-related testing Gasoline resistance DIN EN 60811-404 Good, application-related testing Bending radius (fixed) 5 × Outer diameter Bending radius (dynamic) 10 × Outer diameter No. of bending cycles (C-track) 5 Mio. @ 25 °C Traver sing distance (C-track) 10 m @ 25 °C Traver sing distance (C-track) 2 m/s @ 25 °C Traver sing distance (C-track) 2 m/s @ 25 °C Traver sing distance (C-track) 2 m/s @ 25 °C Traver sing distance (C-track) 2 m/s @ 25 °C	Current load capacity min. wire	6,3 A
Electrical resistance coating wire (Data) 79 \(\text{Dr. Wr. M \(\text{@ 20 \circ C} \)} AC withstand voltage (wire - wire) 1,5 kV \(\text{@ 60 s} \) Electric inductivity line constant (wire - wire) 63000 pF/km Power frequency withstand voltage (wire - jacket) 1,5 kV \(\text{@ 60 s} \) AC withstand voltage (wire - shield) 1,2 kV \(\text{@ 60 s} \) Isolation resistance 2000 \(\text{M\Circ X} \) km Min. operating temperature (static) -50 \(\circ C \) Max. operating temperature (fixed) 90 \(\circ C \) Operating temperature min. (dynamic) -30 \(\circ C \) Operating temperature max. (dynamic) 70 \(\circ C \) Flame resistance EC 60332-2-2 UL 1581 \(\xi \) 1100 FT2 UL 1581 \(\xi \) 1090 chemical resistance Good, application-related testing Oil resistance DIN EN 60811-404 Good, application-related testing Bending radius (fixed) 5 \(\times \) Outer diameter Bending radius (dynamic) 10 \(\times \) Outer diameter No. of bending cycles (C-track) 5 \(\times \) 00 \(\times \) 25 \(\circ C \) Traver sing distance (C-track) 2 \(\times \) 27 \(\tim	Current load capacity min. Wire (Data)	3,2 A
AC withstand voltage (wire - wire) 1,5 kV @ 60 s Electric inductivity line constant 0,65 mH/km Electrical capacity line constant (wire - wire) 63000 pF/km Power frequency withstand voltage (wire - jacket) 1,5 kV @ 60 s AC withstand voltage (wire - shield) 1,2 kV @ 60 s Isolation resistance 2000 MΩ × km Min. operating temperature (static) -50 °C Max. operating temperature (fixed) 90 °C Operating temperature min. (dynamic) -30 °C Operating temperature max. (dynamic) 70 °C Flame resistance Good, application-related testing Gasoline resistance Good, application-related testing Gasoline resistance DIN EN 60811-404 Good, application-related testing Oil resistance DIN EN 60811-404 Good, application-related testing Bending radius (fixed) 5 x Outer diameter Bending radius (dynamic) 10 x Outer diameter No. of bending cycles (C-track) 5 Mio. @ 25 °C Traversing distance (C-track) 10 m @ 25 °C Traversing distance (C-track) 2 m/s @ 25 °C	Electrical resistance line constant wire	39 Ω/km @ 20 °C
Electric inductivity line constant Some constant Some co	Electrical resistance coating wire (Data)	79 Ω/km @ 20 °C
Electrical capacity line constant (wire - wire) 63000 pF/km Power frequency withstand voltage (wire - jacket) 1,5 kV @ 60 s AC withstand voltage (wire - shield) 1,2 kV @ 60 s Isolation resistance 2000 MΩ × km Min. operating temperature (static) -50 °C Max. operating temperature (fixed) 90 °C Operating temperature min. (dynamic) -30 °C Operating temperature max. (dynamic) 70 °C Flame resistance IEC 60332-2-2 UL 1581 § 1100 FT2 UL 1581 § 1090 chemical resistance Good, application-related testing Gasoline resistance Good, application-related testing Oil resistance DIN EN 60811-404 Good, application-related testing Bending radius (fixed) 5 x Outer diameter Bending radius (dynamic) 10 x Outer diameter No. of bending cycles (C-track) 5 Mio. @ 25 °C Traversing distance (C-track) 10 m @ 25 °C Travel speed (C-track) 2 m/s @ 25 °C	AC withstand voltage (wire - wire)	1,5 kV @ 60 s
Power frequency withstand voltage (wire - jacket) 1,5 kV @ 60 s AC withstand voltage (wire - shield) 1,2 kV @ 60 s Isolation resistance 2000 MΩ × km Min. operating temperature (static) -50 °C Max. operating temperature (fixed) 90 °C Operating temperature min. (dynamic) -30 °C Operating temperature max. (dynamic) 70 °C Flame resistance IEC 60332-2-2 UL 1581 § 1100 FT2 UL 1581 § 1090 chemical resistance Good, application-related testing Gasoline resistance Good, application-related testing Oil resistance DIN EN 60811-404 Good, application-related testing Bending radius (fixed) 5 x Outer diameter Bending radius (dynamic) 10 x Outer diameter No. of bending cycles (C-track) 5 Mio. @ 25 °C Traversing distance (C-track) 10 m @ 25 °C Travel speed (C-track) 2 m/s @ 25 °C	Electric inductivity line constant	0,65 mH/km
jacket)1,3 kV @ 60 sAC withstand voltage (wire - shield)1,2 kV @ 60 sIsolation resistance2000 MΩ × kmMin. operating temperature (static)-50 °CMax. operating temperature (fixed)90 °COperating temperature min. (dynamic)-30 °COperating temperature max. (dynamic)70 °CFlame resistanceIEC 60332-2-2 UL 1581 § 1100 FT2 UL 1581 § 1090chemical resistanceGood, application-related testingGasoline resistanceGood, application-related testingOil resistanceDIN EN 60811-404 Good, application-related testingBending radius (fixed)5 x Outer diameterBending radius (dynamic)10 x Outer diameterNo. of bending cycles (C-track)5 Mio. @ 25 °CTraversing distance (C-track)10 m @ 25 °CTravel speed (C-track)2 m/s @ 25 °C	Electrical capacity line constant (wire - wire)	63000 pF/km
Isolation resistance 2000 MΩ × km Min. operating temperature (static) -50 °C Max. operating temperature (fixed) 90 °C Operating temperature min. (dynamic) -30 °C Operating temperature max. (dynamic) 70 °C Flame resistance IEC 60332-2-2 UL 1581 § 1100 FT2 UL 1581 § 1090 chemical resistance Good, application-related testing Gasoline resistance Good, application-related testing Oil resistance DIN EN 60811-404 Good, application-related testing Bending radius (fixed) 5 x Outer diameter Bending radius (dynamic) 10 x Outer diameter No. of bending cycles (C-track) 5 Mio. @ 25 °C Traversing distance (C-track) 10 m @ 25 °C Travel speed (C-track) 2 m/s @ 25 °C	Power frequency withstand voltage (wire - jacket)	1,5 kV @ 60 s
Min. operating temperature (static) Max. operating temperature (fixed) Operating temperature min. (dynamic) Operating temperature min. (dynamic) Operating temperature max. (dynamic) Operating temperature max. (dynamic) To °C Flame resistance IEC 60332-2-2 UL 1581 § 1100 FT2 UL 1581 § 1090 Chemical resistance Good, application-related testing Gasoline resistance Good, application-related testing Oil resistance DIN EN 60811-404 Good, application-related testing Bending radius (fixed) 5 x Outer diameter Bending radius (dynamic) 10 x Outer diameter No. of bending cycles (C-track) 5 Mio. @ 25 °C Traversing distance (C-track) 2 m/s @ 25 °C	AC withstand voltage (wire - shield)	1,2 kV @ 60 s
Max. operating temperature (fixed) 90 °C Operating temperature min. (dynamic) -30 °C Operating temperature max. (dynamic) 70 °C Flame resistance IEC 60332-2-2 UL 1581 § 1100 FT2 UL 1581 § 1090 chemical resistance Good, application-related testing Gasoline resistance Good, application-related testing Oil resistance DIN EN 60811-404 Good, application-related testing Bending radius (fixed) 5 x Outer diameter Bending radius (dynamic) 10 x Outer diameter No. of bending cycles (C-track) 5 Mio. @ 25 °C Traversing distance (C-track) 10 m @ 25 °C Travel speed (C-track) 2 m/s @ 25 °C	Isolation resistance	2000 MΩ × km
Operating temperature min. (dynamic) Operating temperature max. (dynamic) Operating temperature max. (dynamic) To °C Flame resistance IEC 60332-2-2 UL 1581 § 1100 FT2 UL 1581 § 1090 chemical resistance Good, application-related testing Gasoline resistance Oil resistance DIN EN 60811-404 Good, application-related testing Bending radius (fixed) 5 x Outer diameter Bending radius (dynamic) 10 x Outer diameter No. of bending cycles (C-track) 5 Mio. @ 25 °C Traversing distance (C-track) 2 m/s @ 25 °C	Min. operating temperature (static)	-50 °C
Operating temperature max. (dynamic) Flame resistance IEC 60332-2-2 UL 1581 § 1100 FT2 UL 1581 § 1090 chemical resistance Good, application-related testing Gasoline resistance Oil resistance DIN EN 60811-404 Good, application-related testing Bending radius (fixed) 5 x Outer diameter Bending radius (dynamic) 10 x Outer diameter No. of bending cycles (C-track) 5 Mio. @ 25 °C Traversing distance (C-track) 2 m/s @ 25 °C	Max. operating temperature (fixed)	90 °C
Flame resistance IEC 60332-2-2 UL 1581 § 1100 FT2 UL 1581 § 1090 chemical resistance Good, application-related testing Gasoline resistance Good, application-related testing Oil resistance DIN EN 60811-404 Good, application-related testing Bending radius (fixed) 5 x Outer diameter Bending radius (dynamic) 10 x Outer diameter No. of bending cycles (C-track) 5 Mio. @ 25 °C Traversing distance (C-track) 10 m @ 25 °C Travel speed (C-track) 2 m/s @ 25 °C	Operating temperature min. (dynamic)	-30 °C
chemical resistance Good, application-related testing Gasoline resistance Good, application-related testing Oil resistance DIN EN 60811-404 Good, application-related testing Bending radius (fixed) 5 x Outer diameter Bending radius (dynamic) 10 x Outer diameter No. of bending cycles (C-track) 5 Mio. @ 25 °C Traversing distance (C-track) 10 m @ 25 °C Travel speed (C-track) 2 m/s @ 25 °C	Operating temperature max. (dynamic)	70 °C
Gasoline resistance Good, application-related testing Oil resistance DIN EN 60811-404 Good, application-related testing Bending radius (fixed) 5 x Outer diameter Bending radius (dynamic) 10 x Outer diameter No. of bending cycles (C-track) 5 Mio. @ 25 °C Traversing distance (C-track) 10 m @ 25 °C Travel speed (C-track) 2 m/s @ 25 °C	Flame resistance	IEC 60332-2-2 UL 1581 § 1100 FT2 UL 1581 § 1090
Oil resistance DIN EN 60811-404 Good, application-related testing Bending radius (fixed) 5 x Outer diameter Bending radius (dynamic) 10 x Outer diameter No. of bending cycles (C-track) 5 Mio. @ 25 °C Traversing distance (C-track) 10 m @ 25 °C Travel speed (C-track) 2 m/s @ 25 °C	chemical resistance	Good, application-related testing
Bending radius (fixed) 5 x Outer diameter Bending radius (dynamic) 10 x Outer diameter No. of bending cycles (C-track) 5 Mio. @ 25 °C Traversing distance (C-track) 10 m @ 25 °C Travel speed (C-track) 2 m/s @ 25 °C	Gasoline resistance	Good, application-related testing
Bending radius (dynamic) 10 x Outer diameter No. of bending cycles (C-track) 5 Mio. @ 25 °C Traversing distance (C-track) 10 m @ 25 °C Travel speed (C-track) 2 m/s @ 25 °C	Oil resistance	DIN EN 60811-404 Good, application-related testing
No. of bending cycles (C-track) 5 Mio. @ 25 °C Traversing distance (C-track) 10 m @ 25 °C Travel speed (C-track) 2 m/s @ 25 °C	Bending radius (fixed)	5 x Outer diameter
Traversing distance (C-track) 10 m @ 25 °C Travel speed (C-track) 2 m/s @ 25 °C	Bending radius (dynamic)	10 x Outer diameter
Travel speed (C-track) 2 m/s @ 25 °C	No. of bending cycles (C-track)	5 Mio. @ 25 °C
	Traversing distance (C-track)	10 m @ 25 °C
Torsion stress ± 180 °/m	Travel speed (C-track)	2 m/s @ 25 °C
	Torsion stress	± 180 °/m