

## 7/8" male 0° / 7/8" female 0°

PUR 5x1.0 gy 2.5m

Male straight – female straight 7/8" - 7/8", 5-pole Power cable

Further cable lengths on request.

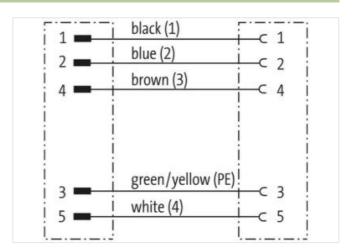
Plastic housings with good resistance against chemicals and oils.

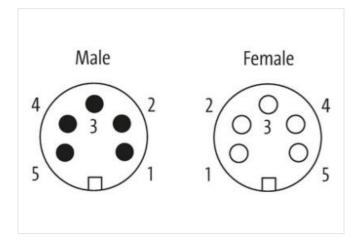
The resistance to aggressive media should be individually tested for your application. Further details on request.

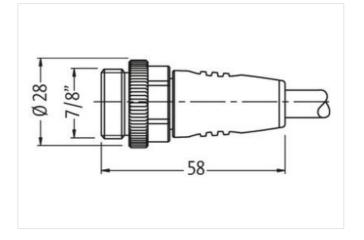
## **Link to Product**

## Illustration



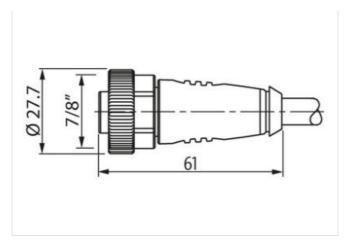








stay connected



Product may differ from Image



Cable length	2,5 m
Side 1	
Tightening torque	1,5 Nm
Thread	7/8"
Side 2	
Tightening torque	1,5 Nm
Thread	7/8"
Commercial data	
ECLASS-6.0	27279218
ECLASS-6.1	27279218
ECLASS-7.0	27279218
ECLASS-8.0	27279218
ECLASS-9.0	27060327
ECLASS-10.1	27060311
ECLASS-11.1	27060311
ECLASS-12.0	27060327
ETIM-5.0	EC001855
customs tariff number	85444290
GTIN	4048879504751
Packaging unit	1
Electrical data   Supply	
Current operating per contact max.	12 A
Current phase - neutral	230 V
Current phase - phase	400 V
Device protection   Electrical	
Degree of protection (EN IEC 60529)	IP67
Additional condition protection degree	inserted, screwed
Rated surge voltage	3 kV
Mechanical data   Mounting data	
Mounting method	inserted, screwed, Shaking protection
Environmental characteristics   Climatic	



stay connected

the connectors by suitable measures from mechanical loads, e.g. by the usage of cable ties.  on: Observe the permissible bending radii when laying cables, as the IP protection class can be ered by excessive bending forces.  white isolation), white (isolation black), black (isolation brown), black (insulation blue)  around Filler twisted  brown 3, green-yellow, blue 2, black 1
the connectors by suitable measures from mechanical loads, e.g. by the usage of cable ties.  on: Observe the permissible bending radii when laying cables, as the IP protection class can be ered by excessive bending forces.  white isolation), white (isolation black), black (isolation brown), black (insulation blue)  around Filler twisted  brown 3, green-yellow, blue 2, black 1
on: Observe the permissible bending radii when laying cables, as the IP protection class can be ered by excessive bending forces.  white isolation), white (isolation black), black (isolation brown), black (insulation blue)  around Filler twisted  brown 3, green-yellow, blue 2, black 1
on: Observe the permissible bending radii when laying cables, as the IP protection class can be ered by excessive bending forces.  white isolation), white (isolation black), black (isolation brown), black (insulation blue)  around Filler twisted  brown 3, green-yellow, blue 2, black 1
white isolation), white (isolation black), black (isolation brown), black (insulation blue)  around Filler twisted  brown 3, green-yellow, blue 2, black 1
around Filler twisted brown 3, green-yellow, blue 2, black 1 m
around Filler twisted brown 3, green-yellow, blue 2, black 1 m
around Filler twisted brown 3, green-yellow, blue 2, black 1 m
brown 3, green-yellow, blue 2, black 1  n Shore A
brown 3, green-yellow, blue 2, black 1  n Shore A
brown 3, green-yellow, blue 2, black 1  n Shore A
Shore A
Shore A
Shore A
Shore A
e, cadmium-free, CFC-free, silicone-free
o, cadinam 1100, of 0 1100, onloone 1100
Shore D
e, CFC-free, halogen-free
white isolation), white (isolation black), black (isolation brown), black (insulation blue)
The boldion, while (boldion black), black (boldion blown), black (modification black)
nm
""
ed copper wire, bare
class 5
/DE 0298-4
km @ 20 °C
60 s
60 s
332-2-2   UL 1581 § 1100 FT2   UL 1581 § 1090
332-2-2   UL 1581 § 1100 FT2   UL 1581 § 1090
application-related testing