

MSUD double valve A-18mm with cable

PUR 4x0.75 bk UL/CSA+drag ch. 2m

Form A (18 mm) 24 V AC ±20% / DC ±25% LED and suppression Connection cable L = 150 mm Further cable lengths on request.

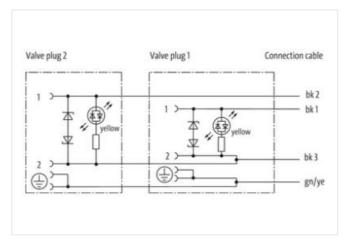
Plastic housings with good resistance against chemicals and oils.

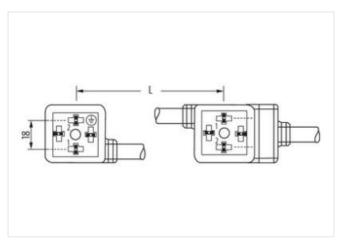
The resistance to aggressive media should be individually tested for your application. Further details on request.

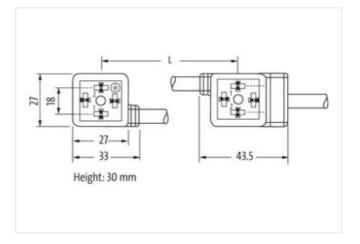
Link to Product

Illustration









Product may differ from Image



Cable length 2 m

Side 1

0,4 Nm Tightening torque



МЗ Thread Side 2 Tightening torque 0,4 Nm Thread МЗ Commercial data ECLASS-6.0 27279218 ECLASS-6.1 27279218 ECLASS-7.0 27279218 ECLASS-8.0 27279218 ECLASS-9.0 27060312 ECLASS-10.1 27060312 ECLASS-11.1 27060312 ECLASS-12.0 27060312 ETIM-5.0 EC001855 customs tariff number 85444290 GTIN 4048879294522 Packaging unit Electrical data Capacity CX 20 ms Electrical data | Supply Operating voltage AC 24 V Operating voltage AC min. 19,2 V Operating voltage AC max. 28.8 V Operating voltage DC 24 V Operating voltage DC min. 18 V Operating voltage DC max. 30 V Cut-off peak voltage max. 55 V Current operating per contact max. 4 A Device protection | Electrical Degree of protection (EN IEC 60529) IP67 Additional condition protection degree inserted, screwed Rated surge voltage 0,8 kV Mechanical data | Material data Color housing black Material housing Plastic Mechanical data | Mounting data Mounting method inserted, screwed Environmental characteristics | Climatic -25 °C Operating temperature min. Operating temperature max. 85 °C Additional condition temperature range depending on cable quality Important installation notes Note on strain relief Protect the connectors by suitable measures from mechanical loads, e.g. by the usage of cable ties. Attention: Observe the permissible bending radii when laying cables, as the IP protection class can be Note on bending radius endangered by excessive bending forces. Installation | Cable Cable identification 637 Cable Type 3 Printing color of wire insulation white (isolation black) Jacket Color black

Type of Certificate

The information in this Product-PDF has been compiled with the utmost care.

Liability for the correctness completeness and topicality of the information is restricted to gross negligence. Version: 2024-05-21

cURus



stay connec	ted
-------------	-----

wire arrangement black 1, black 2, black 3, green yellow Cable weight 69,3 g/m Material jacket PUR Shore hardness jacket 99 ± 5 Shore A Freedom from ingredients (jacket) lead-free, cadmium-free, CPC-free, halogen-free, silicone-free Curred dameter (jacket) 1.5 % Material wire insulation PP Amount wires 4 Outer diameter (shealth) 1.5 % Material wire insulation PP Material wire insulation 1,85 mm Outer diameter insulation 1,85 mm Outer diameter insulation 1,15 mm Outer diameter insulation 1,15 mm Outer diameter insulation 1,5 mm Outer diameter insulation 1,5 mm Outer diameter insulation 70 ± 5 Shore D Ingredient feeness wire insulation 70 ± 5 Shore D Ingredient feeness wire insulation white (isolation black) Amount strands (wire) 42 Diameter of single wires 0,15 mm Conductor or crassection (wire) 42 Diameter of single wires 0,75 mm² Material conductor wire Stranded copper wire, bare Conductor type (wire) 1 mm 40 classes 6 Traversing distance (C-track) 10 mm 25 c 1 horizontal Nominal vortage AC max. 300 V Current load capacity (standard) 10 mm 25 c 1 horizontal Nominal vortage AC max. 300 V Current load capacity (standard) 2,5 kW @ 60 s Plewer frequency withstand voltage (wire - wire) 2,5 kW @ 60 s Min. operating temperature (static) 40 c C Dereward greenpory withstand voltage (wire - wire) 2,5 kW @ 60 s Min. operating temperature max. (dynamic) 80 °C / 90 °C @ 10000 h Operation Operating temperature max. (dynamic) 10 list list 110 mm 25 c 7 list 100 mm 25 c 7 list	Amount stranding	1
Cable weight 69.3 g/m Material jackert PUR Shore hardness jacket 90 ± 5 Shore A Freedom from ingredients (jacket) lead-free, cadmium-free, CFC-free, halogen-free, silicone-free Outer-diameter (jacket) 6,5 mm Outer-diameter (jacket) ± 5 % Material vive insulation PP Amount wires 4 Outer diameter insulation 1,85 mm Outer diameter insulation 1,85 mm Shore hardness wire insulation 70 ± 5 Shore D Ingredient freeness wire insulation float free, cadmium-free, CFC-free, halogen-free, silicone-free Pitning older of wire insulation float free, cadmium-free, CFC-free, halogen-free, silicone-free Pitning older of wire insulation float free, cadmium-free, CFC-free, halogen-free, silicone-free Pitning older of wire insulation float free, cadmium-free, CFC-free, halogen-free, silicone-free Pitning older of wire insulation float free, cadmium-free, CFC-free, halogen-free, silicone-free Pitning older of wire insulation float free, cadmium-free, CFC-free, halogen-free, silicone-free Pitning older of wire insulation float free, cadmium-free, CFC-free, halogen-free, silicone-free	Stranding	4 wires twisted
Material jacket PUR Shore hardness jacket 90 ± 5 Shore A Freedom from ingredients (jacket) lead-free, cadmium-free, CFC-free, halogen-free, silicone-free Outer diameter (jacket) 6,5 mm Tolerance outer diameter (sheath) ± 5 % Material wire insulation PP Amount wires 4 Outer diameter tolerance core insulation ± 5 % Shore hardness wire insulation ± 5 % Shore hardness wire insulation 1,85 mm Ingredient freeness wire insulation ± 5 % Shore hardness wire insulation 10± 5 % Shore hardness wire insulation 10± 5 % Shore hardness wire insulation 10± 6 % Ingredient freeness wire insulation 10± 6 % Obligation freeness wire insulation 40± 6 % Ingredient freeness wire insulation 40± 6 % Orbital virus insulation with ingredient free, CFC-free, halogen-free, silicone-free Ingredient freeness wire insulation 40± 6 % Conductor of single wires 0,15 mm Conductor of single wires 0,15 mm Conductor of single wires 0,15	wire arrangement	black 1, black 2, black 3, green-yellow
Shore hardness jacket 90 ± 5 Shore A Freedom from ingredients (jacket) lead-free, camitium-free, CFC-free, halogen-free, silicone-free Outer-diameter (jacket) 5.5 m Tolerance outer diameter (sheath) ± 5 % Material wire insulation PP Amount wires 4 Outer diameter insulation 1,85 mm Outer diameter tolerance core insulation 1,85 mm Outer diameter tolerance core insulation ± 5 % Shore hardness wire insulation 10 m Ingredient freeness wire insulation lead-free, cadmium-free, CFC-free, halogen-free, silicone-free Printing color of wire insulation white (solation black) Amount strands (wire) 42 Diameter of single wires 0,15 mm Conductor pressection (wire) 0,75 mm² Material conductor wire Stranded copper wire, bare Conductor type (wire) strand class 6 Traversing distance (C-track) 10 m @ 25 °C horizontal Nominal voltage AC max. 300 V Current load capacity (standard) to DIN VDE 0298-4 Current load capacity min. wire 9,6 A	Cable weigth	69,3 g/m
Freedom from ingredients (jacket) lead-free, cadmium-free, CFC-free, halogen-free, silicone-free Outer-diameter (jacket) 6,5 mm Tolerance unter diameter (sheath) ± 5 % Material wire insulation PP Amount wires 4 Outer diameter tolerance core insulation ± 5 % Shore hardness wire insulation 70 ± 5 Shore D Ingredient freeness wire insulation white (isolation black) Printing color of wire insulation white (isolation black) Amount strands (wire) 42 Diameter of single wires 0,15 mm Conductor rossesction (wire) 0,75 mm² Material conductor wire Stranded copper wire, bare Conductor type (wire) strand doss 6 Traversing distance (C-track) 10 m @ 25 °C horizontal Nominal voltage AC max. 300 V Current load capacity (standard) to DIN VDE 0298-4 Current load capacity (standard) to DIN VDE 0298-4 Current load capacity (wire wire) 2,5 kV @ 60 s Power frequency withstand voltage (wire wire) 2,5 kV @ 60 s Power frequency withstand voltage (wire wire) <t< td=""><td>Material jacket</td><td>PUR</td></t<>	Material jacket	PUR
Outer-diameter (jacket) 6.5 mm Tolerance outer diameter (sheath) ± 5 % Material wire insulation PP Amount wires 4 Outer diameter insulation 1,85 mm Shore hardness wire insulation ± 5 % Shore hardness wire insulation 70 ± 5 Shore D Ingredient freeness wire insulation lead-free, cadmium-free, CFC-free, halogen-free, silicone-free Printing color of wire insulation white (isolation black) Amount strands (wire) 42 Diameter of single wires 0.15 mm Conductor crosssection (wire) 0,75 mm² Material conductor wire Stranded copper wire, bare Conductor type (wire) strand class 6 Traversing distance (C+rack) 10 m @ 25 °C) (horizontal Nominal voltage AC max 300 V Current load capacity (standard) to DIN VDE 0298-4 Current load capacity min, wire 9.6 A Electrical resistance line constant wire 2.6 R/m @ 20 °C AC withstand voltage (wire - wire) 2.5 kV @ 60 s Min. operating temperature (static) -40 °C Max. operating	Shore hardness jacket	90 ± 5 Shore A
Tolerance outer diameter (sheath) ± 5 % Material wire insulation PP Amount wires 4 Outer diameter insulation 1,85 mm Outer diameter tolerance core insulation ± 5 % Shore hardness wire insulation 70 ± 5 Shore D Ingredient freeness wire insulation white (isolation black) Amount strands (wire) 42 Diameter of single wires 0,15 mm Conductor crosssection (wire) 0,75 mm² Material conductor wire Stranded copper wire, bare Conductor type (wire) strand class 6 Traversing distance (C-track) 10 m @ 25 °C horizontal Nominal voltage AC max. 300 V Current load capacity (standard) 10 IN VDE 0298-4 Current load capacity (standard) 10 IN VDE 0298-4 Current load capacity wire, wire 9.6 A Electrical resistance line constant wire 26 Ω/km @ 20 °C AC withstand voltage (wire - wire) 2.5 kV @ 60 s Power frequency withstand voltage (wire - wire) 2.5 kV @ 60 s Min. operating temperature (fixed) 80 °C / 90 °C @ 10000 h Operation	Freedom from ingredients (jacket)	lead-free, cadmium-free, CFC-free, halogen-free, silicone-free
Material wire insulation PP Amount wires 4 Outer diameter insulation 1,85 mm Outer diameter tolerance core insulation ± 5 % Shore hardness wire insulation 70 ± 5 Shore D Ingredient freeness wire insulation lead-free, cadmium-free, CPC-free, halogen-free, silicone-free Printing color of wire insulation white (solation black) Amount strands (wire) 42 Diameter of single wires 0,15 mm Conductor or sessection (wire) 0,75 mm² Material conductor wire Stranded copper wire, bare Conductor type (wire) strand class 6 Traversing distance (C-track) 10 m@ 25 °C horizontal Nominal voltage AC max. 300 V Current load capacity (standard) to DIN VDE 0298-4 Current load capacity (standard) to DIN VDE 0298-4 Current load capacity min. wire 80 c/km @ 20°C AC withstand voltage (wire - wire) 2,5 kV @ 60 s Power frequency withstand voltage (wire - wire) 2,5 kV @ 60 s Min. operating temperature (static) 40 °C Max. operating temperature (fixed) 80 °C / 90	Outer-diameter (jacket)	6,5 mm
Amount wires 4 Outer diameter insulation 1,85 mm Outer diameter insulation ± 5 % Shore hardness wire insulation 70 ± 5 Shore D Ingredient freeness wire insulation lead-free, cadmium-free, CFC-free, halogen-free, silicone-free Printing color of wire insulation white (solation black) Amount strands (wire) 42 Diameter of single wires 0,15 mm Conductor crosssection (wire) 0,75 mm² Material conductor wire Stranded copper wire, bare Conductor (ye) (wive) strand class 6 Traversing distance (C-track) 10 m @ 25 °C horizontal Nominal voltage AC max. 300 V Current load capacity (standard) to DIN VDE 0298-4 Current load capacity min. wire 9,6 A Electrical resistance line constant wire 26 Ωkm @ 20 °C AC withstand voltage (wire - wire) 2,5 kV @ 60 s Power frequency withstand voltage (wire - gacket) 2,5 kV @ 60 s Power frequency withstand voltage (wire - wire) 2,5 kV @ 60 s Winc. operating temperature (fixed) 80 °C 90 °C @ 10000 h Operation Operating temperatur	Tolerance outer diameter (sheath)	± 5 %
Outer diameter insulation 1,85 mm Outer diameter tolerance core insulation ± 5 % Shore hardness wire insulation 70 ± 5 Shore D Ingredient freeness wire insulation lead-free, cadmium-free, CFC-free, halogen-free, silicone-free Printing color of wire insulation white (isolation black) Amount strands (wire) 42 Diameter of single wires 0,15 mm Conductor rosssection (wire) 0,75 mm² Material conductor wire Stranded copper wire, bare Conductor type (wire) strand class 6 Traversing distance (C-track) 10 m @ 25 °C horizontal Nominal voltage AC max. 300 V Current load capacity (standard) to DIN VDE 0298-4 Current load capacity min. wire 9,6 A Electrical resistance line constant wire 26 Okm @ 20 °C AC withstand voltage (wire - wire) 2,5 kV @ 60 s Power frequency withstand voltage (wire - wire) 2,5 kV @ 60 s Min. operating temperature (fixed) 80 °C / 90 °C @ 10000 h Operation Operating temperature min. (dynamic) -25 °C Operating temperature min. (dynamic) -25 °C	Material wire insulation	PP
Outer diameter tolerance core insulation 2 ± 5 shore D Shore hardness wire insulation 70 ± 5 shore D Ingredient freeness wire insulation lead-free, cadmium-free, CFC-free, halogen-free, silicone-free Printing color of wire insulation white (isolation black) Amount strands (wire) 42 Diameter of single wires 0.15 mm Conductor crosssection (wire) 0.75 mm² Material conductor wire Stranded copper wire, bare Conductor type (wire) strand class 6 Traversing distance (C-track) 10 m @ 25 °C horizontal Nominal voltage AC max. 300 V Current load capacity (standard) to DIN VDE 0298-4 Current load capacity min. wire 9,6 A Electrical resistance line constant wire 2.6 Ω/km @ 20 °C AC withstand voltage (wire - wire) 2.5 kV @ 60 s Power frequency withstand voltage (wire - wire) 2.5 kV @ 60 s Min. operating temperature (static) -40 °C Max. operating temperature min. (dynamic) 25 °C Operating temperature min. (dynamic) 25 °C Operating temperature min. (dynamic) 25 °C <t< td=""><td>Amount wires</td><td>4</td></t<>	Amount wires	4
Shore hardness wire insulation 70 ± 5 Shore D Ingredient freeness wire insulation lead-free, cadmium-free, CFC-free, halogen-free, silicone-free Printing color of wire insulation white (isolation black) Amount stands (wire) 42 Diameter of single wires 0,15 mm Conductor crosssection (wire) 0,75 mm² Material conductor wire Stranded copper wire, bare Conductor type (wire) strand class 6 Traversing distance (C-track) 10 m @ 25 °C horizontal Nominal voltage AC max. 300 V Current load capacity (standard) to DIN VDE 0298-4 Current load capacity (standard) to DIN VDE 0298-4 Current load capacity (standard) to DIN VDE 0298-4 Current load capacity (standard) 25 kV @ 60 s Power frequency withstand voltage (wire - wire) 2,5 kV @ 60 s Power frequency withstand voltage (wire - wire) 2,5 kV @ 60 s Min. operating temperature (static) 40 °C Max. operating temperature (static) 40 °C Max. operating temperature (static) 80 °C 90 °C @ 10000 h Operation UV resistance DIN EN ISO 4892-2 A	Outer diameter insulation	1,85 mm
Ingredient freeness wire insulation lead-free, cadmium-free, CFC-free, halogen-free, silicone-free Printing color of wire insulation white (isolation black) Amount strands (wire) 42 Diameter of single wires 0,15 mm Conductor crosssection (wire) 0,75 mm² Material conductor wire Stranded copper wire, bare Conductor type (wire) strand class 6 Traversing distance (C-track) 10 m @ 25 °C horizontal Nominal voltage AC max. 300 V Current load capacity (standard) to DIN VDE 0298-4 Current load capacity (standard) to DIN VDE 0298-4 Current load capacity (standard) to DIN VDE 0298-4 Current load capacity (wire) 2,5 kV @ 60 s Power frequency withstand voltage (wire - yacket) 2,5 kV @ 60 s Power frequency withstand voltage (wire - yacket) 3,8 kV @ 60 s Min. operating temperature (fixed) 80 °C / 90 °C @ 10000 h Operation Operating temperature (min. (dynamic) -25 °C Operating temperature max. (dynamic) 80 °C / 90 °C @ 10000 h Operation UV resistance DIN EN ISC 4892-2 A Flame resistance Good, application-related testing Oil resistance DIN EN ISC 4892-2 hu L 1581 § 1090 chemical resistance Good, application-related testing Din EN ISC 4892-2 hu L 1581 § 1090 Chemical resistance DIN EN ISC 4892-2 hu L 1581 § 1090 Chemical resistance Good, application-related testing Din EN ISC 4892-2 hu L 1581 § 1090 Chemical resistance DIN EN ISC 4892-2 hu L 1581 § 1090 Chemical resistance DIN EN ISC 4892-2 hu L 1581 § 1090 Chemical resistance Good, application-related testing Din EN ISC 4892-2 hu L 1581 § 1090 Chemical resistance DIN EN ISC 4892-2 hu L 1581 § 1090 Chemical resistance DIN EN ISC 4892-2 hu L 1581 § 1090 Chemical resistance Good, application-related testing Din EN ISC 4892-2 hu L 1581 § 1090 Chemical resistance DIN EN ISC 4892-2 hu L 1581 § 1090 Chemical resistance Second application-related testing Din EN ISC 4892-2 hu L 1581 § 1090 Chemical resistance DIN EN ISC 4892-2 hu L 1581 § 1090 Chemical resistance DIN EN ISC 4892-2 hu L 1581 § 1090 Chemical resistance Second Application-related testing Din EN ISC 4892-2 hu L 1581 § 10	Outer diameter tolerance core insulation	± 5 %
Printing color of wire insulation white (isolation black) Amount strands (wire) 42 Diameter of single wires 0,15 mm Conductor crosssection (wire) 0,75 mm² Material conductor wire Stranded copper wire, bare Conductor type (wire) strand class 6 Traversing distance (C-track) 10 m@ 25 °C horizontal Nominal vollage AC max. 300 V Current load capacity (standard) to DIN VDE 0298-4 Current load capacity (standard) to DIN VDE 0298-4 Current load capacity wire wire 9,6 A Electrical resistance line constant wire 26 Ω/km @ 20 °C AC withstand voltage (wire - wire) 2,5 kV @ 60 s Power frequency withstand voltage (wire - wire) 2,5 kV @ 60 s Min. operating temperature (static) 40 °C Max. operating temperature (static) 40 °C Max. operating temperature (fixed) 80 °C / 90 °C @ 10000 h Operation Operating temperature max. (dynamic) 25 °C UV resistance DIN EN ISO 4892-2 A Flame resistance Good, application-related testing Gasoline resistance Good, ap	Shore hardness wire insulation	70 ± 5 Shore D
Amount strands (wire) 42 Diameter of single wires 0.15 mm Conductor crosssection (wire) 0.75 mm² Material conductor wire Stranded copper wire, bare Conductor type (wire) strand class 6 Traversing distance (C-track) 10 m @ 25 °C horizontal Nominal voltage AC max. 300 V Current load capacity (standard) to DIN VDE 0298-4 Current load capacity min. wire 9,6 A Electrical resistance line constant wire 26 Ω/km @ 20 °C AC withstand voltage (wire - wire) 2,5 kV @ 60 s Power frequency withstand voltage (wire - jacket) 2,5 kV @ 60 s Min. operating temperature (fixed) 80 °C / 90 °C @ 10000 h Operation Operating temperature (fixed) 80 °C / 90 °C @ 10000 h Operation UV resistance DIN EN ISO 4892-2 A Flame resistance UL 1581 § 1100 FT2 IEC 60332-2-2 UL 1581 § 1090 chemical resistance Good, application-related testing Gasoline resistance Good, application-related testing Oil resistance DIN EN 60811-404 Good, application-related testing Bending radius (fixed) 5 x Outer diameter	Ingredient freeness wire insulation	lead-free, cadmium-free, CFC-free, halogen-free, silicone-free
Diameter of single wires 0.15 mm Conductor crosssection (wire) 0.75 mm² Material conductor wire Stranded copper wire, bare Conductor type (wire) strand class 6 Traversing distance (C-track) 10 m @ 25 °C horizontal Nominal voltage AC max. 300 V Current load capacity (standard) to DIN VDE 0298-4 Current load capacity min. wire 9.6 A Electrical resistance line constant wire 26 Q/km @ 20 °C AC withstand voltage (wire - wire) 2.5 kV @ 60 s Power frequency withstand voltage (wire - wire) 2.5 kV @ 60 s Min. operating temperature (static) -40 °C Max. operating temperature (static) -40 °C Max. operating temperature (static) 80 °C / 90 °C @ 10000 h Operation Operating temperature min. (dynamic) -25 °C Operating temperature max. (dynamic) 80 °C / 90 °C @ 10000 h Operation UV resistance DIN EN ISO 4892-2 A Flame resistance UL 1581 § 110 FT IEC 60332-2-2 UL 1581 § 1090 chemical resistance Good, application-related testing Gasoline resistance Good, application-related testing	Printing color of wire insulation	white (isolation black)
Conductor crosssection (wire) 0,75 mm² Material conductor wire Stranded copper wire, bare Conductor type (wire) strand class 6 Traversing distance (C-track) 10 m @ 25 °C horizontal Nominal voltage AC max. 300 V Current load capacity (standard) to DIN VDE 0298-4 Current load capacity min. wire 9.6 A Electrical resistance line constant wire 26 Ω/km @ 20 °C AC withstand voltage (wire - wire) 2.5 kV @ 60 s Power frequency withstand voltage (wire - iacket) 2.5 kV @ 60 s Min. operating temperature (static) -40 °C Max. operating temperature (fixed) 80 °C / 90 °C @ 10000 h Operation Operating temperature min. (dynamic) -25 °C Operating temperature max. (dynamic) -25 °C U1 v resistance DIN EN ISO 4892-2 A Flame resistance U1 1581 § 1100 FT2 IEC 60332-2-2 UL 1581 § 1090 chemical resistance Good, application-related testing Gasoline resistance Good, application-related testing Oil resistance DIN EN 60811-404 Good, application-related testing Bending radius (fixed) 5 x Outer diameter <td>Amount strands (wire)</td> <td>42</td>	Amount strands (wire)	42
Material conductor wire Stranded copper wire, bare Conductor type (wire) strand class 6 Traversing distance (C-track) 10 m @ 25 °C horizontal Nominal voltage AC max. 300 V Current load capacity (standard) to DIN VDE 0298-4 Current load capacity min. wire 9,6 A Electrical resistance line constant wire 26 Ω/km @ 20 °C AC withstand voltage (wire - wire) 2,5 kV @ 60 s Power frequency withstand voltage (wire - iacket) 40 °C Max. operating temperature (static) -40 °C Max. operating temperature (fixed) 80 °C / 90 °C @ 10000 h Operation Operating temperature max. (dynamic) -25 °C Operating temperature max. (dynamic) 80 °C / 90 °C @ 10000 h Operation UV resistance DIN EN ISO 4892-2 A Flame resistance UL 1581 § 1100 FT2 IEC 60332-2-2 UL 1581 § 1090 chemical resistance Good, application-related testing Gasoline resistance DIN EN 68811-404 Good, application-related testing Bending radius (fixed) 5 × Outer diameter Bending radius (fixed) 5 × Outer diameter Travel speed (C-track) 10 Mio. @ 25 °C No. of torsion cycles ± 180 °/m	Diameter of single wires	0,15 mm
Conductor type (wire) strand class 6 Traversing distance (C-track) 10 m @ 25 °C horizontal Nominal voltage AC max. 300 V Current load capacity (standard) to DIN VDE 0298-4 Current load capacity min. wire 9,6 A Electrical resistance line constant wire 26 Ω/km @ 20 °C AC withstand voltage (wire - wire) 2,5 kV @ 60 s Power frequency withstand voltage (wire - jacket) 2,5 kV @ 60 s Min. operating temperature (static) -40 °C Max. operating temperature (static) 80 °C / 90 °C @ 10000 h Operation Operating temperature min. (dynamic) 25 °C Operating temperature max. (dynamic) 26 °C @ 10000 h Operation UV resistance DIN EN ISO 4892-2 A Flame resistance UL 1581 § 1100 FT2 IEC 60332-2-2 UL 1581 § 1990 chemical resistance Good, application-related testing Gasoline resistance Good, application-related testing Oil resistance DIN EN 60811-404 Good, application-related testing Bending radius (fixed) 5 × Outer diameter Bending radius (dynamic) 10 × Outer diameter Travel speed (C-track) 10 Mio.	Conductor crosssection (wire)	0,75 mm ²
Traversing distance (C-track) 10 m @ 25 °C horizontal Nominal voltage AC max. 300 V Current load capacity (standard) to DIN VDE 0298-4 Current load capacity min. wire 9,6 A Electrical resistance line constant wire 26 Ω/km @ 20 °C AC withstand voltage (wire - wire) 2,5 kV @ 60 s Power frequency withstand voltage (wire - ack of the constant wire) 2,5 kV @ 60 s Min. operating temperature (static) -40 °C Max. operating temperature (fixed) 80 °C / 90 °C @ 10000 h Operation Operating temperature min. (dynamic) -25 °C Operating temperature max. (dynamic) 80 °C / 90 °C @ 10000 h Operation UV resistance DIN EN ISO 4892-2 A Flame resistance UL 1581 § 1100 FT2 IEC 60332-2-2 UL 1581 § 1090 chemical resistance Good, application-related testing Oil resistance DIN EN 60811-404 Good, application-related testing Bending radius (fixed) 5 x Outer diameter Travel speed (C-track) 10 Mio. @ 25 °C No. of torsion cycles ± 180 °/m	Material conductor wire	Stranded copper wire, bare
Nominal voltage AC max. 300 V Current load capacity (standard) to DIN VDE 0298-4 Current load capacity min. wire 9,6 A Electrical resistance line constant wire 26 Ω/km @ 20 °C AC withstand voltage (wire - wire) 2,5 kV @ 60 s Power frequency withstand voltage (wire - ack to go with the properties of	Conductor type (wire)	strand class 6
Current load capacity (standard) to DIN VDE 0298-4 Current load capacity min. wire 9,6 A Electrical resistance line constant wire 26 Ω/km @ 20 °C AC withstand voltage (wire - wire) 2,5 kV @ 60 s Power frequency withstand voltage (wire - acket) Acket (static) -40 °C Max. operating temperature (static) -40 °C Max. operating temperature (fixed) 80 °C / 90 °C @ 10000 h Operation Operating temperature min. (dynamic) -25 °C Operating temperature max. (dynamic) 80 °C / 90 °C @ 10000 h Operation UV resistance DIN EN ISO 4892-2 A Flame resistance UL 1581 § 1100 FT2 IEC 60332-2-2 UL 1581 § 1090 chemical resistance Good, application-related testing Gasoline resistance DIN EN 60811-404 Good, application-related testing Oil resistance DIN EN 60811-404 Good, application-related testing Bending radius (fixed) 5 × Outer diameter Travel speed (C-track) 10 Mio. @ 25 °C No. of torsion cycles ± 180 °/m	Traversing distance (C-track)	10 m @ 25 °C horizontal
Current load capacity min. wire 9,6 A Electrical resistance line constant wire 26 Ω/km @ 20 °C AC withstand voltage (wire - wire) 2,5 kV @ 60 s Power frequency withstand voltage (wire - jacket) 2,5 kV @ 60 s Min. operating temperature (static) -40 °C Max. operating temperature (fixed) 80 °C / 90 °C @ 10000 h Operation Operating temperature min. (dynamic) -25 °C Operating temperature max. (dynamic) 80 °C / 90 °C @ 10000 h Operation UV resistance DIN EN ISO 4892-2 A Flame resistance UL 1581 § 1100 FT2 IEC 60332-2-2 UL 1581 § 1090 chemical resistance Good, application-related testing Gasoline resistance Good, application-related testing Oil resistance DIN EN 60811-404 Good, application-related testing Bending radius (fixed) 5 x Outer diameter Bending radius (dynamic) 10 x Outer diameter Travel speed (C-track) 10 Mio. @ 25 °C No. of torsion cycles 2 Mio. Torsion stress ± 180 °/m	Nominal voltage AC max.	300 V
Electrical resistance line constant wire AC withstand voltage (wire - wire) 2,5 kV @ 60 s Power frequency withstand voltage (wire - jacket) Min. operating temperature (static) A0 °C Max. operating temperature (fixed) Operating temperature min. (dynamic) Operating temperature min. (dynamic) Operating temperature max. (dynamic) UV resistance DIN EN ISO 4892-2 A Flame resistance UL 1581 § 1100 FT2 IEC 60332-2-2 UL 1581 § 1090 chemical resistance Good, application-related testing Gasoline resistance Oil resistance DIN EN 60811-404 Good, application-related testing Bending radius (fixed) 5 x Outer diameter Din Win. @ 25 °C Over diameter Travel speed (C-track) No. of torsion cycles ± 180 °/m	Current load capacity (standard)	to DIN VDE 0298-4
AC withstand voltage (wire - wire) 2,5 kV @ 60 s Power frequency withstand voltage (wire - jacket) Min. operating temperature (static) 40 °C Max. operating temperature (fixed) 80 °C / 90 °C @ 10000 h Operation Operating temperature min. (dynamic) -25 °C Operating temperature max. (dynamic) 80 °C / 90 °C @ 10000 h Operation UV resistance DIN EN ISO 4892-2 A Flame resistance UL 1581 § 1100 FT2 IEC 60332-2-2 UL 1581 § 1090 chemical resistance Good, application-related testing Gasoline resistance Oil resistance DIN EN 60811-404 Good, application-related testing Bending radius (fixed) 5 x Outer diameter Bending radius (dynamic) 10 x Outer diameter Travel speed (C-track) No. of torsion cycles ± 180 °/m	Current load capacity min. wire	9,6 A
Power frequency withstand voltage (wire - jacket) Min. operating temperature (static) A0 °C Max. operating temperature (fixed) Operating temperature min. (dynamic) Operating temperature min. (dynamic) Operating temperature max. (dynamic) Oli EN ISO 4892-2 A Flame resistance UL 1581 § 1100 FT2 IEC 60332-2-2 UL 1581 § 1090 chemical resistance Good, application-related testing Gasoline resistance Oil resistance DIN EN 60811-404 Good, application-related testing Bending radius (fixed) 5 x Outer diameter Bending radius (dynamic) 10 x Outer diameter Travel speed (C-track) 10 Mio. @ 25 °C No. of torsion cycles ± 180 °/m	Electrical resistance line constant wire	26 Ω/km @ 20 °C
Action A	AC withstand voltage (wire - wire)	2,5 kV @ 60 s
Max. operating temperature (fixed) Operating temperature min. (dynamic) -25 °C Operating temperature max. (dynamic) 80 °C / 90 °C @ 10000 h Operation UV resistance DIN EN ISO 4892-2 A Flame resistance UL 1581 § 1100 FT2 IEC 60332-2-2 UL 1581 § 1090 chemical resistance Good, application-related testing Gasoline resistance Good, application-related testing Oil resistance DIN EN 60811-404 Good, application-related testing Bending radius (fixed) 5 x Outer diameter Bending radius (dynamic) 10 x Outer diameter Travel speed (C-track) 10 Mio. @ 25 °C No. of torsion cycles ± 180 °/m	Power frequency withstand voltage (wire - jacket)	2,5 kV @ 60 s
Operating temperature min. (dynamic) Operating temperature max. (dynamic) 80 °C / 90 °C @ 10000 h Operation UV resistance DIN EN ISO 4892-2 A Flame resistance UL 1581 § 1100 FT2 IEC 60332-2-2 UL 1581 § 1090 chemical resistance Good, application-related testing Gasoline resistance Oil resistance DIN EN 60811-404 Good, application-related testing Bending radius (fixed) 5 x Outer diameter Bending radius (dynamic) 10 x Outer diameter Travel speed (C-track) No. of torsion cycles ± 180 °/m	Min. operating temperature (static)	-40 °C
Operating temperature max. (dynamic) 80 °C / 90 °C @ 10000 h Operation UV resistance DIN EN ISO 4892-2 A Flame resistance UL 1581 § 1100 FT2 IEC 60332-2-2 UL 1581 § 1090 chemical resistance Good, application-related testing Gasoline resistance Good, application-related testing Oil resistance DIN EN 60811-404 Good, application-related testing Bending radius (fixed) 5 x Outer diameter Bending radius (dynamic) 10 x Outer diameter Travel speed (C-track) 10 Mio. @ 25 °C No. of torsion cycles ± 180 °/m	Max. operating temperature (fixed)	80 °C / 90 °C @ 10000 h Operation
UV resistance DIN EN ISO 4892-2 A Flame resistance UL 1581 § 1100 FT2 IEC 60332-2-2 UL 1581 § 1090 chemical resistance Good, application-related testing Gasoline resistance Good, application-related testing Oil resistance DIN EN 60811-404 Good, application-related testing Bending radius (fixed) 5 x Outer diameter Bending radius (dynamic) 10 x Outer diameter Travel speed (C-track) 10 Mio. @ 25 °C No. of torsion cycles 2 Mio. Torsion stress ± 180 °/m	Operating temperature min. (dynamic)	-25 °C
Flame resistance UL 1581 § 1100 FT2 IEC 60332-2-2 UL 1581 § 1090 chemical resistance Good, application-related testing Gasoline resistance Good, application-related testing Oil resistance DIN EN 60811-404 Good, application-related testing Bending radius (fixed) 5 x Outer diameter Bending radius (dynamic) 10 x Outer diameter Travel speed (C-track) 10 Mio. @ 25 °C No. of torsion cycles 2 Mio. Torsion stress ± 180 °/m	Operating temperature max. (dynamic)	80 °C / 90 °C @ 10000 h Operation
chemical resistance Good, application-related testing Gasoline resistance Good, application-related testing Oil resistance DIN EN 60811-404 Good, application-related testing Bending radius (fixed) 5 x Outer diameter Bending radius (dynamic) 10 x Outer diameter Travel speed (C-track) 10 Mio. @ 25 °C No. of torsion cycles 2 Mio. Torsion stress ± 180 °/m	UV resistance	DIN EN ISO 4892-2 A
Gasoline resistance Good, application-related testing Oil resistance DIN EN 60811-404 Good, application-related testing Bending radius (fixed) 5 x Outer diameter Bending radius (dynamic) 10 x Outer diameter Travel speed (C-track) 10 Mio. @ 25 °C No. of torsion cycles 2 Mio. Torsion stress ± 180 °/m	Flame resistance	UL 1581 § 1100 FT2 IEC 60332-2-2 UL 1581 § 1090
Oil resistance DIN EN 60811-404 Good, application-related testing Bending radius (fixed) 5 x Outer diameter Bending radius (dynamic) 10 x Outer diameter Travel speed (C-track) 10 Mio. @ 25 °C No. of torsion cycles 2 Mio. Torsion stress ± 180 °/m	chemical resistance	Good, application-related testing
Bending radius (fixed) 5 x Outer diameter Bending radius (dynamic) 10 x Outer diameter Travel speed (C-track) 10 Mio. @ 25 °C No. of torsion cycles 2 Mio. Torsion stress ± 180 °/m	Gasoline resistance	Good, application-related testing
Bending radius (dynamic) 10 x Outer diameter Travel speed (C-track) 10 Mio. @ 25 °C No. of torsion cycles 2 Mio. Torsion stress ± 180 °/m	Oil resistance	DIN EN 60811-404 Good, application-related testing
Travel speed (C-track) 10 Mio. @ 25 °C No. of torsion cycles 2 Mio. Torsion stress ± 180 °/m	Bending radius (fixed)	5 x Outer diameter
No. of torsion cycles 2 Mio. Torsion stress ± 180 °/m	Bending radius (dynamic)	10 x Outer diameter
Torsion stress ± 180 °/m	Travel speed (C-track)	10 Mio. @ 25 °C
	No. of torsion cycles	2 Mio.
Torsion speed 35 cycles/min	Torsion stress	± 180 °/m
	Torsion speed	35 cycles/min