

stay connected

## RJ45 male 0° / RJ45 male 0° shielded

FRNC/LS0H 4x2xAWG27 shielded bu UL 20m

**Ethernet CAT6A** Male straight - male straight RJ45 - RJ45, 8-pole shielded with cable sleeves


Further cable lengths on request.

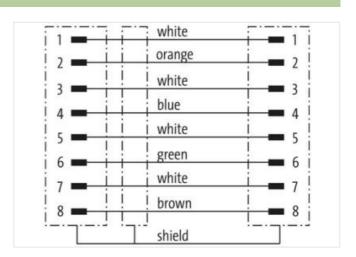
Plastic housings with good resistance against chemicals and oils.

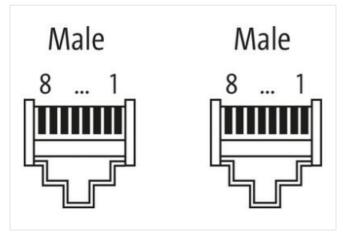
The resistance to aggressive media should be individually tested for your application. Further details on request.

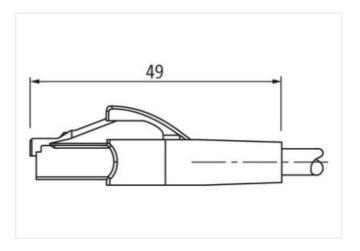
## **Link to Product**

## Illustration









Product may differ from Image









Cable length

20 m

Side 1



stay connected

| Mounting method                          | inserted  |
|--|---|
| Side 2                                   |   |
| Mounting method                          | inserted  |
| Commercial data                          |   |
| ECLASS-6.0                               | 27061801  |
| ECLASS-6.1                               | 27060307  |
| ECLASS-7.0                               | 27060307  |
| ECLASS-8.0                               | 27060307  |
| ECLASS-9.0                               | 27060307  |
| ECLASS-10.1                              | 27060307  |
| ECLASS-11.1                              | 27060307  |
| ECLASS-12.0                              | 27060307  |
| ETIM-5.0                                 | EC002599  |
| customs tariff number                    | 85444210  |
| GTIN                                     | 4048879608039   |
| Packaging unit                           | 1   |
| Electrical data   Supply                 |   |
| Operating voltage DC max.                | 60 V  |
| Operating voltage DC max. (UL-listed)    | 25 V  |
| Current operating per contact max.       | 1,5 A   |
| Industrial communication                 |   |
| Transfer parameters                      | CAT6A   |
| Device protection   Electrical           |   |
| Degree of protection (EN IEC 60529)      | IP20  |
| Pollution Degree                         | 3   |
| Rated surge voltage                      | 1 kV  |
| Material group (IEC 60664-1)             |   |
| Mechanical data                          |   |
| Contour for corrugated hose              | without   |
| Mechanical data   Material data          |   |
| Material housing                         | PUR   |
| Locking material                         | PA  |
| Mechanical data   Mounting data          |   |
| Looking techniques                       | Snap-in connector   |
| <u> </u>                                 | onap in connector   |
| Environmental characteristics   Climatic | 0.00  |
| Operating temperature min.               | -25 °C  |
| Operating temperature max.               | 85 °C   |
| Additional condition temperature range   | depending on cable quality  |
| Important installation notes             |   |
| Note on strain relief                    | Protect the connectors by suitable measures from mechanical loads, e.g. by the usage of cable ties.   |
| Note on bending radius                   | <b>Attention:</b> Observe the permissible bending radii when laying cables, as the IP protection class can be endangered by excessive bending forces. |
| Installation   Cable                     |   |
| Cable identification                     | 878   |
| Jacket Color                             | blue  |
| Amount stranding                         | 4   |
| Stranding                                | 2 wires twisted   |
| Amount stranding (type 2)                | 1   |
| Stranding (type 2)                       | 4 Stranded joints twisted   |
| Cable shielding (type)                   | copper braiding, bare   |

The information in this Product-PDF has been compiled with the utmost care. Liability for the correctness completeness and topicality of the information is restricted to gross negligence. Version: 2024-05-19



| wire arrangement                     | white, blue, white, orange, white, green, white, brown |
|--------------------------------------|--|
| Material jacket                      | FRNC   |
| Outer-diameter (jacket)              | 6 mm   |
| Tolerance outer diameter (sheath)    | ± 5 %  |
| Material wire insulation             | FRNC   |
| Amount wires                         | 8  |
| Amount strands (wire)                | 7  |
| Diameter of single wires             | 27 AWG   |
| Conductor crosssection (wire)        | 27 AWG   |
| Material conductor wire              | Stranded copper wire, bare                             |
| Min. operating temperature (static)  | -20 °C   |
| Max. operating temperature (fixed)   | 60 °C  |
| Operating temperature min. (dynamic) | 0 °C   |
| Operating temperature max. (dynamic) | 50 °C  |
| Flame resistance                     | UL 1581 § 1090   IEC 60332-2-2   UL 1581 § 1100 FT2    |
| chemical resistance                  | Good, application-related testing                      |
| Gasoline resistance                  | Good, application-related testing                      |
| Oil resistance                       | Good, application-related testing   DIN EN 60811-404   |
| Bending radius (dynamic)             | 5 x Outer diameter                                     |