

Y-Distributor M8 male / M8 female 0° A-cod.

PUR 3x0.25 bk UL/CSA+drag ch. 0.6m

Y-connector M8 – M8, 3-pole Male straight – females straight

Art-No. 7005 - M8 Lite - (plastic hexagonal screw) on request

Plastic housings with good resistance against chemicals and oils.

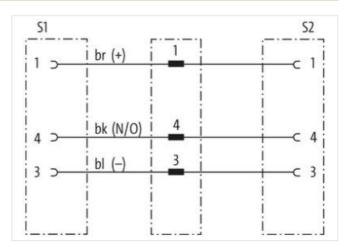
The resistance to aggressive media should be individually tested for your application. Further details on request.

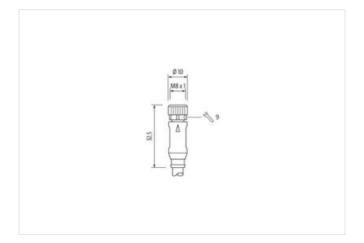
Further cable lengths on request.

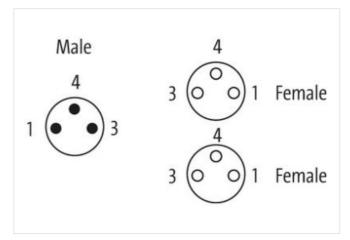
Link to Product

Illustration



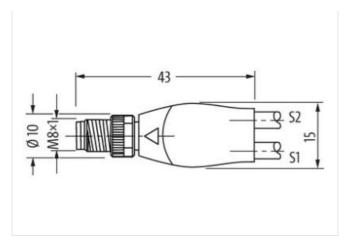








stay connected



Product may differ from Image



Cable length	0,6 m
Side 1	
Tightening torque	0,4 Nm
Family construction form	M8
Thread	M8 x 1
suitable for corrugated tube (internal Ø)	6,5 mm
Width across flats	SW9
Side 2	
Tightening torque	0,4 Nm
Thread	M8 x 1
Commercial data	
ECLASS-6.0	27279218
ECLASS-6.1	27279218
ECLASS-7.0	27279218
ECLASS-8.0	27279218
ECLASS-9.0	27060313
ECLASS-10.1	27060313
ECLASS-11.1	27060313
ECLASS-12.0	27060313
ETIM-5.0	EC001855
customs tariff number	85444290
GTIN	4048879651509
Packaging unit	1
Electrical data Supply	
Operating voltage AC max.	50 V
Operating voltage DC max.	60 V
Operating voltage AC (UL-listed)	30 V
Operating voltage DC (UL-listed)	30 V
Current operating per contact max.	4 A
Device protection Electrical	
Degree of protection (EN IEC 60529)	IP65, IP67, IP68, IP66K
	-



stay connected

Pollution Degree 3 Instead surge voltage 1,5 kV Millerial group (IC 000641) 1 Mechanical data Material data Mechanical data Material data Codariay florking my my inches plaied Lodding screw coating my inches plaied Lodding screw coating model plaied Millerial gasket Material data Codariay florking salest PKM Millerial gasket PKM Mounting method Discourage PUR Mounting method Pu	Additional condition protection degree	inserted earlying
Reded surp voltage Material group (EC 8084-1) Material group (EC 8084-1) Material propor (EC 8084-1) Machanical data (Material Cata) Machanical data (Material Cata) Material position PUH Material gasket PKM Material position Material position Material position Material position PUH Material gasket Mounting method Insolved (Shaking protection Environmental characteristics Climatic Deparating temperature min. Operating temperature min. Operating temperature min. Operating temperature may. Additional condition temperature may. Motion on strain retiel Protect the commedices by sulfable measures from mechanical boads, e.g., by the usage of cable lites. Note on strain retiel Protect the commedices by sulfable measures from mechanical boads, e.g., by the usage of cable lites. Note on strain retiel Note on strain retiel Note on strain retiel Solo Cable five of certification Cable department of the commedices by sulfable measures from mechanical boads, e.g., by the usage of cable lites. Note on strain retiel DIN EN 61076-2-114 (M8) Treduct standard DIN EN 61076-2-114 (M8) Solo Cable five of certification Cable five of certification Solo Cable five of certification Cable five of certification Solo Cable five of certification Cable five of certification Solo Cable five of certification Solo Cable five of certification Cable five of certification Five of certification Solo Cable five of certification Cable five of certification Solo C	Additional condition protection degree	inserted, screwed
Mechanical data FKM Mechanical data Membra Georgia Membra Membr		
Mechanical data Material data rickel plated Coeling screw ceating rickel plated Material pasket FKM Material pasket PKM Material possibility Zinc dio casting Locking mul material Zinc dio casting Locking mul material With Material Audition (Spanish) Mechanical data Munting data With Mechanical data Munting data Environmental characteristics Climate Commental properties Climate Operating remperature max 85 °C Additional condition temperature may depending on cable quality Important installation notes Important installation notes Note on strain relief Protect the connectors by suitable measures from mechanical loads, e.g. by the usage of cable ites. Note on bending radius Attention: Observe the permissible bounding radii when laying cables, as the IP protection class can be endangered by excessive bending forces. Conformity Product standard DIN EN 61076-2-114 (M8) Installation Cable Attention: Observe the permissible bounding radii when laying cables, as the IP protection class can be endangered by excessive bending forces. Cable identification Cable Cab		1,5 KV
Coating flooking nut. Looking acrew coating nikel plated Material pasket PRAM Material pasket Dooking material scew Bases Mechanical data Mounting data Machina Mounting method Looking nut meterial Looking material scew Bases Mechanical data Mounting data Machina Mounting method Inserted, screwed, Shaking protection Environmental characteristics Climatic Operating temperature max. 85 °C Additional control temperature max. 86 °C Additional control temperature max. 87 °C Additional control temperature max. 88 °C Additional control temperature max. 89 °C Control temp	,	
Locking screw coating nickel plated Material pasked FMA Material pasked PMA Material pasked PMA Material pasked PMA Material pasked PMA Material position of the pasked PMA Material position	Mechanical data Material data	
Meneral passet FKM Material Nousing PUR Locking nut material Zinc de-casting Locking material screw Brass Mounting material screw Inserted, screwed, Shaking protection Environmental characteristics Climatic Compening (improvature max. Se *C *C *Coperating (improvature max. 85 *C *C *Coperating (improvature max. Additional condition temperature range depending on cable quality Important installation notes Month on strain role! Note on strain role! Protect the connectors by suitable measures from mechanical loads, e.g. by the usage of cable ites. Note on bending radius Attention: Observe the permissible bending radii when laying cables, as the IP protection class can be endangered by excessive bending forces. Conformity Test and and the protection of the permissible bending radii when laying cables, as the IP protection class can be endangered by excessive bending forces. Cable identification 690 Cable identification	Coating locking nut	nickel plated
Meteral housing PUR Locking nut maxerial Zinc die-caeting Locking nut maxerial Zinc die-caeting Locking mathematic serve Brass Mechanical data Mounting data Mounting method inserted, screwed, Shaking protection Environmental characteristics Climatic Poperating temperature min. Operating temperature max. 85 °C Operating temperature max. 85 °C Additional condition temperature range depending on cable quality Important insellation notes Note on train relief Note on bending radius Attention: Cheerve the permissible bending radii when laying cables, as the IP protection class can be endangered by excessive bending forces. Conformity Product standard DIN EN 61076 2-114 (M8) Installation Cable Cable identification 68 Cable identification 63 Jacket Color Data Da	Locking screw coating	nickel plated
Locking nut material screw Brass Mechanical data Munting data Mechanical data Munting data Mechanical data Munting data Munting method inserted, screwed, Shaking protection Environmental characteristics Climatic Operating temperature main. 25 ° C Operating temperature max. 85 ° C Additional condition temperature range depending on cable quality Important Installation notes Note on stain relief Protect the connectors by suitable measures from mechanical loads, e.g. by the usage of cable ties. Attention: Observe the permissable bending radii when laying cables, as the IP protection class can be ordangered by excessive bending forces. Conformity Product standard DIN En 61076-2-114 (M8) Installation (Cable Cable identification 6 830 Cable Type 3 3 alacket Color black Type of Certificate cURus Amount stranding 1 Stranding 3 wires twisted wire arrangement brown, black, blue Cable weight 26,4 gm Material jacket PUR Shore hardness jacket 9 PUR Shore hardness wire insulation 1,25 mm Outer diameter (scheath) 1,5 % hore Dutter diameter (scheath) 1,5 % hore Dutter diameter (scheath) 1,25 mm Outer diameter insulation 1,25 mm Outer diameter insulation 1,25 mm Outer diameter (scheath) 2,25 Shore D Ingredient fechers wire insulation 1,25 mm Outer diameter insulation 1,25 mm Outer diameter (scheath) 1,25 mm Outer diameter (scheath) 1,25 mm Outer diameter (scheath) 1,0 mm Conductor orossection (wire) 2,25 MmP Material journel of conductor wire 5 stranded copper wire, bare Conductor orossection (wire) 2,25 MmP Material journel (scheach) 1,0 mm Conductor orossection (wire) 1,0 25 MmP Material journel (scheach) 1,0 mm 25 ° C) (horizontal) Normal voltage AC max. 300 V	Material gasket	FKM
Locking material screw Mechanical data Mounting date Mounting method inserted, screwed, Shaking protection Environmental characteristics Climatic Operating temperature min. 25 °C Additional condition temperature range depending on cable quality Important installation notes Note on strain relief Protect the connectors by suitable measures from mechanical loads, e.g. by the usage of cable ties. Attention: Observe the permissible bending radii when laying cables, as the IP protection class can be endangered by excessive bending forces. Contornity Product standard DIN EN 61076-2-114 (M8) Installation Cable Cable identification 530 Cable weight 54,4 g/m Material packet 54,4 g/m Material packet 54,4 g/m Material packet 54,4 g/m Material packet 54,5 g/m Material packet 54,5 g/m Material wire insulation 54,5 g/m Material wire insulation 70 ± 5 Shore A Outer diameter (sheath) 5,5 g/m Material wire insulation 1,25 mm Outer diameter insulation 1,25 mm Outer diameter insulation 70 ± 5 Shore D Ingredient federases wire insulation 50,25 mm² Conductor precises wire insulation 50,25 mm² Conductor precises wire insulation 60,25 mm² Conductor precises wire insulation 60,000 miles wire 60,000 miles 60,000 miles 60,000 miles 60,000 miles	Material housing	PUR
Mounting method inserted, screwed, Shaking protection Environmental characteristics Climatic Operating temperature min. 25 °C Cperating temperature max. 85 °C Additional condition temperature range depending on cable quality Important installation notes Note on strain relief Protect the connectors by suitable measures from mechanical loads, e.g., by the usage of cable ties. Attention: Observe the permissible bending radii when laying cables, as the IP protection class can be endangered by excessive bending forces. Conformity Product standard DIN EN 61076-2-114 (M8) Installation Cable Cable identification 630 Cable Type 3 3 Jacket Color Discover Discove	Locking nut material	Zinc die-casting
Mounting method inserted, screwed, Shaking protection Environmental characteristics Climatic Operating temperature min. 95°C Additional condition temperature range depending on cable quality important installation notes Note on strain relief Protect the connectors by suitable measures from mechanical loads, e.g., by the usage of cable ties. Attention: Observe the permissible bending radiu when laying cables, as the IP protection class can be endangered by excessive bending forces. Conformity Product standard DIN EN 61076-2-114 (M8) Installation Cable Cable identification 630 Cable identification 630 Cable identification 1 Stranding 3 a service of certificate CURus Anount stranding 1 Stranding 3 wires twisted wire arrangement brown, black, bue Cable weight 28.4 gm Material jacket PUR Shore hardness jacket PUR Shore hardness jacket 90 ± 5 Shore A Freedom from ingredients (jacker) 4.1 mm Tolerance outer diameter (sheatin) 2.5 mm Outer diameter (sheatin) 70 ± 5 Shore D Ingredient feeness wire insulation 70 ± 5 Shore D Ingredient feeness wire insulation 70 ± 5 Shore D Ingredient freeness wire insulation 92 5 mm² Conductor byse (wire) 5 mm² Conductor type (standard) 10 m @ 25° (Indizontal Normal voltage AC max. Current load capacity (standard) 10 D IN VDE 0288-4	Locking material screw	Brass
Environmental characteristics Climatic Operating temperature max. 85 °C Additional condition temperature may. 458 °C Note on bending radius Protect the connectors by suitable measures from mechanical loads, e.g. by the usage of cable ties. 44tention: Observe the permissible bending radii when laying cables, as the IP protection class can be endangered by excessive bending forces. Conformity Product standard DIN EN 61076-2-114 (M8) Installation Cable Cable indentification 639 Cable indentification 639 Cable indentification 643 Cable indentification 643 Cable indentification 644 Cable indentification 645 Cable indentification 645 Cable weight 15 Stranding 1 1 Stranding 3 wires twisted 15 Wire arrangement 645 brown, black, blue 645 Cable weight 26,4 g/m Material glocket 9UR Cuter-diameter (lacket) 4.1 mm Tolerance outer diameter (scheath) 1.55 mm Outer diameter (scheath) 1.55 mm Outer diameter (scheath) 70 · 5 Shore D Ingredient feness wire insulation 70 · 5 Shore D Ingredient feness wire insulation 70 · 5 Shore D Ingredient feness wire insulation 70 · 5 Shore D Ingredient feness wire insulation 70 · 5 Shore D Ingredient feness wire insulation 70 · 5 Shore D Ingredient feness wire insulation 70 · 5 Shore D Ingredient feness wire insulation 70 · 5 Shore D Ingredient feness wire insulation 70 · 5 Shore D Ingredient feness wire insulation 70 · 5 Shore D Ingredient feness wire insulation 70 · 5 Shore D Ingredient feness wire insulation 70 · 5 Shore D Ingredient feness wire insulation 70 · 5 Shore D Ingredient feness wire insulation 70 ·	Mechanical data Mounting data	
Operating temperature min. -25 °C Operating temperature max. 85 °C Additional condition temperature range depending on cable quality Important installation notes Note on strain relief Protect the connectors by suitable measures from mechanical loads, e.g. by the usage of cable ites. Note on bending radius Attention: Observe the permissible bending radii when laying cables, as the IP protection class can be endangered by excessive bending forces. Conformity DIN EN 61076-2-114 (M8) Product standard DIN EN 61076-2-114 (M8) Installation Cable Standard Cable identification 680 Cable Type 3 Jacket Color black Type of Certificate cURUs Amount stranding 1 Stranding 3 wires twisted view arrangement brown, black, blue Cable weigth 26.4 g/m Material jacket PUR Freedom from ingredients (jacket) 19.5 Shore A Freedom from ingredients (jacket) 4,1 mm Outer diameter febrance core insulation 1,25 mm Outer diameter fo	Mounting method	inserted, screwed, Shaking protection
Operating temperature min. -25 °C Operating temperature max. 85 °C Additional condition temperature range depending on cable quality Important installation notes Note on strain relief Protect the connectors by suitable measures from mechanical loads, e.g. by the usage of cable ites. Note on bending radius Attention: Observe the permissible bending radii when laying cables, as the IP protection class can be endangered by excessive bending forces. Conformity DIN EN 61076-2-114 (M8) Product standard DIN EN 61076-2-114 (M8) Installation Cable Standard Cable identification 680 Cable Type 3 Jacket Color black Type of Certificate cURUs Amount stranding 1 Stranding 3 wires twisted view arrangement brown, black, blue Cable weigth 26.4 g/m Material jacket PUR Freedom from ingredients (jacket) 19.5 Shore A Freedom from ingredients (jacket) 4,1 mm Outer diameter febrance core insulation 1,25 mm Outer diameter fo	Environmental characteristics Climatic	
Operating temperature max. 85 °C Additional condition temperature range depending on cable quality Important Installation notes Note on strain reliet Protect the connectors by suitable measures from mechanical loads, e.g. by the usage of cable ties. Note on bending radius Attention: Observe the permissible bending radii when laying cables, as the IP protection class can be endangered by excessive bending forces. Conformity Product standard DIN EN 61076-2-114 (M8) Installation Cable Cable identification 630 Cable identification 630 Cable identification 640 Cable will be identificated 640 Cable weight 26,4 g/m Material jacket PUR Shore hardness jacket 90 ± 5 Shore A Freedom from ingredients (jacket) 14,1 mm Coler-diameter (jacket) 4,1 mm Coler-diameter (jacket) 4,5 mm Outer diameter (jacket) 4,5 mm Outer diameter insulation 70 ± 5 Shore D Ingredient freeness wire insulation 70 ± 5 Shore D Ingredient freeness wire insulation 1,25 mm Outer diameter tolerance core insulation 70 ± 5 Shore D Ingredient freeness wire insulation 1,25 mm Outer diameter of single wires 0,1 mm Conductor orosssection (wire) 32 Diameter of single wires 0,1 mm Conductor type (wire) 5tranded copper wire, bare Conductor type (wire) 5tranded copper wire, bare Conductor type (wire) 5tranded copper wire, bare Conductor type (wire) 5tranded capacity (standard) 10 IN VDE 0298.4		
Additional condition temperature range depending on cable quality Important installation notes Note on strain relief Protect the connectors by suitable measures from mechanical loads, e.g., by the usage of cable ties. Attention: Observe the permissible bending radii when laying cables, as the IP protection class can be endangered by excessive bending forces. Conformity Froduct standard DIN EN 61076-2-114 (M8) Installation Cable Cable identification 630 Cable Type 3 3 3 3 3 3 3 4 4 4 4 4 5 5 5 5 5 5 5 5 5 5		
Important installation notes Attention: Observe the permissible bending radii when laying cables, as the IP protection class can be endangered by excessive bending forces. Conformity Product standard DIN EN 61076-2-114 (M8) Installation Cable Cable identification 630 Cable identification 630 3 Cable (Olor) black 4 Type of Certificate cURus Amount stranding 1 Stranding 3 wires twisted wire arrangement brown, black, blue Cable weight 26,4 g/m Material jacket PUR Shore hardness jacket 90 ± 5 Shore A Freedom from ingredients (jacket) 4,1 mm Tollerance outer diameter (jacket) 4,1 mm Tollerance outer diameter (sheath) ± 5 % Material wire insulation 1,25 mm Outer diameter insulation 70 ± 5 Shore D Ingredient freeness wire insulation 70 ± 5 Shore D Outer diameter (sheath) 2 ± 5 Shore D Outer diameter (sheath) 5 5 % Shore hardness wire insulation 10 ± 5 Shore D </td <td></td> <td></td>		
Note on strain relief Protect the connectors by suitable measures from mechanical loads, e.g. by the usage of cable ties. Attention: Observe the permissible bending radii when laying cables, as the IP protection class can be endangered by excessive bending forces. Conformity Product standard DIN EN 61076-2-114 (M8) Installation Cable Cable identification 630 Cable identification 53 Jacket Color black Type of Certificate cURus Amount stranding 1 Stranding 3 wires twisted brown, black, blue Cable wight 26,4 g/m Material jacket PUR Shore hardness jacket 99 ± 5 Shore A Freedom from ingredients (jacket) 4,1 mm Tolerance outer diameter (jacket) 4,1 mm Tolerance outer diameter (jacket) 4,1 mm Tolerance outer diameter (sheath) ± 5 % Material wire insulation PP Amount wires 3 Outer diameter folerance core insulation 1,25 mm Outer diameter folerance core insulation 70 ± 5 Shore D Ingredient freeness wire insulation lead-free, cadmium-free, CFC-free, halogen-free, silicone-free Amount strands (wire) 32 Diameter of single wires 0,1 mm Conductor crosssection (wire) 32 Diameter of single wires 0,1 mm Conductor crosssection (wire) 52 Diameter of single wires 0,1 mm Conductor type (wire) strand class 6 Traversing distance (C-track) 10 m @ 25 °C Inorizontal Nominal votage AC max. 300 V Current load capacity (standard) to DIN VDE 0298-4		acponding on data quality
Note on bending radius Attention: Observe the permissible bending radii when laying cables, as the IP profection class can be endangered by excessive bending forces. DIN EN 61076-2-114 (M8) Installation Cable Cable identification 630 Cable Type 3 Jacket Color black Type of Certificate cURus Amount stranding 1 Stranding	important installation notes	
endangered by excessive bending forces. Conformity Product standard DIN EN 61076-2-114 (M8) Installation Cable Cable identification G80 Gabie Type 3 Jacket Color black Type of Certificate CIPus Amount stranding 1 Stranding 3 wires twisted brown, black, blue Cable weight 26, 4g/m Material jacket PUR Shore hardness jacket PUR Shore hardness jacket 90 ± 5 Shore A Freedom from ingredients (jacket) Duter-diameter (jacket) At mm Tolerance outer diameter (sheath) ± 5 % Material wire insulation PP Amount wires 3 Outer diameter insulation PP Amount wires 3 Outer diameter insulation 1,25 mm Outer diameter insulation PP Amount wires 3 Outer diameter insulation 70 ± 5 Shore D Ingredient freeness wire insulation 1,25 mm Outer diameter insulation 70 ± 5 Shore D Ingredient freeness wire insulation 1,25 mm Outer diameter insulation 70 ± 5 Shore D Ingredient freeness wire insulation 1,25 mm Outer diameter insulation 70 ± 5 Shore D Ingredient freeness wire insulation 1,25 mm Outer of single wires 0,1 mm Conductor crosssection (wire) 32 Diameter of single wires 0,1 mm Conductor crosssection (wire) 0,25 mm² Material conductor wire Stranded copper wire, bare Conductor type (wire) Stranded copper wire, bare Conductor (C-track) 10 m @ 25 °C horizontal Nominal voltage AC max. 300 V Gurrent load capacity (standard) to DIN VDE 0298-4	Note on strain relief	· · · · · · · · · · · · · · · · · · ·
Product standard DIN EN 61076-2-114 (M8) Installation Cable Cable identification 630 Cable Type 3 Jacket Color black Type of Certificate cURus Amount stranding 1 Stranding 3 wires twisted wire arrangement brown, black, blue Cable weight 26,4 g/m Material jacket PUR Shore hardness jacket 90 ± 5 Shore A Freedom from ingredients (jacket) lead-free, cadmium-free, CFC-free, halogen-free, silicone-free Outer-diameter (jacket) 4.1 mm Tolerance outer diameter (sheath) ± 5 % Material wire insulation PP Amount wires 3 Outer diameter tolerance core insulation ± 5 % Shore hardness wire insulation 70 ± 5 Shore D Ingredient freeness wire insulation 70 ± 5 Shore D Ingredient freeness wire insulation 70 ± 5 Shore D Ingredient freeness wire insulation 25 € Jameter of single wires 0,1 mm Conductor crosssection (wire)	Note on bending radius	
Installation Cable Cable identification 630 Cable Type 3 Jacket Color black Type of Certificate cURus Amount stranding 1 Stranding 3 wires twisted wire arrangement brown, black, blue Cable weigth 26,4 g/m Material jacket PUR Shore hardness jacket 90 ± 5 Shore A Freedom from ingredients (jacket) lead-free, cadmium-free, CFC-free, halogen-free, silicone-free Outer-diameter (jacket) 4,1 mm Tolerance outer diameter (sheath) ± 5 % Material wire insulation PP Amount wires 3 Outer diameter insulation 1,25 mm Outer of impeter insulation 1,25 mm Outer of impeter insulation 1,25 mm Outer of impeter	Conformity	
Cable identification 630 Cable Type 3 Jacket Color black Type of Certificate cURus Amount stranding 1 Stranding 3 wires twisted wire arrangement brown, black, blue Cable weigth 26,4 g/m Material jacket PUR Shore hardness jacket 90 ± 5 Shore A Freedom from ingredients (jacket) lead-free, cadmium-free, CFC-free, halogen-free, silicone-free Outer-diameter (jacket) 4.1 mm Tolerance outer diameter (sheath) ± 5 % Material wire insulation PP Amount wires 3 Outer diameter tolerance core insulation 1,25 mm Outer diameter insulation 1,25 mm Outer diameter tolerance core insulation 5 % Shore hardness wire insulation 70 ± 5 Shore D Ingredient freeness wire insulation 1 active, cadmium-free, CFC-free, halogen-free, silicone-free Amount strands (wire) 32 Diameter of single wires 0,1 mm Conductor crosssection (wire) 0,25 mm²	Product standard	DIN EN 61076-2-114 (M8)
Cable Type 3 Jacket Color black Type of Certificate cURus Amount stranding 1 Stranding 3 wires twisted wire arrangement brown, black, blue Cable weigth 26,4 g/m Material jacket PUR Shore hardness jacket 90 ± 5 Shore A Freedom from ingredients (jacket) lead-free, cadmium-free, CFC-free, halogen-free, silicone-free Outer-diameter (jacket) 4,1 mm Tolerance outer diameter (sheath) ± 5 % Material wire insulation PP Amount wires 3 Outer diameter insulation 1,25 mm Outer diameter tolerance core insulation ± 5 % Shore hardness wire insulation 1,25 Shore D Ingredient freeness wire insulation tead-free, cadmium-free, CFC-free, halogen-free, silicone-free Amount strands (wire) 32 Diameter of single wires 0,1 mm Conductor crosssection (wire) 0,25 mm² Material conductor wire Stranded copper wire, bare Conductor type (wire) strand class 6 <td>Installation Cable</td> <td></td>	Installation Cable	
Jacket Color black Type of Certificate cURus Amount stranding 1 Stranding 3 wires twisted wire arrangement brown, black, blue Cable weigth 26,4 g/m Material jacket PUR Shore hardness jacket 90 ± 5 Shore A Freedom from ingredients (jacket) lead-free, cadmium-free, CFC-free, halogen-free, silicone-free Outer-diameter (jacket) 4,1 mm Tolerance outer diameter (sheath) ± 5 % Material wire insulation PP Amount wires 3 Outer diameter foularce core insulation 1,25 mm Outer diameter tolerance core insulation ± 5 % Shore hardness wire insulation 70 ± 5 Shore D Ingredient freeness wire insulation rec, cadmium-free, CFC-free, halogen-free, silicone-free Amount strands (wire) 32 Diameter of single wires 0,1 mm Conductor crosssection (wire) 0,25 mm² Material conductor wire Stranded copper wire, bare Conductor type (wire) strand class 6 Traversing distance (C	Cable identification	630
Type of Certificate cURus Amount stranding 1 Stranding 3 wires twisted wire arrangement brown, black, blue Cable weigth 26,4 g/m Material jacket PUR Shore hardness jacket 90 ± 5 Shore A Freedom from ingredients (jacket) lead-free, cadmium-free, CFC-free, halogen-free, silicone-free Outer-diameter (jacket) 4,1 mm Tolerance outer diameter (sheath) ± 5 % Material wire insulation PP Amount wires 3 Outer diameter insulation 1,25 mm Outer diameter insulation 1,25 mm Outer diameter swire insulation 70 ± 5 Shore D Ingredient freeness wire insulation 8 Amount strands (wire) 32 Diameter of single wires 0,1 mm Conductor crosssection (wire) 0,25 mm² Material conductor wire Stranded copper wire, bare Conductor type (wire) strand class 6 Traversing distance (C-track) 10 m @ 25 °C horizontal Nominal voltage AC max. 300 V <	Cable Type	3
Amount stranding 1 Stranding 3 wires twisted wire arrangement brown, black, blue Cable weigth 26,4 g/m Material jacket PUR Shore hardness jacket 90 ± 5 Shore A Freedom from ingredients (jacket) lead-free, cadmium-free, CFC-free, halogen-free, silicone-free Outer-diameter (jacket) 4,1 mm Tolerance outer diameter (sheath) ± 5 % Material wire insulation PP Amount wires 3 Outer diameter insulation PP Amount wires 3 Outer diameter insulation 1,25 mm Outer diameter insulation 70 ± 5 Shore D Ingredient freeness wire insulation lead-free, cadmium-free, CFC-free, halogen-free, silicone-free Amount strands (wire) 32 Diameter of single wires 0,1 mm Conductor crosssection (wire) 0,25 mm² Material conductor wire Stranded copper wire, bare Conductor type (wire) strand class 6 Traversing distance (C-track) 10 m @ 25 °C horizontal Nominal voltage AC max. 300 V Current load capacity (standard) to DIN VDE 0298-4	Jacket Color	black
Stranding 3 wires twisted wire arrangement brown, black, blue Cable weigth 26,4 g/m Material jacket PUR Shore hardness jacket 90 ± 5 Shore A Freedom from ingredients (jacket) lead-free, cadmium-free, CFC-free, halogen-free, silicone-free Outer-diameter (jacket) 4,1 mm Tolerance outer diameter (sheath) ± 5 % Material wire insulation PP Amount wires 3 Outer diameter insulation 1,25 mm Outer diameter tolerance core insulation ± 5 % Shore hardness wire insulation 70 ± 5 Shore D Ingredient freeness wire insulation lead-free, cadmium-free, CFC-free, halogen-free, silicone-free Amount strands (wire) 32 Diameter of single wires 0,1 mm Conductor crosssection (wire) 0,25 mm² Material conductor wire Stranded copper wire, bare Conductor type (wire) strand class 6 Traversing distance (C-track) 10 m @ 25 °C horizontal Nominal voltage AC max. 300 V Current load capacity (standard) to DIN VDE 0298-4	Type of Certificate	cURus
wire arrangement brown, black, blue Cable weigth 26,4 g/m Material jacket PUR Shore hardness jacket 90 ± 5 Shore A Freedom from ingredients (jacket) lead-free, cadmium-free, CFC-free, halogen-free, silicone-free Outer-diameter (jacket) 4,1 mm Tolerance outer diameter (sheath) ± 5 % Material wire insulation PP Amount wires 3 Outer diameter insulation 1,25 mm Outer diameter tolerance core insulation ± 5 % Shore hardness wire insulation 70 ± 5 Shore D Ingredient freeness wire insulation lead-free, cadmium-free, CFC-free, halogen-free, silicone-free Amount strands (wire) 32 Diameter of single wires 0,1 mm Conductor crosssection (wire) 0,25 mm² Material conductor wire Stranded copper wire, bare Conductor type (wire) strand class 6 Traversing distance (C-track) 10 m @ 25 °C horizontal Nominal voltage AC max. 300 V Current load capacity (standard) to DIN VDE 0298-4	Amount stranding	1
Cable weight 26,4 g/m Material jacket PUR Shore hardness jacket 90 ± 5 Shore A Freedom from ingredients (jacket) lead-free, cadmium-free, CFC-free, halogen-free, silicone-free Outer-diameter (jacket) 4,1 mm Tolerance outer diameter (sheath) ± 5 % Material wire insulation PP Amount wires 3 Outer diameter insulation 1,25 mm Outer diameter tolerance core insulation ± 5 % Shore hardness wire insulation 70 ± 5 Shore D Ingredient freeness wire insulation lead-free, cadmium-free, CFC-free, halogen-free, silicone-free Amount strands (wire) 32 Diameter of single wires 0,1 mm Conductor crosssection (wire) 0,25 mm² Material conductor wire Stranded copper wire, bare Conductor type (wire) strand class 6 Traversing distance (C-track) 10 m @ 25 °C horizontal Nominal voltage AC max. 300 V Current load capacity (standard) to DIN VDE 0298-4	Stranding	3 wires twisted
Material jacket PUR Shore hardness jacket 90 ± 5 Shore A Freedom from ingredients (jacket) lead-free, cadmium-free, CFC-free, halogen-free, silicone-free Outer-diameter (jacket) 4,1 mm Tolerance outer diameter (sheath) ± 5 % Material wire insulation PP Amount wires 3 Outer diameter insulation 1,25 mm Outer diameter tolerance core insulation 5 % Shore hardness wire insulation 70 ± 5 Shore D Ingredient freeness wire insulation lead-free, cadmium-free, CFC-free, halogen-free, silicone-free Amount strands (wire) 32 Diameter of single wires 0,1 mm Conductor crosssection (wire) 0,25 mm² Material conductor wire Stranded copper wire, bare Conductor type (wire) strand class 6 Traversing distance (C-track) 10 m @ 25 °C horizontal Nominal voltage AC max. 300 V Current load capacity (standard) to DIN VDE 0298-4	wire arrangement	brown, black, blue
Shore hardness jacket 90 ± 5 Shore A Freedom from ingredients (jacket) lead-free, cadmium-free, CFC-free, halogen-free, silicone-free Outer-diameter (jacket) 4,1 mm Tolerance outer diameter (sheath) ± 5 % Material wire insulation PP Amount wires 3 Outer diameter insulation 1,25 mm Outer diameter tolerance core insulation ± 5 % Shore hardness wire insulation 70 ± 5 Shore D Ingredient freeness wire insulation lead-free, cadmium-free, CFC-free, halogen-free, silicone-free Amount strands (wire) 32 Diameter of single wires 0,1 mm Conductor crosssection (wire) 0,25 mm² Material conductor wire Stranded copper wire, bare Conductor type (wire) strand class 6 Traversing distance (C-track) 10 m @ 25 °C horizontal Nominal voltage AC max. 300 V Current load capacity (standard) to DIN VDE 0298-4	Cable weigth	26,4 g/m
Freedom from ingredients (jacket) Outer-diameter (jacket) 4,1 mm Tolerance outer diameter (sheath) ± 5 % Material wire insulation PP Amount wires Outer diameter insulation 1,25 mm Outer diameter tolerance core insulation 5 % Shore hardness wire insulation 1,25 mm Outer diameter tolerance core insulation 70 ± 5 Shore D Ingredient freeness wire insulation Ingredient freeness wire insulation Free, cadmium-free, CFC-free, halogen-free, silicone-free Amount strands (wire) 32 Diameter of single wires 0,1 mm Conductor crosssection (wire) 0,25 mm² Material conductor wire Stranded copper wire, bare Conductor type (wire) strand class 6 Traversing distance (C-track) 10 m @ 25 °C horizontal Nominal voltage AC max. 300 V Current load capacity (standard) to DIN VDE 0298-4	Material jacket	PUR
Outer-diameter (jacket) 4,1 mm Tolerance outer diameter (sheath) ± 5 % Material wire insulation PP Amount wires 3 Outer diameter insulation 1,25 mm Outer diameter tolerance core insulation ± 5 % Shore hardness wire insulation 70 ± 5 Shore D Ingredient freeness wire insulation lead-free, cadmium-free, CFC-free, halogen-free, silicone-free Amount strands (wire) 32 Diameter of single wires 0,1 mm Conductor crosssection (wire) 0,25 mm² Material conductor wire Stranded copper wire, bare Conductor type (wire) strand class 6 Traversing distance (C-track) 10 m @ 25 °C horizontal Nominal voltage AC max. 300 V Current load capacity (standard) to DIN VDE 0298-4	Shore hardness jacket	90 ± 5 Shore A
Tolerance outer diameter (sheath) ± 5 % Material wire insulation PP Amount wires 3 Outer diameter insulation 1,25 mm Outer diameter tolerance core insulation ± 5 % Shore hardness wire insulation 70 ± 5 Shore D Ingredient freeness wire insulation lead-free, cadmium-free, CFC-free, halogen-free, silicone-free Amount strands (wire) 32 Diameter of single wires 0,1 mm Conductor crosssection (wire) 0,25 mm² Material conductor wire Stranded copper wire, bare Conductor type (wire) strand class 6 Traversing distance (C-track) 10 m @ 25 °C horizontal Nominal voltage AC max. 300 V Current load capacity (standard) to DIN VDE 0298-4	Freedom from ingredients (jacket)	lead-free, cadmium-free, CFC-free, halogen-free, silicone-free
Material wire insulation PP Amount wires 3 Outer diameter insulation 1,25 mm Outer diameter tolerance core insulation ± 5 % Shore hardness wire insulation 70 ± 5 Shore D Ingredient freeness wire insulation lead-free, cadmium-free, CFC-free, halogen-free, silicone-free Amount strands (wire) 32 Diameter of single wires 0,1 mm Conductor crosssection (wire) 0,25 mm² Material conductor wire Stranded copper wire, bare Conductor type (wire) strand class 6 Traversing distance (C-track) 10 m @ 25 °C horizontal Nominal voltage AC max. 300 V Current load capacity (standard) to DIN VDE 0298-4	Outer-diameter (jacket)	4,1 mm
Amount wires 3 Outer diameter insulation 1,25 mm Outer diameter tolerance core insulation 25 % Shore hardness wire insulation 70 ± 5 Shore D Ingredient freeness wire insulation lead-free, cadmium-free, CFC-free, halogen-free, silicone-free Amount strands (wire) 32 Diameter of single wires 0,1 mm Conductor crosssection (wire) 0,25 mm² Material conductor wire Stranded copper wire, bare Conductor type (wire) traversing distance (C-track) 10 m @ 25 °C horizontal Nominal voltage AC max. 300 V Current load capacity (standard) to DIN VDE 0298-4	Tolerance outer diameter (sheath)	±5%
Outer diameter insulation 1,25 mm Outer diameter tolerance core insulation ± 5 % Shore hardness wire insulation 70 ± 5 Shore D Ingredient freeness wire insulation lead-free, cadmium-free, CFC-free, halogen-free, silicone-free Amount strands (wire) 32 Diameter of single wires 0,1 mm Conductor crosssection (wire) 0,25 mm² Material conductor wire Stranded copper wire, bare Conductor type (wire) strand class 6 Traversing distance (C-track) 10 m @ 25 °C horizontal Nominal voltage AC max. 300 V Current load capacity (standard) to DIN VDE 0298-4	Material wire insulation	PP
Outer diameter tolerance core insulation ± 5 % Shore hardness wire insulation 70 ± 5 Shore D Ingredient freeness wire insulation lead-free, cadmium-free, CFC-free, halogen-free, silicone-free Amount strands (wire) 32 Diameter of single wires 0,1 mm Conductor crosssection (wire) 0,25 mm² Material conductor wire Stranded copper wire, bare Conductor type (wire) strand class 6 Traversing distance (C-track) 10 m @ 25 °C horizontal Nominal voltage AC max. 300 V Current load capacity (standard) to DIN VDE 0298-4	Amount wires	3
Shore hardness wire insulation 70 ± 5 Shore D Ingredient freeness wire insulation lead-free, cadmium-free, CFC-free, halogen-free, silicone-free Amount strands (wire) 32 Diameter of single wires 0,1 mm Conductor crosssection (wire) 0,25 mm² Material conductor wire Stranded copper wire, bare Conductor type (wire) strand class 6 Traversing distance (C-track) 10 m @ 25 °C horizontal Nominal voltage AC max. 300 V Current load capacity (standard) to DIN VDE 0298-4	Outer diameter insulation	1,25 mm
Ingredient freeness wire insulation lead-free, cadmium-free, CFC-free, halogen-free, silicone-free Amount strands (wire) 32 Diameter of single wires 0,1 mm Conductor crosssection (wire) 0,25 mm² Material conductor wire Stranded copper wire, bare Conductor type (wire) strand class 6 Traversing distance (C-track) 10 m @ 25 °C horizontal Nominal voltage AC max. 300 V Current load capacity (standard) to DIN VDE 0298-4	Outer diameter tolerance core insulation	±5%
Amount strands (wire) 32 Diameter of single wires 0,1 mm Conductor crosssection (wire) 0,25 mm² Material conductor wire Stranded copper wire, bare Conductor type (wire) strand class 6 Traversing distance (C-track) 10 m @ 25 °C horizontal Nominal voltage AC max. 300 V Current load capacity (standard) to DIN VDE 0298-4	Shore hardness wire insulation	70 ± 5 Shore D
Diameter of single wires 0,1 mm Conductor crosssection (wire) 0,25 mm² Material conductor wire Stranded copper wire, bare Conductor type (wire) strand class 6 Traversing distance (C-track) 10 m @ 25 °C horizontal Nominal voltage AC max. 300 V Current load capacity (standard) to DIN VDE 0298-4	Ingredient freeness wire insulation	lead-free, cadmium-free, CFC-free, halogen-free, silicone-free
Conductor crosssection (wire) 0,25 mm² Material conductor wire Stranded copper wire, bare Conductor type (wire) strand class 6 Traversing distance (C-track) 10 m @ 25 °C horizontal Nominal voltage AC max. 300 V Current load capacity (standard) to DIN VDE 0298-4	Amount strands (wire)	32
Material conductor wire Stranded copper wire, bare Conductor type (wire) strand class 6 Traversing distance (C-track) 10 m @ 25 °C horizontal Nominal voltage AC max. 300 V Current load capacity (standard) to DIN VDE 0298-4	Diameter of single wires	0,1 mm
Conductor type (wire) strand class 6 Traversing distance (C-track) 10 m @ 25 °C horizontal Nominal voltage AC max. 300 V Current load capacity (standard) to DIN VDE 0298-4	Conductor crosssection (wire)	0,25 mm²
Traversing distance (C-track) 10 m @ 25 °C horizontal Nominal voltage AC max. 300 V Current load capacity (standard) to DIN VDE 0298-4	Material conductor wire	Stranded copper wire, bare
Nominal voltage AC max. 300 V Current load capacity (standard) to DIN VDE 0298-4	Conductor type (wire)	strand class 6
Current load capacity (standard) to DIN VDE 0298-4	Traversing distance (C-track)	10 m @ 25 °C horizontal
	Nominal voltage AC max.	300 V
Current load capacity min. wire 4,5 A	Current load capacity (standard)	to DIN VDE 0298-4
	Current load capacity min. wire	4,5 A

The information in this Product-PDF has been compiled with the utmost care. Liability for the correctness completeness and topicality of the information is restricted to gross negligence. Version: 2024-05-02



Electrical resistance line constant wire	79 Ω/km @ 20 °C
AC withstand voltage (wire - wire)	2,5 kV @ 60 s
Power frequency withstand voltage (wire - jacket)	2,5 kV @ 60 s
Min. operating temperature (static)	-40 °C
Max. operating temperature (fixed)	80 °C / 90 °C @ 10000 h Operation
Operating temperature min. (dynamic)	-25 °C
Operating temperature max. (dynamic)	80 °C / 90 °C @ 10000 h Operation
UV resistance	DIN EN ISO 4892-2 A
Flame resistance	UL 1581 § 1090 UL 1581 § 1100 FT2 IEC 60332-2-2
chemical resistance	Good, application-related testing
Gasoline resistance	Good, application-related testing
Oil resistance	Good, application-related testing DIN EN 60811-404
Bending radius (fixed)	5 x Outer diameter
Bending radius (dynamic)	10 x Outer diameter
No. of bending cycles (C-track)	10 Mio. @ 25 °C
No. of torsion cycles	2 Mio.
Torsion speed	35 cycles/min
Torsion stress	± 180 °/m