

Y-Distributor M8 male / M8 female 0° A-cod.

PVC 4x0.25 ye UL/CSA 0.3m

Y connector Male straight – females straight M8 – M8, 4-pole

Art-No. 7005 - M8 Lite - (plastic hexagonal screw) on request


Plastic housings with good resistance against chemicals and oils.

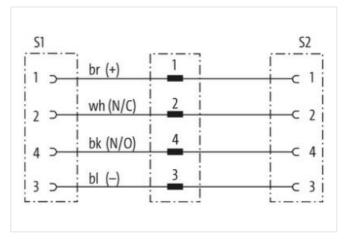
The resistance to aggressive media should be individually tested for your application. Further details on request.

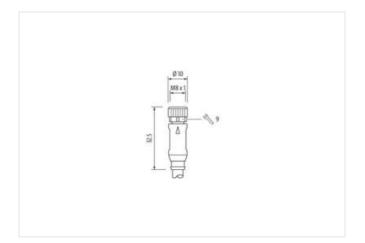
Further cable lengths on request.

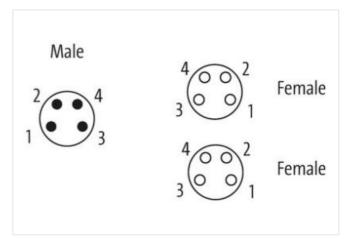
Link to Product

Illustration



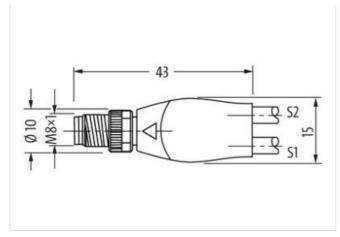












Product may differ from Image



Cable length	0,3 m
Side 1	
Tightening torque	0,4 Nm
Mounting method	inserted, screwed
Coating contact	gold plated
Family construction form	M8
Thread	M8 x 1
suitable for corrugated tube (internal Ø)	6,5 mm
Material contact	Copper alloy
No. of poles	4
Width across flats	SW9
Side 2	
Tightening torque	0,4 Nm
Mounting method	inserted, screwed
Coating contact	gold plated
Family construction form	M8
Thread	M8 x 1
No. of poles	4
Side 3	
Mounting method	inserted, screwed
Family construction form	M8
No. of poles	4
Commercial data	
ECLASS-6.0	27279218
ECLASS-6.1	27279218
ECLASS-7.0	27279218
ECLASS-8.0	27279218
ECLASS-9.0	27060313
ECLASS-10.1	27060313
ECLASS-11.1	27060313
ECLASS-12.0	27060313
ETIM-5.0	EC001855



stay connected

customs tariff number	85444290
GTIN	4065909034620
Packaging unit	1
Electrical data Supply	
	50 V
Operating voltage AC max. Operating voltage DC max.	60 V
Operating voltage AC (UL-listed) Operating voltage DC (UL-listed)	30 V 30 V
Current operating per contact max.	4 A
	44
Diagnostics	
Status indication LED	no
Device protection Electrical	
Degree of protection (EN IEC 60529)	IP65, IP67, IP68, IP66K
Additional condition protection degree	inserted, screwed
Pollution Degree	3
Rated surge voltage	1,5 kV
Material group (IEC 60664-1)	1
Mechanical data Material data	
Coating locking nut	nickel plated
Locking screw coating	nickel plated
Material gasket	FKM
Material housing	PUR
Locking nut material	Zinc die-casting
Locking material screw	Brass
Mechanical data Mounting data	
The state of the s	
Mounting method	inserted, screwed, Shaking protection
Mounting method Environmental characteristics Climatic	inserted, screwed, Shaking protection
	inserted, screwed, Shaking protection -25 °C
Environmental characteristics Climatic	
Environmental characteristics Climatic Operating temperature min.	-25 °C
Environmental characteristics Climatic Operating temperature min. Operating temperature max.	-25 °C 85 °C
Environmental characteristics Climatic Operating temperature min. Operating temperature max. Additional condition temperature range Important installation notes	-25 °C 85 °C depending on cable quality
Environmental characteristics Climatic Operating temperature min. Operating temperature max. Additional condition temperature range	-25 °C 85 °C
Environmental characteristics Climatic Operating temperature min. Operating temperature max. Additional condition temperature range Important installation notes Note on strain relief	-25 °C 85 °C depending on cable quality Protect the connectors by suitable measures from mechanical loads, e.g. by the usage of cable ties. Attention: Observe the permissible bending radii when laying cables, as the IP protection class can be
Environmental characteristics Climatic Operating temperature min. Operating temperature max. Additional condition temperature range Important installation notes Note on strain relief Note on bending radius Conformity	-25 °C 85 °C depending on cable quality Protect the connectors by suitable measures from mechanical loads, e.g. by the usage of cable ties. Attention: Observe the permissible bending radii when laying cables, as the IP protection class can be endangered by excessive bending forces.
Environmental characteristics Climatic Operating temperature min. Operating temperature max. Additional condition temperature range Important installation notes Note on strain relief Note on bending radius Conformity Product standard	-25 °C 85 °C depending on cable quality Protect the connectors by suitable measures from mechanical loads, e.g. by the usage of cable ties. Attention: Observe the permissible bending radii when laying cables, as the IP protection class can be
Environmental characteristics Climatic Operating temperature min. Operating temperature max. Additional condition temperature range Important installation notes Note on strain relief Note on bending radius Conformity Product standard Installation Cable	-25 °C depending on cable quality Protect the connectors by suitable measures from mechanical loads, e.g. by the usage of cable ties. Attention: Observe the permissible bending radii when laying cables, as the IP protection class can be endangered by excessive bending forces. DIN EN 61076-2-114 (M8)
Environmental characteristics Climatic Operating temperature min. Operating temperature max. Additional condition temperature range Important installation notes Note on strain relief Note on bending radius Conformity Product standard Installation Cable Cable identification	-25 °C 85 °C depending on cable quality Protect the connectors by suitable measures from mechanical loads, e.g. by the usage of cable ties. Attention: Observe the permissible bending radii when laying cables, as the IP protection class can be endangered by excessive bending forces. DIN EN 61076-2-114 (M8)
Environmental characteristics Climatic Operating temperature min. Operating temperature max. Additional condition temperature range Important installation notes Note on strain relief Note on bending radius Conformity Product standard Installation Cable Cable identification Cable Type	-25 °C 85 °C depending on cable quality Protect the connectors by suitable measures from mechanical loads, e.g. by the usage of cable ties. Attention: Observe the permissible bending radii when laying cables, as the IP protection class can be endangered by excessive bending forces. DIN EN 61076-2-114 (M8)
Environmental characteristics Climatic Operating temperature min. Operating temperature max. Additional condition temperature range Important installation notes Note on strain relief Note on bending radius Conformity Product standard Installation Cable Cable identification Cable Type Jacket Color	-25 °C 85 °C depending on cable quality Protect the connectors by suitable measures from mechanical loads, e.g. by the usage of cable ties. Attention: Observe the permissible bending radii when laying cables, as the IP protection class can be endangered by excessive bending forces. DIN EN 61076-2-114 (M8) 011 1 yellow
Environmental characteristics Climatic Operating temperature min. Operating temperature max. Additional condition temperature range Important installation notes Note on strain relief Note on bending radius Conformity Product standard Installation Cable Cable identification Cable Type Jacket Color Type of Certificate	-25 °C 85 °C depending on cable quality Protect the connectors by suitable measures from mechanical loads, e.g. by the usage of cable ties. Attention: Observe the permissible bending radii when laying cables, as the IP protection class can be endangered by excessive bending forces. DIN EN 61076-2-114 (M8) 011 1 yellow cURus
Environmental characteristics Climatic Operating temperature min. Operating temperature max. Additional condition temperature range Important installation notes Note on strain relief Note on bending radius Conformity Product standard Installation Cable Cable identification Cable Type Jacket Color Type of Certificate Amount stranding	-25 °C 85 °C depending on cable quality Protect the connectors by suitable measures from mechanical loads, e.g. by the usage of cable ties. Attention: Observe the permissible bending radii when laying cables, as the IP protection class can be endangered by excessive bending forces. DIN EN 61076-2-114 (M8) 011 1 yellow cURus 1
Environmental characteristics Climatic Operating temperature min. Operating temperature max. Additional condition temperature range Important installation notes Note on strain relief Note on bending radius Conformity Product standard Installation Cable Cable identification Cable Type Jacket Color Type of Certificate Amount stranding Stranding	-25 °C 85 °C depending on cable quality Protect the connectors by suitable measures from mechanical loads, e.g. by the usage of cable ties. Attention: Observe the permissible bending radii when laying cables, as the IP protection class can be endangered by excessive bending forces. DIN EN 61076-2-114 (M8) 011 1 yellow cURus 1 4 wires twisted
Environmental characteristics Climatic Operating temperature min. Operating temperature max. Additional condition temperature range Important installation notes Note on strain relief Note on bending radius Conformity Product standard Installation Cable Cable identification Cable Type Jacket Color Type of Certificate Amount stranding Stranding wire arrangement	-25 °C 85 °C depending on cable quality Protect the connectors by suitable measures from mechanical loads, e.g. by the usage of cable ties. Attention: Observe the permissible bending radii when laying cables, as the IP protection class can be endangered by excessive bending forces. DIN EN 61076-2-114 (M8) 011 1 yellow cURus 1 4 wires twisted brown, black, blue, white
Environmental characteristics Climatic Operating temperature min. Operating temperature max. Additional condition temperature range Important installation notes Note on strain relief Note on bending radius Conformity Product standard Installation Cable Cable identification Cable Type Jacket Color Type of Certificate Amount stranding Stranding wire arrangement Cable weigth	-25 °C 85 °C depending on cable quality Protect the connectors by suitable measures from mechanical loads, e.g. by the usage of cable ties. Attention: Observe the permissible bending radii when laying cables, as the IP protection class can be endangered by excessive bending forces. DIN EN 61076-2-114 (M8) 011 1 yellow cURus 1 4 wires twisted brown, black, blue, white 34,76 g/m
Environmental characteristics Climatic Operating temperature min. Operating temperature max. Additional condition temperature range Important installation notes Note on strain relief Note on bending radius Conformity Product standard Installation Cable Cable identification Cable Type Jacket Color Type of Certificate Amount stranding Stranding wire arrangement Cable weigth Material jacket	-25 °C 85 °C depending on cable quality Protect the connectors by suitable measures from mechanical loads, e.g. by the usage of cable ties. Attention: Observe the permissible bending radii when laying cables, as the IP protection class can be endangered by excessive bending forces. DIN EN 61076-2-114 (M8) 011 1 yellow cURus 1 4 wires twisted brown, black, blue, white 34,76 g/m PVC
Environmental characteristics Climatic Operating temperature min. Operating temperature max. Additional condition temperature range Important installation notes Note on strain relief Note on bending radius Conformity Product standard Installation Cable Cable identification Cable Type Jacket Color Type of Certificate Amount stranding Stranding wire arrangement Cable weigth Material jacket Shore hardness jacket	-25 °C depending on cable quality Protect the connectors by suitable measures from mechanical loads, e.g. by the usage of cable ties. Attention: Observe the permissible bending radii when laying cables, as the IP protection class can be endangered by excessive bending forces. DIN EN 61076-2-114 (M8) 011 1 yellow cURus 1 4 wires twisted brown, black, blue, white 34,76 g/m PVC 85 ± 5 Shore A
Environmental characteristics Climatic Operating temperature min. Operating temperature max. Additional condition temperature range Important installation notes Note on strain relief Note on bending radius Conformity Product standard Installation Cable Cable identification Cable Type Jacket Color Type of Certificate Amount stranding Stranding wire arrangement Cable weigth Material jacket Shore hardness jacket Freedom from ingredients (jacket)	-25 °C depending on cable quality Protect the connectors by suitable measures from mechanical loads, e.g. by the usage of cable ties. Attention: Observe the permissible bending radii when laying cables, as the IP protection class can be endangered by excessive bending forces. DIN EN 61076-2-114 (M8) 011 1 yellow cURus 1 4 wires twisted brown, black, blue, white 34,76 g/m PVC 85 ± 5 Shore A lead-free, cadmium-free, CFC-free, silicone-free
Environmental characteristics Climatic Operating temperature min. Operating temperature max. Additional condition temperature range Important installation notes Note on strain relief Note on bending radius Conformity Product standard Installation Cable Cable identification Cable Type Jacket Color Type of Certificate Amount stranding Stranding wire arrangement Cable weigth Material jacket Shore hardness jacket Freedom from ingredients (jacket) Outer-diameter (jacket)	-25 °C 85 °C depending on cable quality Protect the connectors by suitable measures from mechanical loads, e.g. by the usage of cable ties. Attention: Observe the permissible bending radii when laying cables, as the IP protection class can be endangered by excessive bending forces. DIN EN 61076-2-114 (M8) 011 1 yellow cURus 1 4 wires twisted brown, black, blue, white 34,76 g/m PVC 85 ± 5 Shore A lead-free, cadmium-free, CFC-free, silicone-free 4,8 mm
Environmental characteristics Climatic Operating temperature min. Operating temperature max. Additional condition temperature range Important installation notes Note on strain relief Note on bending radius Conformity Product standard Installation Cable Cable identification Cable Type Jacket Color Type of Certificate Amount stranding Stranding wire arrangement Cable weigth Material jacket Shore hardness jacket Freedom from ingredients (jacket)	-25 °C depending on cable quality Protect the connectors by suitable measures from mechanical loads, e.g. by the usage of cable ties. Attention: Observe the permissible bending radii when laying cables, as the IP protection class can be endangered by excessive bending forces. DIN EN 61076-2-114 (M8) 011 1 yellow cURus 1 4 wires twisted brown, black, blue, white 34,76 g/m PVC 85 ± 5 Shore A lead-free, cadmium-free, CFC-free, silicone-free



stay connected

Amount wires	4
Outer diameter insulation	1,25 mm
Outer diameter tolerance core insulation	±5%
Shore hardness wire insulation	45 ± 5 Shore D
Material properties wire insulation	good machinability
Ingredient freeness wire insulation	lead-free, cadmium-free, CFC-free, silicone-free
Amount strands (wire)	14
Diameter of single wires	0,15 mm
Conductor crosssection (wire)	0,25 mm ²
Material conductor wire	Stranded copper wire, bare
Conductor type (wire)	Strand class 5
Nominal voltage AC max.	300 V
Current load capacity (standard)	to DIN VDE 0298-4
Current load capacity min. wire	3,6 A
Electrical resistance line constant wire	79 Ω/km @ 20 °C
AC withstand voltage (wire - wire)	2 kV @ 60 s
Power frequency withstand voltage (wire - jacket)	2 kV @ 60 s
Min. operating temperature (static)	-30 °C
Max. operating temperature (fixed)	80 °C
Operating temperature min. (dynamic)	-5 °C
Operating temperature max. (dynamic)	80 °C
Flame resistance	UL 1581 § 1100 FT2 IEC 60332-2-2 UL 1581 § 1090
chemical resistance	Good, application-related testing
Gasoline resistance	Good, application-related testing
Oil resistance	Good, application-related testing DIN EN 60811-404
Bending radius (fixed)	5 x Outer diameter
Bending radius (dynamic)	10 x Outer diameter