

M8 male 0° / M8 female 0° A-cod.

PUR 4x0.34 bk UL/CSA+drag ch. 1m

EtherCAT

Male straight - female straight

M8 - M8, 4-pole

Art-No. 7005 - M8 Lite - (plastic hexagonal screw) on request

Plastic housings with good resistance against chemicals and oils.

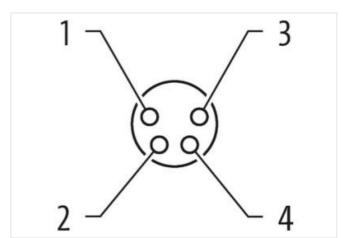
The resistance to aggressive media should be individually tested for your application. Further details on request.

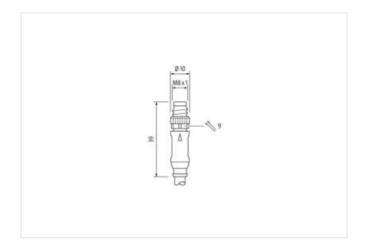
Further cable lengths on request.

Link to Product

Illustration



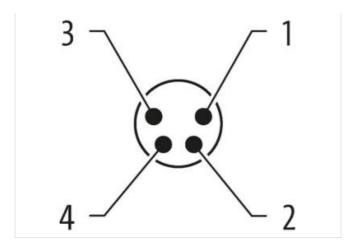


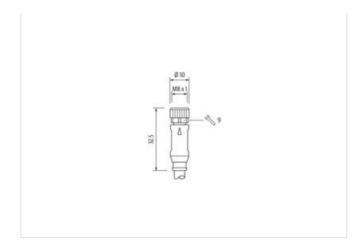






stay connected





Product may differ from Image





Family construction form M8 Thread M8 suitable for corrugated tube (internal Ø) 6,3 Width across flats SV Side 2 Tightening torque 0,4 Thread M8 Commercial data ECLASS-6.0 27 ECLASS-7.0 27 ECLASS-8.0 27 ECLASS-9.0 27 ECLASS-10.1 27 ECLASS-11.1 27	,4 Nm //8 //8 x 1 .5 mm
Family construction form M8 Thread M8 suitable for corrugated tube (internal Ø) 6,8 Width across flats SV Side 2 Tightening torque 0,4 Thread M8 Commercial data ECLASS-6.0 27 ECLASS-7.0 27 ECLASS-8.0 27 ECLASS-9.0 27 ECLASS-10.1 27 ECLASS-11.1 27	/8 x 1
Thread M8 suitable for corrugated tube (internal Ø) 6,4 Width across flats SV Side 2 Tightening torque 0,4 Thread M8 Commercial data ECLASS-6.0 27 ECLASS-7.0 27 ECLASS-8.0 27 ECLASS-9.0 27 ECLASS-10.1 27 ECLASS-11.1 27	
suitable for corrugated tube (internal ∅) 6,4 Width across flats SV Side 2 2 Tightening torque 0,4 Thread M8 Commercial data 27 ECLASS-6.0 27 ECLASS-7.0 27 ECLASS-8.0 27 ECLASS-9.0 27 ECLASS-10.1 27 ECLASS-11.1 27	
Side 2 Side 2 Tightening torque 0,4 Thread M8 Commercial data ECLASS-6.0 27 ECLASS-7.0 27 ECLASS-8.0 27 ECLASS-9.0 27 ECLASS-10.1 27 ECLASS-11.1 27	.5 mm
Side 2 Tightening torque 0,4 Thread M8 Commercial data ECLASS-6.0 27 ECLASS-7.0 27 ECLASS-8.0 27 ECLASS-9.0 27 ECLASS-10.1 27 ECLASS-11.1 27	<i>1</i> -
Tightening torque 0,4 Thread M8 Commercial data ECLASS-6.0 27 ECLASS-7.0 27 ECLASS-8.0 27 ECLASS-9.0 27 ECLASS-10.1 27 ECLASS-11.1 27	SW9
Thread M8 Commercial data 27 ECLASS-6.0 27 ECLASS-7.0 27 ECLASS-8.0 27 ECLASS-9.0 27 ECLASS-10.1 27 ECLASS-11.1 27	
Commercial data ECLASS-6.0 27 ECLASS-7.0 27 ECLASS-8.0 27 ECLASS-9.0 27 ECLASS-10.1 27 ECLASS-11.1 27	,4 Nm
ECLASS-6.0 27 ECLASS-7.0 27 ECLASS-8.0 27 ECLASS-9.0 27 ECLASS-10.1 27 ECLASS-11.1 27	/18 x 1
ECLASS-7.0 27 ECLASS-8.0 27 ECLASS-9.0 27 ECLASS-10.1 27 ECLASS-11.1 27	
ECLASS-8.0 27 ECLASS-9.0 27 ECLASS-10.1 27 ECLASS-11.1 27	7061801
ECLASS-9.0 27 ECLASS-10.1 27 ECLASS-11.1 27	7061801
ECLASS-10.1 27 ECLASS-11.1 27	7061801
ECLASS-11.1 27	7061801
	7060311
ECLASS-12.0 27	7060311
200100 12.0	7060311
ETIM-5.0 EC	C001855
customs tariff number 85	5444290
GTIN 40	048879448727
Packaging unit 1	
Electrical data Supply	
Operating voltage AC max. 50	0 V
Operating voltage DC max. 60	0 V
Current operating per contact max. 4 /	A
Device protection Electrical	
Degree of protection (EN IEC 60529)	P65, IP67
Additional condition protection degree ins	nserted, screwed
Pollution Degree 3	
Rated surge voltage 0,8	,8 kV
Material group (IEC 60664-1)	,0 NV

The information in this Product-PDF has been compiled with the utmost care. Liability for the correctness completeness and topicality of the information is restricted to gross negligence. Version: 2024-05-05



stay connected

Coating locking	Nickeled
Material housing	PUR
ocking material	Zinc die-casting
Mechanical data Mounting data	
	incomed assured Challing austration
Nounting method	inserted, screwed, Shaking protection
Environmental characteristics Climatic	
Operating temperature min.	-25 °C
Operating temperature max.	85 °C
Additional condition temperature range	depending on cable quality
Important installation notes	
lote on strain relief	Protect the connectors by suitable measures from mechanical loads, e.g. by the usage of cable ties.
Note on bending radius	Attention: Observe the permissible bending radii when laying cables, as the IP protection class can be endangered by excessive bending forces.
Installation Cable	
Cable identification	634
Cable Type	3
acket Color	black
Type of Certificate	cURus
Amount stranding	1
Stranding	4 wires twisted
vire arrangement	brown, black, blue, white
raversing distance (C-track)	10 m @ 25 °C horizontal
Cable weigth	36,3 g/m
Material jacket	PUR
Shore hardness jacket	90 ± 5 Shore A
reedom from ingredients (jacket)	lead-free, cadmium-free, CFC-free, halogen-free, silicone-free
Outer-diameter (jacket)	4,5 mm
olerance outer diameter (sheath)	± 5 %
Material wire insulation	PP
Amount wires	4
Outer diameter insulation	1,25 mm
Outer diameter tolerance core insulation	±5%
Shore hardness wire insulation	70 ± 5 Shore D
ngredient freeness wire insulation	lead-free, cadmium-free, CFC-free, halogen-free, silicone-free
Amount strands (wire)	42
Diameter of single wires	0,1 mm
Conductor crosssection (wire)	0,34 mm ²
Material conductor wire	Stranded copper wire, bare
Conductor type (wire)	strand class 6
Iominal voltage AC max.	300 V
current load capacity (standard)	to DIN VDE 0298-4
Current load capacity min. wire	4,8 A
lectrical resistance line constant wire	57 Ω/km @ 20 °C
C withstand voltage (wire - wire)	2,5 kV @ 60 s
ower frequency withstand voltage (wire -	2,5 kV @ 60 s
fin. operating temperature (static)	-40 °C
Max. operating temperature (fixed)	80 °C / 90 °C @ 10000 h Operation
Operating temperature min. (dynamic)	-25 °C
Operating temperature max. (dynamic)	80 °C / 90 °C @ 10000 h Operation
JV resistance	DIN EN ISO 4892-2 A
lame resistance	UL 1581 § 1090 IEC 60332-2-2 UL 1581 § 1100 FT2



chemical resistance	Good, application-related testing
Gasoline resistance	Good, application-related testing
Oil resistance	Good, application-related testing DIN EN 60811-404
Bending radius (fixed)	5 x Outer diameter
Bending radius (dynamic)	10 x Outer diameter
Travel speed (C-track)	10 Mio. @ 25 °C
No. of torsion cycles	2 Mio.
Torsion stress	± 180 °/m
Torsion speed	35 cycles/min