

stay connected

## M12 Power male 0° S-cod. screw terminal

4-pol., max. 1,5mm<sup>2</sup>, 8 - 10mm

Male straight M12, 4-pole S-coded

Screw terminals

Sealing range (cable Ø): 8...10 mm

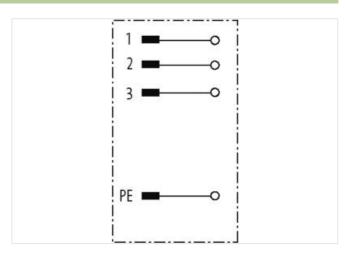
Plastic housings with good resistance against chemicals and oils.

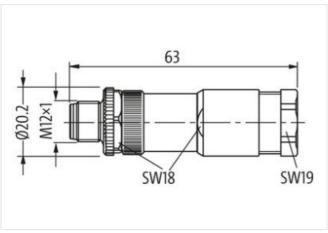
The resistance to aggressive media should be individually tested for your application. Further details on request.

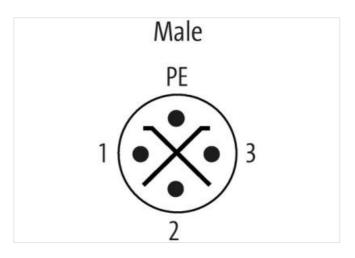
## **Link to Product**

## Illustration









Product may differ from Image







S	i	d	е	•

Ciuo i	
Family construction form	M12P
Coding	S
No of poles	4



stay connected

Commercial data			
ECLASS-6.0	27279221		
ECLASS-6.1	27260702		
ECLASS-7.0	27440102		
ECLASS-8.0	27440102		
ECLASS-9.0	27440116		
ECLASS-10.1	27440102		
ECLASS-11.1	27440102		
ECLASS-12.0	27440116		
ETIM-5.0	EC002635		
customs tariff number	85366990		
GTIN	4048879653824		
Packaging unit	1		
Electrical data   Supply			
Operating voltage AC max.	600 V		
Operating voltage DC max.	600 V		
Current operating per contact max.	12 A		
Installation			
Connection cross section max.	1,5 mm²		
	1,5 111111		
Installation   Connection	0.0 M :		
Tightening torque	0,6 Nm		
Mounting set	M12 x 1		
Width across flats	SW18		
Device protection   Electrical			
Degree of protection (EN IEC 60529)	IP67		
Additional condition protection degree	inserted, screwed		
Pollution Degree	3		
Rated surge voltage	6 kV		
Material group (IEC 60664-1)	II		
Overvoltage category (EN 60950-1)	III		
Mechanical data   Material data			
Material housing	PA		
Mechanical data   Mounting data			
Mounting method	inserted, screwed, Shaking protection		
Clamping range min.	8 mm		
Clamping range max.	10 mm		
Height	63 mm		
Width	20 mm		
Depth	20 mm		
Environmental characteristics   Climatic			
Operating temperature min.	-40 °C		
Operating temperature max.	85 °C		
Important installation notes			
Note on strain relief	Protect the connectors by suitable measures from mechanical loads, e.g. by the usage of cable ties.		
Note on bending radius	Attention: Observe the permissible bending radii when laying cables, as the IP protection class can be endangered by excessive bending forces.		