

stay connected

M12 male 0° IDC 2A

4-pol., 0.25 - 0.5mm²

Male straight M12, 4-pole **IDC** terminals

Connection cross section: 0.25...0.5 mm²

V2A nut/screw

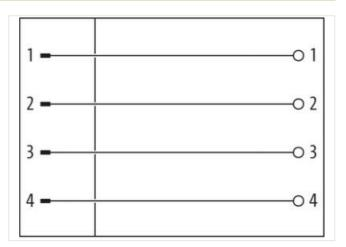
Plastic housings with good resistance against chemicals and oils.

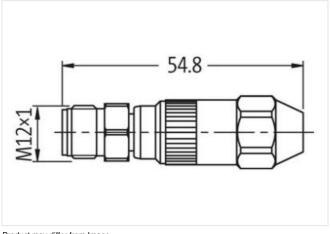
The resistance to aggressive media should be individually tested for your application. Further details on request.

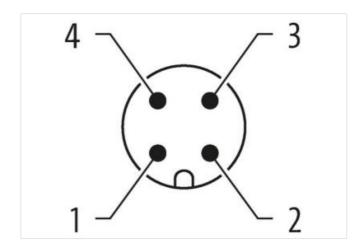
Link to Product

Illustration









Product may differ from Image

Side 1			
Family construction form	M12		
Degree of protection (EN IEC 60529)	IP67		
Commercial data			
ECLASS-6.0	27279220		
ECLASS-6.1	27260702		
ECLASS-7.0	27440102		
ECLASS-8.0	27440102		



ECLASS-9.0	27440116		
ECLASS-10.1	27440102		
ECLASS-11.1	27440102		
ECLASS-12.0	27440116		
ETIM-5.0	EC002635		
customs tariff number	85366990		
GTIN	4048879112116		
Packaging unit	1		
Electrical data Supply			
Operating voltage AC max.	32 V		
Operating voltage DC max.	32 V		
Current operating per contact max.	4 A		
Installation			
Connection cross section min.	0,25 mm ²		
Connection cross section max.	0,5 mm²		
Single wire diameter min.	0,1 mm		
Installation Connection			
Wire insulation diameter min.	1,2 mm		
Wire insulation diameter max.	1,6 mm		
Tightening torque	0,6 Nm		
Mounting set	M12 x 1		
Device protection Electrical			
Additional condition protection degree	inserted, screwed		
Mechanical data Material data			
Locking material	Stainless steel 1.4305 (V2A)		
Mechanical data Mounting data			
Mounting method	inserted, screwed, Shaking protection		
Clamping range min.	4 mm		
Clamping range max.	5,1 mm		
Environmental characteristics Climatic			
Operating temperature min.	-25 °C		
Operating temperature max.	85 °C		
Important installation notes			
Note on strain relief	Protect the connectors by suitable measures from mechanical loads, e.g. by the usage of cable ties.		
Note on bending radius	Attention: Observe the permissible bending radii when laying cables, as the IP protection class can be endangered by excessive bending forces.		