

stay connected

MVP12, 4XM12, UNIVERSAL, BASIC HOUSING

Pins wired 1:1 to terminal

4-way UNIVERSAL Basic module Screw plug-in terminals

Replaces identical product (Art.No. 276624)

Separation contact 5 possible by removable plug links

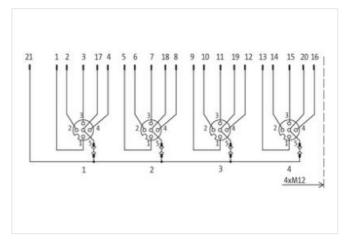
Plastic housings with good resistance against chemicals and oils.

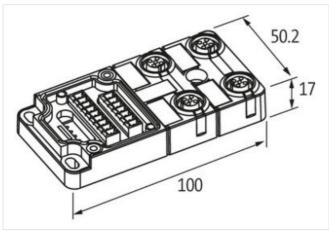
The resistance to aggressive media should be individually tested for your application. Further details on request.

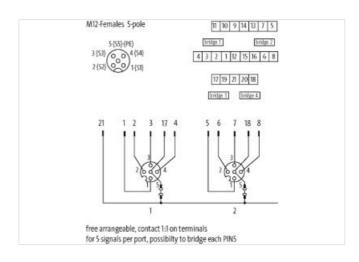
Link to Product

Illustration









Product may differ from Image







| • | ,0 | •••• | 1116 | ICI | aı (| Jac | 2 |
|---|----|------|------|-----|------|-----|---|
| | | | | | | | |

| ECLASS-6.0 | 27279219 |
|------------|----------|
| ECLASS-6.1 | 27279219 |
| ECLASS-7.0 | 27279219 |



stay connected

| ECLASS-8.0 | 27279219 |
|--|------------------------|
| ECLASS-9.0 | 27440108 |
| ECLASS-10.1 | 27440111 |
| ECLASS-11.1 | 27440111 |
| ECLASS-12.0 | 27440111 |
| ETIM-5.0 | EC002585 |
| customs tariff number | 85369010 |
| GTIN | 4048879353427 |
| Packaging unit | 1 |
| Electrical data Supply | |
| Operating voltage AC max. | 42 V |
| Operating voltage DC max. | 42 V |
| Current operating per contact max. | 4 A |
| Total current max. | 8 A |
| Device protection Electrical | |
| Degree of protection (EN IEC 60529) | IP65, IP67 |
| Device protection Media | |
| | |
| Flame resistance | flame retardant |
| Mechanical data Material data | |
| Material housing | Plastic |
| Environmental characteristics Climatic | |
| Operating temperature min. | -20 °C |
| Operating temperature max. | 80 °C |
| Connection type 2 | |
| | 0 |
| Family construction form | Сар |
| No. of poles | 21 P. 4 874 |
| PIN 1 | Bu 1 Pin 1 |
| PIN 2 | Bu 1 Pin 2 Bu 1 Pin 3 |
| PIN 3 PIN 4 | Bu 1 Pin 4 |
| PIN 5 | |
| PIN 6 | Bu 2 Pin 1 Bu 2 Pin 2 |
| PIN 7 | Bu 2 Pin 3 |
| PIN 8 | |
| PIN 9 | Bu 2 Pin 4 |
| PIN 10 | Bu 3 Pin 1 Bu 3 Pin 2 |
| PIN 11 | Bu 3 Pin 3 |
| PIN 12 | |
| PIN 13 | Bu 3 Pin 4 Bu 4 Pin 1 |
| PIN 14 | Bu 4 Pin 2 |
| PIN 15 | Bu 4 Pin 2 Bu 4 Pin 3 |
| PIN 16 | Bu 4 Pin 3 Bu 4 Pin 4 |
| PIN 17 | Bu 1 Pin 5 |
| PIN 18 | Bu 2 Pin 5 |
| PIN 19 | Bu 3 Pin 5 |
| PIN 20 | Bu 4 Pin 5 |
| PIN 21 | Br 1 - Br 4 |
| Family construction form | M12 |
| Gender | female |
| Color contact carrier | black |
| Coding | A |
| No. of poles | 5 |
| No. or poles | 3 |