

EXACT12, 8XM12, 4 POLE MOULDED CABLE

10.0m PUR/PVC 8x0,34+3X0.75, UL/CSA

8-way, 4-pole PUR/PVC

Further cable lengths on request.

10.0 m

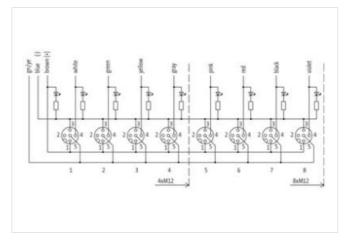
Plastic housings with good resistance against chemicals and oils.

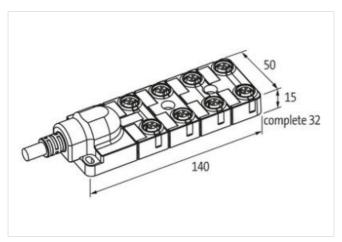
The resistance to aggressive media should be individually tested for your application. Further details on request.

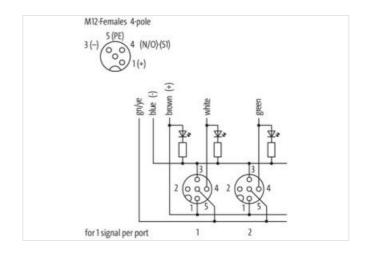
Link to Product

Illustration









Product may differ from Image









Commercial data		
ECLASS-6.0	27143423	
ECLASS-6.1	27279219	
ECLASS-7.0	27279219	
ECLASS-8.0	27279219	



stay connected

ECLASS-9.0	27440108
ECLASS-10.1	27440108
ECLASS-11.1	27440108
ECLASS-12.0	27440108
ETIM-5.0	EC002585
customs tariff number	85444290
GTIN	4048879054256
Packaging unit	1
Electrical data Supply	
Operating voltage DC	24 V
Current operating per contact max.	4 A
Installation Connection	
Mounting set	M12 x 1
Device protection Electrical	
Degree of protection (EN IEC 60529)	IP65, IP67
	11 00, 11 01
Device protection Media	
Flame resistance	flame retardant
Mechanical data Material data	
Material housing	Plastic
Mechanical data Mounting data	
Mounting method	Schraubgewinde
Environmental characteristics Climatic	
Operating temperature min.	-20 °C
Operating temperature max.	70 °C
Additional condition temperature range	depending on cable quality
Installation Cable	
STOOW style jacket	Hybrid, Signal, Power
Cable identification	362
Cable Type	2
Jacket Color	gray
Type of Certificate	cURus
Amount stranding	1
Stranding	2 wires with Filler twisted
Amount stranding (type 2)	1
Stranding (type 2)	9 wires around Stranding combination twisted
Filler	yes
wire arrangement	white, violet, (green, yellow, gray, pink, red, black, brown, blue, green-yellow)
Cable weigth	115,5 g/m
Material jacket	PUR
Shore hardness jacket	87 ± 5 Shore A
Freedom from ingredients (jacket)	lead-free, cadmium-free, CFC-free, silicone-free
Outer-diameter (jacket)	8,1 mm
Tolerance outer diameter (sheath)	± 5 %
. ,	
Material inner jacket	PVC
Material inner jacket Color (inner jacket)	PVC gray
·	
Color (inner jacket)	gray
Color (inner jacket) Material wire insulation	gray PVC
Color (inner jacket) Material wire insulation Amount wires	gray PVC 8
Color (inner jacket) Material wire insulation Amount wires Outer diameter insulation	gray PVC 8 1,3 mm
Color (inner jacket) Material wire insulation Amount wires Outer diameter insulation Outer diameter tolerance core insulation	gray PVC 8 1,3 mm ± 5 %



stay connected

Amount strands (wire) Diameter of single wires 0,15 mm Conductor crosssection (wire) 0,34 mm² Traversing distance (C-track) 5 m @ 25 °C Material conductor wire Stranded copper wire, bare Conductor type (wire) Strand class 5	
Diameter of single wires 0,15 mm Conductor crosssection (wire) 0,34 mm² Traversing distance (C-track) 5 m @ 25 °C Material conductor wire Stranded copper wire, bare Conductor type (wire) Strand class 5	
Conductor crosssection (wire) 0,34 mm² Traversing distance (C-track) 5 m @ 25 °C Material conductor wire Stranded copper wire, bare Conductor type (wire) Strand class 5	
Material conductor wire Stranded copper wire, bare Conductor type (wire) Strand class 5	
Material conductor wire Stranded copper wire, bare Conductor type (wire) Strand class 5	
Conductor type (wire) Strand class 5	
· · · · ·	
Travel speed (C-track) 3	
Material wire insulation (Power) PVC	
Outer diameter wire insulation (Power) 1,8 mm	
Tolerance outer diameter wire insulation (Power) ±5 %	
Shore hardness wire insulation (Power) 43±5 Shore D	
Material properties wire insulation (Power) good machinability	
Ingredient freeness wire insulation (Power) lead-free, cadmium-free, CFC-free, silicone-free	
Amount strands wire (Power) 24	
Diameter of single wires (Power) 0,2 mm	
Wire conductor cross section (Power) 0,75 mm²	
Material conductor wire (Power) Stranded copper wire, bare	
Conductor type wire (Power) Strand class 5	
Max. rated voltage (conductor - conductor) 300 V	
Max. rated voltage (conductor - ground) 300 V	
Current load capacity (standard) to DIN VDE 0298-4	
Current load capacity min. wire 4 A	
Loop resistance 7,8 A	
Electrical resistance line constant wire 57 Ω/km @ 20 °C	
Electrical resistance coating wire (Power) 26 Ω/km @20 °C	
AC withstand voltage (wire - wire) 2 kV @ 60 s	
Power frequency withstand voltage (wire - jacket) 2 kV @ 60 s	
Min. operating temperature (static) -30 °C	
Max. operating temperature (fixed) 80 °C	
Operating temperature min. (dynamic) -5 °C	
Operating temperature max. (dynamic) 70 °C	
Flame resistance UL 1581 § 1090 IEC 60332-2-2 UL 1581 § 1100 FT2	
chemical resistance Good, application-related testing	
Gasoline resistance Good, application-related testing	
Oil resistance Good, application-related testing DIN EN 60811-404	
Bending radius (fixed) 5 x Outer diameter	
Bending radius (dynamic) 10 x Outer diameter	
Travel speed (C-track) 2 Mio. @ 25 °C	
Connection type 2	
Family construction form free cable end	
No. of poles 11	
No. of poles 11 Family construction form M12	
Family construction form M12 Gender female	
Family construction form M12	
Family construction form M12 Gender female	
Family construction form M12 Gender female Color contact carrier black	
Family construction form M12 Gender female Color contact carrier black Coding A	
Family construction form M12 Gender female Color contact carrier black Coding A No. of poles 4	
Family construction form M12 Gender female Color contact carrier black Coding A No. of poles 4 PIN 1 +	
Family construction form M12 Gender female Color contact carrier black Coding A No. of poles 4 PIN 1 + PIN 2 n.c.	