

EXACT12, 8XM12, 5-POLE, MOULDED CABLE

10.0m PUR/PVC 16x0,34+3X0.75

8-way, 5-pole PUR/PVC without LED, up to 125 V AC/DC 10.0 m

Further cable lengths on request.


Plastic housings with good resistance against chemicals and oils.

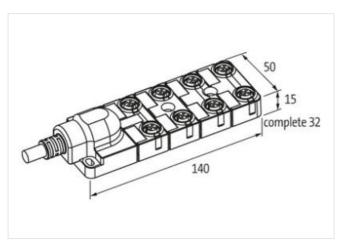
The resistance to aggressive media should be individually tested for your application. Further details on request.

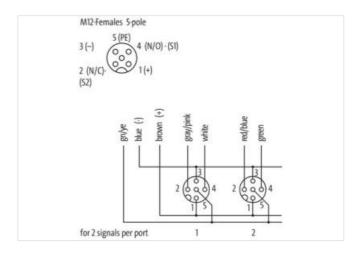
Link to Product

Illustration









Product may differ from Image









Commercial data	cial data	Commerc
-----------------	-----------	---------

Commorbial data	
ECLASS-6.0	27143423
ECLASS-6.1	27279219
ECLASS-7.0	27279219



stay connected

ECLASS-8.0	27279219
ECLASS-9.0	27440108
ECLASS-10.1	27440108
ECLASS-11.1	27440108
ECLASS-12.0	27440108
ETIM-5.0	EC002585
customs tariff number	85444290
GTIN	4048879053891
Packaging unit	1
Electrical data Supply	
	405.1/
Operating voltage AC	125 V
Operating voltage DC	125 V
Current operating per contact max.	4 A
Installation Connection	
Mounting set	M12 x 1
Device protection Electrical	
Degree of protection (EN IEC 60529)	IP65, IP67
Device protection Media	
Flame resistance	flame retardant
Mechanical data Material data	
Material housing	Plastic
Mechanical data Mounting data	
Mounting method	Schraubgewinde
Environmental characteristics Climatic	
Operating temperature min.	-20 °C
Operating temperature max.	70 °C
Additional condition temperature range	depending on cable quality
Installation Cable	
Cable identification	398
Cable Type	2
STOOW style jacket	Hybrid, Signal, Power
Jacket Color	gray
Type of Certificate	cURus
Amount stranding	1
Stranding	7 wires around Core filler twisted
Amount stranding (type 2)	1
Stranding (type 2)	12 wires around Stranding combination twisted
wire arrangement	white, gray-pink, brown-green, yellow, green-white, green, red-blue, (violet, brown-gray, black, gray-white, red, brown-yellow, pink, yellow-white, gray, blue, brown, green-yellow)
Cable weigth	165 g/m
Material jacket	PUR
Shore hardness jacket	87 ± 5 Shore A
Freedom from ingredients (jacket)	lead-free, cadmium-free, CFC-free, silicone-free
Outer-diameter (jacket)	10 mm
Tolerance outer diameter (sheath)	±5%
Material inner jacket	PVC
Color (inner jacket)	gray
Material wire insulation	PVC
Amount wires	16
Outer diameter insulation	1,3 mm
Outer diameter tolerance core insulation	±5%



Shore hardness wire insulation 43 ± 5 Shore D good machinability Material properties wire insulation lead-free, cadmium-free, CFC-free, silicone-free Ingredient freeness wire insulation Traversing distance (C-track) 5 m @ 25 °C Amount strands (wire) 19 Diameter of single wires 0,15 mm Conductor crosssection (wire) 0,34 mm² Material conductor wire Stranded copper wire, bare Conductor type (wire) Strand class 5 Travel speed (C-track) 3 Material wire insulation (Power) PVC Outer diameter wire insulation (Power) 1,8 mm Tolerance outer diameter wire insulation +5 % (Power) Shore hardness wire insulation (Power) 43±5 Shore D Material properties wire insulation (Power) good machinability Ingredient freeness wire insulation (Power) lead-free, cadmium-free, CFC-free, silicone-free Amount strands wire (Power) 42 Diameter of single wires (Power) 0,15 mm Wire conductor cross section (Power) 0,75 mm² Material conductor wire (Power) Stranded copper wire, bare Conductor type wire (Power) strand class 6 Max. rated voltage (conductor - conductor) 300 V Max. rated voltage (conductor - ground) 300 V Loop resistance 7.8 A Current load capacity (standard) to DIN VDE 0298-4 Current load capacity min. wire 4 A Electrical resistance line constant wire 57 Ω/km @ 20 °C Electrical resistance coating wire (Power) 26 Ω/km @20 °C AC withstand voltage (wire - wire) 2 kV @ 60 s Power frequency withstand voltage (wire 2 kV @ 60 s Min. operating temperature (static) -30 °C Max. operating temperature (fixed) 80 °C -5 °C Operating temperature min. (dynamic) Operating temperature max. (dynamic) Flame resistance IEC 60332-2-2 | UL 1581 § 1090 | UL 1581 § 1100 FT2 chemical resistance Good, application-related testing Gasoline resistance Good, application-related testing Oil resistance Good, application-related testing | DIN EN 60811-404 Bending radius (fixed) 5 x Outer diameter Bending radius (dynamic) 10 x Outer diameter Travel speed (C-track) 2 Mio. @ 25 °C Connection type 2 Family construction form free cable end No. of poles 19 Family construction form M12 Gender female Color contact carrier black Coding Α No. of poles 5

PIN 1 PIN 2

PIN 3

NC S 2

Product-PDF for Article 8000-88512-3981000



PIN 4	NO S 1
PIN 5	PE