


MICO 4.10 SPEED-START electronic circuit protection

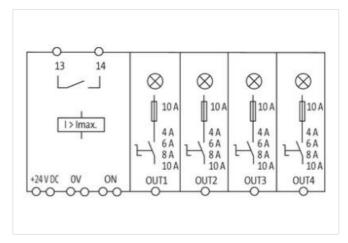
4 channels

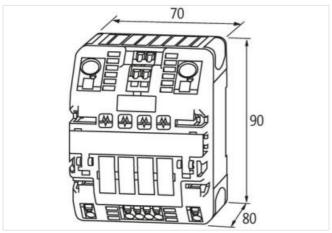
MICO 4.10 SPEED START 4 channels Current adjustment 4, 6, 8, 10 A optimized start-up behavior max. 30 mF (per channel)

Link to Product

Illustration







Product may differ from Image











Commercial data	
ECLASS-6.0	27371802
ECLASS-6.1	27371802
ECLASS-7.0	27371802
ECLASS-8.0	27371802
ECLASS-9.0	27371802



stay connected

ECLASS-10.1	27371802
ECLASS-11.1	27371802
ECLASS-12.0	27371802
ETIM-5.0	EC001440
customs tariff number	85363010
GTIN Backering weit	4048879283564
Packaging unit	1
Electrical data Input	
Input voltage DC	24 V
Input voltage DC min.	18 V
Input voltage DC max.	30 V
ON input voltage control inputs min.	10 V
ON input voltage control inputs max.	30 V
ON pulse length control inputs high min.	20 ms
Total current bridge set max.	40 A
Electrical data Output	
Switch-on capacity per channel max.	30 mF
Switching voltage AC max.	30 V
Switching voltage DC max.	30 V
Switching current max.	100 mA
Installation	
Connection cross-section inputs max.	16 mm²
Connection cross-section outputs max.	4 mm ²
Connection cross-section control inputs /	
control outputs max.	2,5 mm ²
Mechanical data Mounting data	
Mounting method	geschnappt
Suitable for mounting type	Mounting rail TH35, (EN 60715)
Height	90 mm
Width	70 mm
Width Depth	70 mm 80 mm
Depth	
Depth Environmental characteristics Climatic	80 mm
Depth Environmental characteristics Climatic Operating temperature min.	80 mm 0 °C
Depth Environmental characteristics Climatic Operating temperature min. Operating temperature max.	80 mm 0 °C 55 °C
Depth Environmental characteristics Climatic Operating temperature min. Operating temperature max. Storage temperature min. Storage temperature max.	80 mm 0 °C 55 °C -40 °C
Depth Environmental characteristics Climatic Operating temperature min. Operating temperature max. Storage temperature min. Storage temperature max. Connection type 11	80 mm 0 °C 55 °C -40 °C 80 °C
Depth Environmental characteristics Climatic Operating temperature min. Operating temperature max. Storage temperature min. Storage temperature max. Connection type 11 Family construction form	80 mm 0 °C 55 °C -40 °C 80 °C Bridging Contact
Depth Environmental characteristics Climatic Operating temperature min. Operating temperature max. Storage temperature min. Storage temperature max. Connection type 11 Family construction form Gender	80 mm 0 °C 55 °C -40 °C 80 °C Bridging Contact female
Depth Environmental characteristics Climatic Operating temperature min. Operating temperature max. Storage temperature min. Storage temperature max. Connection type 11 Family construction form Gender Color contact carrier	80 mm 0 °C 55 °C -40 °C 80 °C Bridging Contact female black
Depth Environmental characteristics Climatic Operating temperature min. Operating temperature max. Storage temperature min. Storage temperature max. Connection type 11 Family construction form Gender Color contact carrier No. of poles	80 mm 0 °C 55 °C -40 °C 80 °C Bridging Contact female black 1
Depth Environmental characteristics Climatic Operating temperature min. Operating temperature max. Storage temperature min. Storage temperature max. Connection type 11 Family construction form Gender Color contact carrier No. of poles PIN 1	80 mm 0 °C 55 °C -40 °C 80 °C Bridging Contact female black 1 24 V DC
Depth Environmental characteristics Climatic Operating temperature min. Operating temperature max. Storage temperature min. Storage temperature max. Connection type 11 Family construction form Gender Color contact carrier No. of poles	80 mm 0 °C 55 °C -40 °C 80 °C Bridging Contact female black 1
Depth Environmental characteristics Climatic Operating temperature min. Operating temperature max. Storage temperature min. Storage temperature max. Connection type 11 Family construction form Gender Color contact carrier No. of poles PIN 1 Family construction form	80 mm 0 °C 55 °C -40 °C 80 °C Bridging Contact female black 1 24 V DC Bridging Contact female
Depth Environmental characteristics Climatic Operating temperature min. Operating temperature max. Storage temperature min. Storage temperature max. Connection type 11 Family construction form Gender Color contact carrier No. of poles PIN 1 Family construction form Gender Color contact carrier Conder	80 mm 0 °C 55 °C -40 °C 80 °C Bridging Contact female black 1 24 V DC Bridging Contact
Depth Environmental characteristics Climatic Operating temperature min. Operating temperature max. Storage temperature min. Storage temperature max. Connection type 11 Family construction form Gender Color contact carrier No. of poles PIN 1 Family construction form Gender Gender	80 mm 0 °C 55 °C -40 °C 80 °C Bridging Contact female black 1 24 V DC Bridging Contact female black black
Depth Environmental characteristics Climatic Operating temperature min. Operating temperature max. Storage temperature min. Storage temperature max. Connection type 11 Family construction form Gender Color contact carrier No. of poles PIN 1 Family construction form Gender Color contact carrier No. of poles PIN 1 Family construction form Gender Color contact carrier No. of poles PIN 1	80 mm 0 °C 55 °C -40 °C 80 °C Bridging Contact female black 1 24 V DC Bridging Contact female black 1 black 1 0 V
Depth Environmental characteristics Climatic Operating temperature min. Operating temperature max. Storage temperature min. Storage temperature max. Connection type 11 Family construction form Gender Color contact carrier No. of poles PIN 1 Family construction form Gender Color contact carrier No. of poles PIN 1 Family construction form Family construction form Gender Color contact carrier No. of poles PIN 1 Family construction form	80 mm 0 °C 55 °C -40 °C 80 °C Bridging Contact female black 1 24 V DC Bridging Contact female black 1 0 V Bridging Contact
Depth Environmental characteristics Climatic Operating temperature min. Operating temperature max. Storage temperature min. Storage temperature max. Connection type 11 Family construction form Gender Color contact carrier No. of poles PIN 1 Family construction form Gender Color contact carrier No. of poles PIN 1 Family construction form Gender Color contact carrier No. of poles PIN 1 Family construction form Gender Color contact carrier No. of poles PIN 1 Family construction form	80 mm 0 °C 55 °C -40 °C 80 °C Bridging Contact female black 1 24 V DC Bridging Contact female black 1 0 V Bridging Contact female
Depth Environmental characteristics Climatic Operating temperature min. Operating temperature max. Storage temperature min. Storage temperature max. Connection type 11 Family construction form Gender Color contact carrier No. of poles PIN 1 Family construction form Gender Color contact carrier No. of poles PIN 1 Family construction form Gender Color contact carrier No. of poles PIN 1 Family construction form Gender Color contact carrier Color contact carrier	80 mm 0 °C 55 °C -40 °C 80 °C Bridging Contact female black 1 24 V DC Bridging Contact female black 1 0 V Bridging Contact female black
Depth Environmental characteristics Climatic Operating temperature min. Operating temperature max. Storage temperature min. Storage temperature max. Connection type 11 Family construction form Gender Color contact carrier No. of poles PIN 1 Family construction form Gender Color contact carrier No. of poles PIN 1 Family construction form Gender Color contact carrier No. of poles PIN 1 Family construction form Gender Color contact carrier No. of poles PIN 1 Family construction form	80 mm 0 °C 55 °C -40 °C 80 °C Bridging Contact female black 1 24 V DC Bridging Contact female black 1 0 V Bridging Contact female

The information in this Product-PDF has been compiled with the utmost care. Liability for the correctness completeness and topicality of the information is restricted to gross negligence. Version: 2024-05-16



stay connected

PIN 2	13
Family construction form	Bridging Contact
Gender	female
Color contact carrier	black
No. of poles	2
PIN 1	On
PIN 2	14
Connection	Spring clamp terminals FK
Family construction form	terminal
Gender	female
Color contact carrier	green
No. of poles	1
PIN 1	24 V DC
Connection	Spring clamp terminals FK
Family construction form	terminal
Gender	female
Color contact carrier	green
No. of poles	1
PIN 1	0 V
Connection	Spring clamp terminals FK
Family construction form	
Gender	terminal female
Color contact carrier	
	green
No. of poles PIN 1	2
	Out 1
PIN 2	Out 1
Connection	Spring clamp terminals FK
Family construction form	terminal
Gender	female
Color contact carrier	green
No. of poles	2
PIN 1 PIN 2	Out 2
	Out 2
Connection	Spring clamp terminals FK
Family construction form	terminal
Gender	female
Color contact carrier	green
No. of poles	2
PIN 1	Out 3
PIN 2	Out 3
Connection	Spring clamp terminals FK
Family construction form	terminal
Gender	female
Color contact carrier	green
No. of poles	2
PIN 1	Out 4
PIN 2	Out 4
Connection	Spring clamp terminals FK
Family construction form	terminal
Gender	female
Color contact carrier	green
No. of poles	4
PIN 1	On
PIN 2	On

Product-PDF for Article 9000-41034-0401005



PIN 3	13
PIN 4	14